FY 2023 State Spending by County



Photo: Licking County Courthouse, Copyright: Public Domain



Table of Contents

Introduction	i-iii
Overview	i
Summary of FY 2023 Spending	ii
Section 1: Summary of FY 2023 Spending	1-12
FY 2023 Total Spending by County	1
Map of FY 2023 Total Spending by County	4
FY 2023 Per Capita Spending by County	5
Map of FY 2023 Per Capita Spending by County	8
FY 2023 Total Spending by Functional Category	9
ection 2: County-by-County Lists of FY 2023 Spending	13-195
Adams County	13
Allen County	15
Ashland County	17
Ashtabula County	19
Athens County	21
Auglaize County	23
Belmont County	25
Brown County	27
Butler County	29
Carroll County	31
Champaign County	33
Clark County	35
Clermont County	37
Clinton County	39
Columbiana County	41
Coshocton County	43
Crawford County	45
Cuyahoga County	47
Darke County	50
Defiance County	52
Delaware County	54
Erie County	56

n 2: County-by-County Lists of FY 2023 Spending	13-19
Fairfield County	5
Fayette County	6
Franklin County	6
Fulton County	6
Gallia County	6
Geauga County	6
Greene County	-
Guernsey County	7
Hamilton County	7
Hancock County	7
Hardin County	8
Harrison County	8
Henry County	8
Highland County	8
Hocking County	8
Holmes County	9
Huron County	9
Jackson County	(
Jefferson County	(
Knox County	(
Lake County	10
Lawrence County	10
Licking County	10
Logan County	10
Lorain County	10
Lucas County	1:
Madison County	1:
Mahoning County	1:
Marion County	1:
Medina County	1:
Meigs County	12
Mercer County	12
Miami County	12
Monroe County	12
Montgomery County	12

1 2: County-by-County Lists of FY 2023 Spending	13-19
Morgan County	13
Morrow County	13
Muskingum County	13
Noble County	13
Ottawa County	14
Paulding County	14
Perry County	14
Pickaway County	14
Pike County	14
Portage County	1
Preble County	1
Putnam County	1
Richland County	1
Ross County	1
Sandusky County	1
Scioto County	1
Seneca County	1
Shelby County	1
Stark County	1
Summit County	1
Trumbull County	1
Tuscarawas County	1
Union County	1
Van Wert County	18
Vinton County	1
Warren County	1
Washington County	1
Wayne County	1
Williams County	1
Wood County	19
Wyandot County	1
· ·	

Introduction

Each year, the Ohio Legislative Service Commission (LSC) produces the *State Spending by County* report for the members and staff of the General Assembly. The report uses data from state agencies and the Ohio Administrative Knowledge System (OAKS) to provide a picture of how state funds are distributed among Ohio's 88 counties. The FY 2023 report shows the funds disbursed by 49 state agencies for programs and projects in each county between July 1, 2022, and June 30, 2023.

The report focuses on two types of expenditures made by state agencies: **subsidy** and **capital**. Agency operating expenditures, such as payroll and purchased personal services, are excluded from this report. The **subsidy** category consists primarily of (a) state payments to Medicaid providers and for other public assistance programs, (b) funding for schools and institutions of higher education, (c) moneys distributed to political subdivisions to offset or supplement the costs of certain public services, (d) loans and grants for economic development, and (e) distributions of some of the funding received through the federal government under various COVID-19 relief programs. The **capital** category contains disbursements for the acquisition, construction, or improvement of physical assets such as land, buildings, and infrastructure.

This report classifies state subsidy and capital disbursements into seven categories. These categories are primarily based on agency responsibilities including (1) Education, (2) General Government, (3) Health and Human Services, (4) Justice and Corrections, and (5) Transportation and Infrastructure. A sixth category for Revenue Distribution consists of state tax revenues and other receipts distributed to local governments according to statutory formulas.¹ "COVID-19 Relief" distributions make up the final category.²

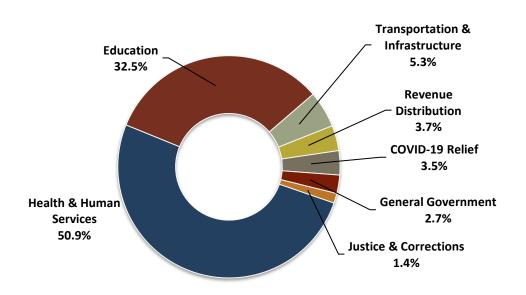
This report consists of two sections. Section 1 summarizes agencies' FY 2023 spending by county. It includes tables listing and ranking the total and per capita spending in each county, as well as a maps of total spending per county and per capita spending by county. Per capita spending amounts are based on population figures from 2022 U.S. Bureau of Economic Analysis estimates. Also included in Section 1 is a table showing statewide spending for each of the seven functional categories described above. Section 2 of the report contains 88 individual tables, sorted alphabetically by county, detailing agencies' FY 2023 spending in each county. Each table breaks the spending data into subsidy and capital disbursement components and presents the data by agency within each functional category. The report may be viewed on the "Budget Central" tab of LSC's website (www.lsc.ohio.gov) under "Budget Reference Documents."

¹ Note that distributions to local governments for road and bridge projects, which, prior to FY 2013, were included in the Revenue Distribution category (for distributions made from motor fuel tax revenue) or the Justice and Corrections category (for distributions made from vehicle registration revenue passed through the Department of Public Safety), are in this report reflected in the Transportation and Infrastructure category under "Highway Distributions to Local Governments."

² This functional category includes distributions from the Emergency Rental Assistance Fund (Fund 5CV2), the Coronavirus State Fiscal Recovery Fund (Fund 5CV3), and the Coronavirus Local Fiscal Recovery Fund (Fund 5CV4) that received funding under the federal Consolidated Appropriations Act or the American Rescue Plan Act.

Summary of FY 2023 Spending

In FY 2023, the state disbursed \$44.47 billion in subsidies and capital funds³ for programs and projects in Ohio's 88 counties. Of this amount, 96.9% (\$43.07 billion) fell into the subsidy category and 3.1% (\$1.40 billion) was in the form of expenditures for capital improvement projects. The chart below displays each functional category's share of state spending in FY 2023. Health & Human Services at 50.9% (\$22.63 billion) and Education at 32.5% (\$14.46 billion) together account for the vast majority (83.4%) of total state spending. Transportation and Infrastructure (including distributions for local roads and bridges) ranks third at 5.3% (\$2.37 billion). Revenue Distribution accounted for 3.7% (\$1.64 billion), followed by money distributed via various federal grants for COVID-19 relief at 3.5% (\$1.57 billion), General Government at 2.7% (\$1.19 billion) and Justice and Corrections at 1.4% (\$628.1 million).



State Spending by Functional Category, FY 2023 (Total Spending: \$44.47 billion)

In general, urban counties with large populations receive more state funds than rural counties with fewer residents. As Table 1 below shows, the five counties in which the largest shares of state spending occurred in FY 2023 were the ones that are home to Ohio's five largest cities. Franklin County, home to the state capital in Columbus, ranked first, followed by Cuyahoga County, home to Cleveland, Hamilton (Cincinnati), Montgomery (Dayton), and Summit (Akron). The five counties in which the least state spending occurred in FY 2023 were all rural counties

³ Subsidy and capital expenditures in this report are based on the classifications used by the Ohio Administrative Knowledge System (OAKS), which the state uses to process and capture information about its financial transactions. Subsidy expenditures are those classified under OAKS Account Category 550, while capital expenditures are those classified under OAKS Account Category 570. The report includes all Account Category 570 expenditures, which are completely funded with state moneys, and Account Category 550 expenditures from all budget fund groups except those from the Federal Fund Group. However, the subsidy figures used in this report include federal reimbursements for Medicaid and certain other public assistance programs that are deposited into the General Revenue Fund as well as some other federal dollars that are deposited into various state special revenue funds for certain activities.

with smaller populations. Noble County had the fewest total state expenditures, followed by Harrison, Monroe, Wyandot and Morgan.

Table 1. Counties with the Most and Least Total State Spending, FY 2023							
Most Total State Spending				Least Total S	State Spending		
Rank	County	State Spending	Rank County State Spending				
1	Franklin	\$6,012,170,980	84	Morgan	\$67,636,635		
2	Cuyahoga	\$5,109,771,839	85	Wyandot	\$63,795,739		
3	Hamilton	\$3,234,847,096	86	Monroe	\$62,897,635		
4	Montgomery	\$2,129,596,360	87	Harrison	\$56,156,659		
5	Summit	\$2,041,738,949	88	Noble	\$47,639,040		

While populous counties in major metropolitan areas receive more state funds in absolute dollar terms than smaller rural counties, this generally is not the case when measuring state spending on a per capita basis. For instance, none of the top five counties in terms of per capita state spending, shown in Table 2 below, are also among the top five in overall spending. These counties are smaller, more rural, and have lower per capita incomes, so state dollars spent there may reflect greater per capita spending on social programs from the Departments of Medicaid and Job and Family Services and on schools from the Department of Education, and in the case of Athens County, the presence of Ohio University, a major state institution of higher education. Conversely, four of the five counties receiving the least state spending per capita (Medina, Warren, Geauga, and Delaware) are suburban counties with higher per capita incomes; they tend to receive less state assistance for social programs and schools.

	Table 2. Counties with the Most and Least State Spending Per Capita, FY 2023						
Most State Spending Per Capita				Least State Spending Per Capita			
Rank	County	State Spending	Rank County State Spending				
1	Athens	\$8,417	84	Medina	\$2,157		
2	Scioto	\$6,917	85	Holmes	\$2,036		
3	Pike	\$6,730	86	Warren	\$2,035		
4	Gallia	\$6,476	87	Geauga	\$1,900		
5	Vinton	\$5,746	88	Delaware	\$1,608		

Section 1

Summary of FY 2023 Spending

- FY 2023 Total Spending by County
- Map of FY 2023 Total Spending by County
- FY 2023 Per Capita Spending by County
- Map of FY 2023 Per Capita Spending by County
- FY 2023 Total Spending by Functional Category

Total Spending by County

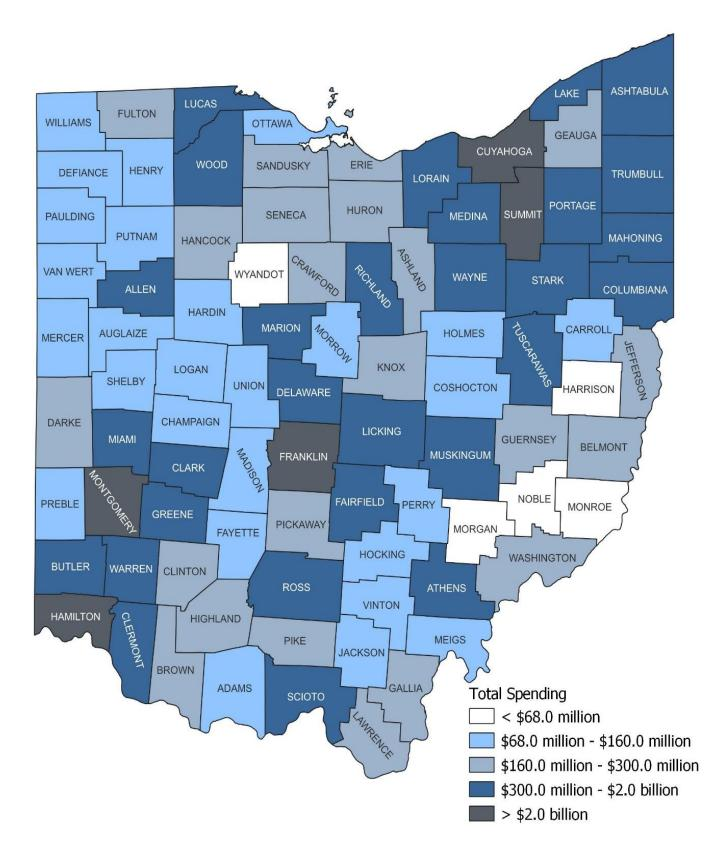
County	Subsidy	Capital	Total	Ranking
Adams	\$131,972,794	\$4,155,566	\$136,128,360	68
Allen	\$386,955,190	\$12,150,044	\$399,105,234	25
Ashland	\$153,058,714	\$20,883,715	\$173,942,429	51
Ashtabula	\$401,974,349	\$9,878,797	\$411,853,146	24
Athens	\$474,012,652	\$22,422,227	\$496,434,879	21
Auglaize	\$135,326,492	\$4,194,570	\$139,521,062	65
Belmont	\$251,854,816	\$8,887,387	\$260,742,204	37
Brown	\$183,911,067	\$4,707,976	\$188,619,043	46
Butler	\$1,241,956,559	\$21,899,731	\$1,263,856,289	8
Carroll	\$85,797,090	\$2,472,895	\$88,269,985	81
Champaign	\$138,958,269	\$2,035,266	\$140,993,535	64
Clark	\$545,179,129	\$13,439,316	\$558,618,445	16
Clermont	\$538,763,408	\$32,239,587	\$571,002,995	15
Clinton	\$149,268,097	\$13,954,245	\$163,222,342	56
Columbiana	\$370,836,696	\$14,446,495	\$385,283,191	28
Coshocton	\$153,650,239	\$4,315,352	\$157,965,591	58
Crawford	\$162,633,454	\$5,878,401	\$168,511,856	53
Cuyahoga	\$5,016,748,525	\$93,023,315	\$5,109,771,839	2
Darke	\$165,626,694	\$3,241,741	\$168,868,435	52
Defiance	\$126,785,384	\$2,365,674	\$129,151,059	70
Delaware	\$352,550,877	\$11,359,285	\$363,910,162	30
Erie	\$240,742,959	\$7,027,953	\$247,770,912	39
Fairfield	\$507,993,073	\$16,998,958	\$524,992,031	17
Fayette	\$124,922,520	\$2,230,961	\$127,153,481	72
Franklin	\$5,824,892,061	\$187,278,919	\$6,012,170,980	1
Fulton	\$162,442,111	\$4,875,407	\$167,317,517	54
Gallia	\$176,406,461	\$11,819,372	\$188,225,833	47
Geauga	\$176,025,148	\$5,390,721	\$181,415,869	50
Greene	\$490,096,122	\$33,293,931	\$523,390,053	18
Guernsey	\$153,418,454	\$9,938,613	\$163,357,067	55
Hamilton	\$3,168,113,485	\$66,733,611	\$3,234,847,096	3
Hancock	\$215,737,816	\$27,189,461	\$242,927,277	40
Hardin	\$95,551,824	\$7,331,635	\$102,883,459	75
Harrison	\$54,248,784	\$1,907,876	\$56,156,659	87
Henry	\$91,290,553	\$2,349,265	\$93,639,818	78

Total Spending by County				FY 2023
County	Subsidy	Capital	Total	Ranking
Highland	\$183,726,818	\$5,070,459	\$188,797,277	45
Hocking	\$100,680,915	\$38,740,112	\$139,421,027	66
Holmes	\$88,942,105	\$1,432,368	\$90,374,473	80
Huron	\$179,328,938	\$4,622,663	\$183,951,601	48
Jackson	\$154,051,723	\$3,584,710	\$157,636,433	60
Jefferson	\$262,934,767	\$6,863,605	\$269,798,372	36
Knox	\$204,060,884	\$3,138,692	\$207,199,576	44
Lake	\$584,337,136	\$11,128,658	\$595,465,794	14
Lawrence	\$289,872,083	\$3,568,132	\$293,440,214	35
Licking	\$646,548,622	\$22,884,151	\$669,432,773	13
Logan	\$155,850,648	\$3,996,984	\$159,847,632	57
Lorain	\$930,711,282	\$17,872,450	\$948,583,732	10
Lucas	\$1,944,396,346	\$28,584,694	\$1,972,981,040	6
Madison	\$117,644,658	\$10,730,632	\$128,375,291	71
Mahoning	\$989,511,941	\$22,299,593	\$1,011,811,533	9
Marion	\$303,190,747	\$10,725,088	\$313,915,835	33
Medina	\$382,293,859	\$13,518,717	\$395,812,576	26
Meigs	\$105,874,530	\$2,355,943	\$108,230,473	74
Mercer	\$125,022,854	\$10,270,761	\$135,293,615	69
Miami	\$308,729,496	\$4,605,741	\$313,335,237	34
Monroe	\$60,689,397	\$2,208,238	\$62,897,635	86
Montgomery	\$2,078,946,233	\$50,650,126	\$2,129,596,360	4
Morgan	\$59,577,175	\$8,059,460	\$67,636,635	84
Morrow	\$97,356,508	\$1,249,973	\$98,606,481	77
Muskingum	\$383,690,281	\$8,366,768	\$392,057,049	27
Noble	\$44,963,271	\$2,675,768	\$47,639,040	88
Ottawa	\$123,929,927	\$14,541,526	\$138,471,453	67
Paulding	\$66,595,264	\$2,734,246	\$69,329,510	83
Perry	\$150,769,576	\$6,750,398	\$157,519,975	61
Pickaway	\$188,780,563	\$61,053,790	\$249,834,353	38
Pike	\$173,972,674	\$7,764,909	\$181,737,582	49
Portage	\$645,455,826	\$30,043,294	\$675,499,120	12
Preble	\$136,028,382	\$6,278,485	\$142,306,867	63
Putnam	\$97,605,684	\$3,281,175	\$100,886,859	76
Richland	\$438,251,748	\$12,576,477	\$450,828,225	23
Ross	\$364,847,253	\$18,327,131	\$383,174,385	29
Sandusky	\$215,797,283	\$4,538,727	\$220,336,010	42

Ohio Legislative Service Commission

Total Spending by County				FY 2023
County	Subsidy	Capital	Total	Ranking
Scioto	\$460,790,731	\$38,521,226	\$499,311,957	20
Seneca	\$209,724,624	\$3,134,510	\$212,859,134	43
Shelby	\$145,447,726	\$2,568,243	\$148,015,970	62
Stark	\$1,307,406,191	\$20,672,228	\$1,328,078,419	7
Summit	\$1,997,604,425	\$44,134,525	\$2,041,738,949	5
Trumbull	\$699,289,596	\$17,792,660	\$717,082,256	11
Tuscarawas	\$301,644,948	\$12,321,561	\$313,966,509	32
Union	\$140,820,464	\$16,960,200	\$157,780,664	59
Van Wert	\$89,165,009	\$2,867,263	\$92,032,271	79
Vinton	\$56,407,063	\$15,798,445	\$72,205,509	82
Warren	\$498,399,525	\$10,098,855	\$508,498,380	19
Washington	\$210,491,292	\$11,954,863	\$222,446,155	41
Wayne	\$302,378,456	\$20,028,451	\$322,406,907	31
Williams	\$121,503,436	\$1,495,931	\$122,999,367	73
Wood	\$437,685,831	\$17,045,273	\$454,731,104	22
Wyandot	\$60,994,713	\$2,801,026	\$63,795,739	85
Total Spending by County	\$43,074,423,303	\$1,397,608,166	\$44,472,031,469	

Total Spending by County FY 2023



Per Capita Spending by County

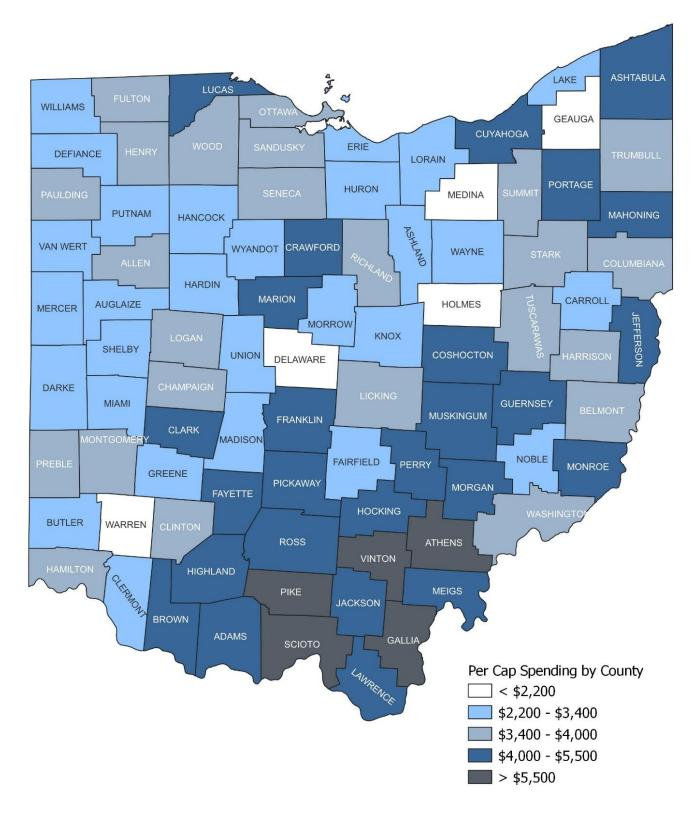
County	Subsidy	Capital	Total	Ranking
Adams	\$4,813	\$152	\$4,965	9
Allen	\$3,827	\$120	\$3,947	35
Ashland	\$2,933	\$400	\$3,333	59
Ashtabula	\$4,143	\$102	\$4,245	25
Athens	\$8,037	\$380	\$8,417	1
Auglaize	\$2,945	\$91	\$3,036	73
Belmont	\$3,845	\$136	\$3,981	33
Brown	\$4,210	\$108	\$4,318	23
Butler	\$3,197	\$56	\$3,253	65
Carroll	\$3,218	\$93	\$3,311	62
Champaign	\$3,590	\$53	\$3,643	46
Clark	\$4,043	\$100	\$4,143	29
Clermont	\$2,556	\$153	\$2,709	81
Clinton	\$3,557	\$333	\$3,890	39
Columbiana	\$3,690	\$144	\$3,834	40
Coshocton	\$4,201	\$118	\$4,319	22
Crawford	\$3,917	\$142	\$4,059	31
Cuyahoga	\$4,059	\$75	\$4,134	30
Darke	\$3,214	\$63	\$3,277	64
Defiance	\$3,320	\$62	\$3,382	56
Delaware	\$1,558	\$50	\$1,608	88
Erie	\$3,231	\$94	\$3,325	60
Fairfield	\$3,118	\$104	\$3,222	67
Fayette	\$4,332	\$77	\$4,409	20
Franklin	\$4,407	\$142	\$4,549	17
Fulton	\$3,852	\$116	\$3,968	34
Gallia	\$6,069	\$407	\$6,476	4
Geauga	\$1,844	\$56	\$1,900	87
Greene	\$2,909	\$198	\$3,107	71
Guernsey	\$4,027	\$261	\$4,288	24
Hamilton	\$3,840	\$81	\$3,921	36
Hancock	\$2,882	\$363	\$3,245	66
Hardin	\$3,141	\$241	\$3,382	56
Harrison	\$3,773	\$133	\$3,906	37
Henry	\$3,318	\$85	\$3 <i>,</i> 403	55

Per Capita Spending by County

Per Capita Spending by C	county			FY 2023
County	Subsidy	Capital	Total	Ranking
Highland	\$4,234	\$117	\$4,351	21
Hocking	\$3,614	\$1,391	\$5,005	7
Holmes	\$2,004	\$32	\$2,036	85
Huron	\$3,080	\$79	\$3,159	70
Jackson	\$4,728	\$110	\$4,838	13
Jefferson	\$4,087	\$107	\$4,194	26
Кпох	\$3,230	\$50	\$3,280	63
Lake	\$2 <i>,</i> 520	\$48	\$2,568	82
Lawrence	\$5,117	\$63	\$5,180	6
Licking	\$3 <i>,</i> 565	\$126	\$3,691	45
Logan	\$3 <i>,</i> 385	\$87	\$3,472	51
Lorain	\$2,943	\$57	\$3,000	74
Lucas	\$4,557	\$67	\$4,624	15
Madison	\$2,702	\$246	\$2,948	76
Mahoning	\$4 <i>,</i> 385	\$99	\$4,484	18
Marion	\$4,690	\$166	\$4,856	12
Medina	\$2,083	\$74	\$2,157	84
Meigs	\$4,819	\$107	\$4,926	11
Mercer	\$2,952	\$243	\$3,195	69
Miami	\$2,800	\$42	\$2,842	78
Monroe	\$4,586	\$167	\$4,753	14
Montgomery	\$3 <i>,</i> 894	\$95	\$3,989	32
Morgan	\$4,359	\$590	\$4,949	10
Morrow	\$2,755	\$35	\$2,790	79
Muskingum	\$4 <i>,</i> 456	\$97	\$4,553	16
Noble	\$3,137	\$187	\$3,324	61
Ottawa	\$3,100	\$364	\$3,464	52
Paulding	\$3 <i>,</i> 550	\$146	\$3,696	44
Perry	\$4,249	\$190	\$4,439	19
Pickaway	\$3,145	\$1,017	\$4,162	28
Pike	\$6,442	\$288	\$6,730	3
Portage	\$3,991	\$186	\$4,177	27
Preble	\$3,351	\$155	\$3,506	50
Putnam	\$2,843	\$96	\$2,939	77
Richland	\$3,497	\$100	\$3,597	47
Ross	\$4,763	\$239	\$5,002	ξ
Sandusky	\$3,678	\$77	\$3,755	43

Per Capita Spending by County				
County	Subsidy	Capital	Total	Ranking
Scioto	\$6,383	\$534	\$6,917	2
Seneca	\$3,839	\$57	\$3,896	38
Shelby	\$3,051	\$54	\$3,105	72
Stark	\$3,508	\$55	\$3,563	49
Summit	\$3,728	\$82	\$3,810	41
Trumbull	\$3,485	\$89	\$3,574	48
Tuscarawas	\$3,281	\$134	\$3,415	54
Union	\$2,105	\$254	\$2,359	83
Van Wert	\$3,099	\$100	\$3,199	68
Vinton	\$4,489	\$1,257	\$5,746	5
Warren	\$1,995	\$40	\$2,035	86
Washington	\$3,574	\$203	\$3,777	42
Wayne	\$2,594	\$172	\$2,766	80
Williams	\$3,315	\$41	\$3,356	58
Wood	\$3,326	\$130	\$3,456	53
Wyandot	\$2,828	\$130	\$2,958	75

Per Capita Spending by County FY 2023



Total Spending by Func	FY 2023		
Category	Subsidy	Capital	Total
OVID-19 Relief			
Agriculture	\$435,865	\$0	\$435,865
Development	\$457,669,765	\$0	\$457,669,765
Expositions Commission	\$2,358,716	\$0	\$2,358,716
Jobs and Family Services	\$49,020,904	\$0	\$49,020,904
Mental Health and Addiction Services	\$7,048,043	\$0	\$7,048,043
Natural Resources	\$0	\$3,530,224	\$3,530,224
Office of Budget and Management	\$851,299,738	\$0	\$851,299,738
Ohio Facilities Construction Commission	\$0	\$197,038,285	\$197,038,285
	//		
otal COVID-19 Relief	\$1,367,833,031	\$200,568,509	\$1,568,401,540
ducation			
ducation Arts Council	\$1,367,833,031 \$18,206,861	\$200,568,509 \$0	\$1,568,401,540 \$18,206,861
ducation			
ducation Arts Council Broadcast Educational Media	\$18,206,861	\$0	\$18,206,861
ducation Arts Council Broadcast Educational Media Commission	\$18,206,861 \$6,301,650	\$0 \$1,675,183	\$18,206,861 \$7,976,833
ducation Arts Council Broadcast Educational Media Commission Education	\$18,206,861 \$6,301,650 \$11,535,195,791	\$0 \$1,675,183 \$0	\$18,206,861 \$7,976,833 \$11,535,195,791
ducation Arts Council Broadcast Educational Media Commission Education Higher Education	\$18,206,861 \$6,301,650 \$11,535,195,791 \$2,449,698,067	\$0 \$1,675,183 \$0 \$202,274,156	\$18,206,861 \$7,976,833 \$11,535,195,791 \$2,651,972,224
ducation Arts Council Broadcast Educational Media Commission Education Higher Education Library Board Ohio Facilities Construction	\$18,206,861 \$6,301,650 \$11,535,195,791 \$2,449,698,067 \$1,934,194	\$0 \$1,675,183 \$0 \$202,274,156 \$0	\$18,206,861 \$7,976,833 \$11,535,195,791 \$2,651,972,224 \$1,934,194
ducationArts CouncilBroadcast Educational Media CommissionEducationEducationHigher EducationLibrary BoardOhio Facilities Construction Commission	\$18,206,861 \$6,301,650 \$11,535,195,791 \$2,449,698,067 \$1,934,194 \$0	\$0 \$1,675,183 \$0 \$202,274,156 \$0 \$225,784,229	\$18,206,861 \$7,976,833 \$11,535,195,791 \$2,651,972,224 \$1,934,194 \$225,784,229
ducationArts CouncilBroadcast Educational Media CommissionEducationEducationHigher EducationLibrary BoardOhio Facilities Construction CommissionOhio History Connection	\$18,206,861 \$6,301,650 \$11,535,195,791 \$2,449,698,067 \$1,934,194 \$0 \$0 \$15,471,761	\$0 \$1,675,183 \$0 \$202,274,156 \$0 \$225,784,229 \$0	\$18,206,861 \$7,976,833 \$11,535,195,791 \$2,651,972,224 \$1,934,194 \$225,784,229 \$15,471,761

Total Spending by Functional Category			FY 2023
Category	Subsidy	Capital	Total
General Government			
Accountancy Board	\$487,511	\$0	\$487,511
Adjutant General	\$2,171,215	\$0	\$2,171,215
Administrative Services	\$0	\$26,543,821	\$26,543,821
Agriculture	\$66,210,510	\$12,325,446	\$78,535,956
Air Quality Development Authority	\$140,317	\$0	\$140,317
Architects Board	\$5,100	\$0	\$5,100
Bureau of Workers' Compensation	\$22,065,544	\$0	\$22,065,544
Capitol Square Review & Advisory Board	\$0	\$934,756	\$934,756
Commerce	\$25,970,409	\$1,567,699	\$27,538,108
Commission on Hispanic & Latino Affairs	\$574,621	\$0	\$574,621
Development	\$553,961,922	\$8,847,731	\$562,809,653
Environmental Protection	\$36,458,456	\$0	\$36,458,456
Expositions Commission	\$362,650	\$3,670,500	\$4,033,150
Lake Erie Commission	\$252,271	\$0	\$252,271
Natural Resources	\$82,611,227	\$315,114,905	\$397,726,132
Office of Budget and Management	\$13,950,000	\$0	\$13,950,000
Public Utilities Commission	\$2,098,444	\$0	\$2,098,444
Secretary of State	\$13,845,425	\$0	\$13,845,425
Total General Government	\$821,165,622	\$369,004,858	\$1,190,170,480

Total	Spen	ding	hv	Functional	Category
TUtal	Spen	unig	Dy	Functional	Category

Total Spending by Functional Category			FY 2023
Category	Subsidy	Capital	Total
Health & Human Services			
Aging	\$100,008,592	\$108,056	\$100,116,648
Commission on Minority Health	\$4,051,795	\$0	\$4,051,795
Developmental Disabilities	\$605,947,512	\$15,447,813	\$621,395,325
Embalmers and Funeral Directors Board	\$439,751	\$0	\$439,751
Health	\$113,215,474	\$0	\$113,215,474
Jobs and Family Services	\$842,116,980	\$0	\$842,116,980
Medicaid	\$20,700,190,197	\$0	\$20,700,190,197
Mental Health and Addiction Services	\$165,463,920	\$48,002,081	\$213,466,002
Nursing Board	\$1,513,000	\$0	\$1,513,000
Opportunities for Ohioans with Disabilities	\$27,970,422	\$0	\$27,970,422
Veterans' Services	\$1,143,147	\$1,821,922	\$2,965,068
Total Health & Human Services	\$22,562,060,790	\$65,379,872	\$22,627,440,662

Justice & Corrections

otal Justice & Corrections	\$513,310,503	\$114,795,341	\$628,105,844
Youth Services	\$87,474,442	\$2,692,636	\$90,167,078
Rehabilitation & Correction	\$167,175,416	\$99,436,862	\$266,612,278
Public Safety	\$38,551,595	\$6,490,927	\$45,042,522
Public Defender	\$180,142,988	\$0	\$180,142,988
Judiciary/Supreme Court	\$5,218,746	\$355,470	\$5,574,216
Attorney General	\$34,722,039	\$2,685,959	\$37,407,998
Adjutant General	\$25,277	\$3,133,487	\$3,158,764

Revenue Distribution

Revenue Distribution	\$1,635,386,561	\$0	\$1,635,386,561
Total Revenue Distribution	\$1,635,386,561	\$0	\$1,635,386,561

Total Spending by Functional Category			FY 2023
Category	Subsidy	Capital	Total
Transportation & Infrastructure			
Highway Distributions to Local Governments	\$1,253,338,464	\$0	\$1,253,338,464
Public Safety	\$576,849	\$0	\$576,849
Public Works	\$43,615,472	\$217,624,366	\$261,239,838
Transportation	\$850,327,637	\$0	\$850,327,637
Total Transportation & Infrastructure	\$2,147,858,422	\$217,624,366	\$2,365,482,788
Total Spending by Category	\$43,074,423,303	\$1,397,608,168	\$44,472,031,469

Section 2

County-by-County Lists of FY 2023 Spending

|--|

Adams County

	County Seat	West Union		27,420	2022 Population
	Square Miles	588		\$43,431	2022 Per Capita Income
C	ategory		Subsidy	Capital	Total
COVID-19 Relief					
Development			\$1,962,796		\$0 \$1,962,796
Jobs and Family	/ Services		\$8,419		\$0 \$8,419
Office of Budge	t and Managen	nent	\$2,240,131		\$0 \$2,240,131
Ohio Facilities C Commission	Construction		\$0	\$1,321,7	\$1,321,718
Total COVID-19 Re	elief		\$4,211,346	\$1,321,7	\$5,533,064
Education					
Arts Council			\$5,000		\$0 \$5,000
Education			\$42,809,081		\$0 \$42,809,081
Higher Education	on		\$0 \$32,849		\$49 \$32,849
Ohio History Co	onnection		\$195,410		\$0 \$195,410
Total Education		\$43,009,491 \$32,849 \$43,		\$43,042,340	
General Governm	ent				
Agriculture			\$147,364	\$250,0	900 \$397,364
Architects Boar	d		\$100		\$0 \$100
Bureau of Worl	kers' Compensa	tion	\$67,000		\$0 \$67,000
Commerce			\$116,875		\$0 \$116,875
Development			\$852,570	\$247,0	\$1,099,584
Environmental	Protection		\$11,054		\$0 \$11,054
Natural Resour	ces		\$1,126,039 \$1,741,823		\$2,867,862
Secretary of Sta	ate		\$686		\$0 \$686
Total General Gov	vernment		\$2,321,688	\$2,238,8	\$4,560,525

Adams County			FY 202
Category	Subsidy	Capital	Total
Health & Human Services			
Aging	\$688,221	\$0	\$688,22
Developmental Disabilities	\$258,949	\$37,162	\$296,11
Embalmers and Funeral Directors Board	\$7,000	\$0	\$7,00
Health	\$11,309	\$0	\$11,30
Jobs and Family Services	\$3,325,253	\$0	\$3,325,25
Medicaid	\$62,952,389	\$0	\$62,952,38
Mental Health and Addiction Services	\$4,531	\$0	\$4,53
Opportunities for Ohioans with Disabilities	\$7,987	\$0	\$7,98
Fotal Health & Human Services	\$67,255,639	\$37,162	\$67,292,80
lustice & Corrections	I.	1	
	¢170.007	ćo	ć170.00
Attorney General	\$178,387	\$0	\$178,38
Public Defender	\$121,156	\$0	\$121,15
Public Safety	\$175,772	\$0	\$175,77
Rehabilitation & Correction	\$318,391	\$0	\$318,39
Youth Services	\$209,488	\$0	\$209,48
Total Justice & Corrections	\$1,003,194	\$0	\$1,003,19
Revenue Distribution			
Revenue Distribution	\$2,731,398	\$0	\$2,731,39
Fotal Revenue Distribution	\$2,731,398	\$0	\$2,731,39
	I	I	
Fransportation & Infrastructure	1	i i	
Highway Distributions to Local Governments	\$7,786,807	\$0	\$7,786,80
Public Safety	\$1,177	\$0	\$1,17
Public Works	\$0	\$525,000	\$525,00
Transportation	\$3,652,053	\$0	\$3,652,05
Fotal Transportation & Infrastructure	\$11,440,037	\$525,000	\$11,965,03
Total Adams County Spending	\$131,972,793	\$4,155,566	\$136,128,36

	Allen County			
	County Seat	Lima		
	Square Miles	410		
С	ategory			
COVID-19 Relief	COVID-19 Relief			
Development				

	County Seat Lima		101,115 2	022 Population
	Square Miles 410		\$50,195 2	022 Per Capita Income
C	Category	Subsidy	Capital	Total
COVID-19 Relief				
Development		\$5,805,378	Ş	0 \$5,805,378
Jobs and Family	y Services	\$73,406	\$(0 \$73,406
Mental Health	and Addiction Services	\$162,061	\$(0 \$162,061
Office of Budge	et and Management	\$10,743,081	\$(0 \$10,743,081
Ohio Facilities (Commission	Construction	\$0	\$2,787,35	6 \$2,787,356
Total COVID-19 R	elief	\$16,783,926	\$2,787,35	6 \$19,571,282
Education				
Arts Council		\$57,412	\$1	0 \$57,412
Education		\$119,180,747	\$(\$119,180,747
Higher Education	on	\$13,254,966	\$1,812,00	\$\$15,066,971
Ohio Facilities (Commission	Construction	\$0	\$811,49	9 \$811,499
Total Education		\$132,493,125	\$2,623,504	4 \$135,116,629
General Governm	ent			
Adjutant Gener	al	\$388	\$(0 \$388
Agriculture		\$2,479,150	\$787,86	\$3,267,010
Bureau of Worl	kers' Compensation	\$320,993	\$1	0 \$320,993
Commerce		\$372,399	\$(0 \$372,399
Development		\$2,050,550	\$1	0 \$2,050,550
Environmental	Protection	\$422,649	\$(0 \$422,649
Natural Resour	ces	\$4,353,110	\$1,218,75	6 \$5,571,866
Secretary of Sta	ate	\$98,495	\$(\$98,495
Total General Gov	vernment	\$10,097,734	\$2,006,61	6 \$12,104,350

Allen County			FY 202
Category	Subsidy	Capital	Total
Health & Human Services			
Aging	\$901,413	\$0	\$901,413
Developmental Disabilities	\$2,100,685	\$222,980	\$2,323,66
Health	\$691,706	\$0	\$691,70
Jobs and Family Services	\$6,265,423	\$0	\$6,265,42
Medicaid	\$172,989,482	\$0	\$172,989,48
Mental Health and Addiction Services	\$3,813,766	\$686,689	\$4,500,45
Opportunities for Ohioans with Disabilities	\$115,353	\$0	\$115,35
Veterans' Services	\$1,835	\$0	\$1,83
Total Health & Human Services	\$186,879,663	\$909,669	\$187,789,33
Justice & Corrections	I	I	
	¢1 207	\$0	¢1 20
Adjutant General	\$1,387		\$1,38
Attorney General	\$677,343	\$0	\$677,34
Judiciary/Supreme Court	\$330	\$0	\$33
Public Defender	\$1,258,908	\$0	\$1,258,90
Public Safety	\$209,662	\$0	\$209,66
Rehabilitation & Correction	\$5,473,550	\$845,016	\$6,318,56
Youth Services	\$1,273,221	\$0	\$1,273,22
Total Justice & Corrections	\$8,894,401	\$845,016	\$9,739,41
Revenue Distribution			
Revenue Distribution	\$11,552,529	\$0	\$11,552,52
Total Revenue Distribution	\$11,552,529	\$0	\$11,552,52
Turana antatian Quafua aturatuna		- 1	
Transportation & Infrastructure			
Highway Distributions to Local Governments	\$11,391,552	\$0	\$11,391,55
Public Safety	\$5,863	\$0	\$5 <i>,</i> 86
Public Works	\$0	\$2,977,883	\$2,977,88
Transportation	\$8,856,398	\$0	\$8,856,39
Total Transportation & Infrastructure	\$20,253,813	\$2,977,883	\$23,231,69
Total Allen County Spending	\$386,955,191	\$12,150,044	\$399,105,23

Ashland County

	County Seat Ashland		52,181	2022 Population
	Square Miles 403		\$47,118	2022 Per Capita Income
C	ategory	Subsidy	Capital	Total
COVID-19 Relief				
Development		\$2,029,381	ç	50 \$2,029,381
Jobs and Family	Services	\$3,959	ç	\$3,959
Mental Health a	and Addiction Services	\$39,200	ç	\$39,200
Natural Resource	ces	\$0	\$137,86	\$137,866
Office of Budge	t and Management	\$3,837,633	ç	\$3,837,633
Ohio Facilities C Commission	Construction	\$0	\$1,493,88	\$1,493,881
Total COVID-19 Re	lief	\$5,910,173	\$1,631,74	\$7,541,920
Education		1	1	I
Arts Council		\$55,122	¢	50 \$55,122
Education				50 \$49,006,205
Higher Educatio				50 \$1,742,988
-	Ohio Facilities Construction		Ť	,
Commission		\$0 \$819,705		\$819,705
Total Education		\$50,804,315 \$819,705 \$51,6		\$51,624,020
General Governme	ent			
Adjutant Gener	al	\$1,315	¢	50 \$1,315
Administrative	Services	\$0	\$10,50	\$10,500
Agriculture		\$253,777	ç	\$0 \$253,777
Bureau of Work	ers' Compensation	\$87,625	ę	\$87,625
Commerce	Commerce		ę	\$80,728
Development	Development		\$148,83	\$1,277,930
Environmental	Environmental Protection		ę	\$94,113
Natural Resource	Natural Resources		\$17,346,67	\$18,120,359
Public Utilities (Public Utilities Commission		ç	\$45,000
Secretary of Sta	Secretary of State		ļ ģ	\$33,983
Total General Gov	ernment	\$2,499,330	\$17,506,00	\$20,005,330

Ashland County			FY 202
Category	Subsidy	Capital	Total
Health & Human Services			
Aging	\$611,602	\$0	\$611,602
Developmental Disabilities	\$873,645	\$0	\$873,64
Health	\$68,736	\$0	\$68,73
Jobs and Family Services	\$2,842,389	\$0	\$2,842,38
Medicaid	\$65,983,560	\$0	\$65,983,56
Mental Health and Addiction Services	\$1,647,135	\$0	\$1,647,13
Nursing Board	\$200,000	\$0	\$200,00
Opportunities for Ohioans with Disabilities	\$32,977	\$0	\$32,97
Veterans' Services	\$2,927	\$0	\$2,92
Fotal Health & Human Services	\$72,262,971	\$0	\$72,262,97
Justice & Corrections	I.	1	
	\$359,298	\$0	\$359,29
Attorney General	\$66,844	\$0	
Judiciary/Supreme Court Public Defender	. ,		\$66,84
	\$329,299	\$0	\$329,29
Public Safety	\$63,752	\$0	\$63,75
Rehabilitation & Correction	\$324,496	\$0	\$324,49
Youth Services	\$107,772	\$0	\$107,77
Fotal Justice & Corrections	\$1,251,461	\$0	\$1,251,46
Revenue Distribution			
Revenue Distribution	\$5,796,019	\$0	\$5,796,01
Total Revenue Distribution	\$5,796,019	\$0	\$5,796,01
Transportation & Infrastructure			
Highway Distributions to Local Governments	\$9,592,503	\$0	\$9,592,50
Public Safety	\$1,586	\$0	\$1,58
Public Works	\$371,786	\$926,262	\$1,298,04
Transportation	\$4,568,571	\$920,202	\$4,568,57
Total Transportation & Infrastructure	\$14,534,446	\$926,262	\$15,460,70
	Ŷ <u>ᠴ</u> ᠴ, ᢗᢗ ᠇, ᠇᠇ ᠐	<i>4520,202</i>	₹ ±3,400,700
Total Ashland County Spending	\$153,058,715	\$20,883,714	\$173,942,42

Ashtabula County

	County Seat Jefferson		97,014	2022 Population
	Square Miles 709		\$46,316	2022 Per Capita Income
C	Category	Subsidy	Capital	Total
COVID-19 Relief				
Development		\$4,168,485	ç	\$0 \$4,168,485
Natural Resour	ces	\$0	\$1,23	16 \$1,216
Office of Budge	et and Management	\$11,476,598	c ,	\$0 \$11,476,598
Ohio Facilities (Commission	Construction	\$0	\$1,889,85	\$1,889,852
Total COVID-19 R	elief	\$15,645,083	\$1,891,00	68 \$17,536,151
Education				
Arts Council		\$33,280	(\$0 \$33,280
Education		\$105,000,917	c .	\$0 \$105,000,917
Higher Education	Higher Education		c .	\$0 \$416,981
Ohio Facilities C Commission	Construction	\$0	\$27,85	50 \$27,850
Total Education	Total Education		\$27,85	50 \$105,479,028
General Governm	ent			
Adjutant Gener	ral	\$1,582	,	\$0 \$1,582
Administrative	Services	\$0	\$16,20	62 \$16,262
Agriculture		\$155,544	c .	\$0 \$155,544
Bureau of Wor	kers' Compensation	\$180,253	c.	\$0 \$180,253
Commerce		\$224,354	c T	\$0 \$224,354
Development	Development		\$49,20	\$914,158
Environmental	Protection	\$2,536,642	c T	\$0 \$2,536,642
Natural Resour	Natural Resources		\$7,735,52	\$8,947,403
Office of Budge	Office of Budget and Management		c .	\$0 \$13,950,000
Secretary of Sta	ate	\$30,321		\$0 \$30,321
Total General Gov	vernment	\$19,155,539	\$7,800,98	\$26,956,519

Ashtabula County Category	Subsidy	Capital	Total
Health & Human Services	Subsidy	Capital	Total
Aging	\$830,031	\$0	\$830,031
Developmental Disabilities	\$5,660,173	\$0	\$5,660,173
Embalmers and Funeral Directors Board	\$14,965	\$0	\$14,965
Health	\$640,872	\$0	\$640,872
Jobs and Family Services	\$9,179,104	\$0	\$9,179,10
Medicaid	\$206,522,262	\$0	\$206,522,262
Mental Health and Addiction Services	\$1,532,432	\$0	\$1,532,432
Opportunities for Ohioans with Disabilities	\$27,277	\$0	\$27,27
Veterans' Services	\$4,997	\$0	\$4,997
Total Health & Human Services	\$224,412,113	\$0	\$224,412,113
Justice & Corrections	1	I.	
Adjutant General	\$844	\$0	\$84
Attorney General	\$189,566	\$0	\$189,56
Judiciary/Supreme Court	\$186,322	\$0	\$189,30
Public Defender	\$1,137,107	\$0	\$1,137,10
Public Safety	\$151,452	\$0	\$151,45
Rehabilitation & Correction	\$746,972	\$0	\$746,97
Youth Services	\$1,438,092	\$0	\$1,438,09
Total Justice & Corrections	\$3,850,355	\$0 \$0	\$3,850,35
	<i>43,030,333</i>	40	<i>43,030,33</i>
Revenue Distribution			
Revenue Distribution	\$12,510,876	\$0	\$12,510,870
Total Revenue Distribution	\$12,510,876	\$0	\$12,510,870
Transportation & Infrastructure			
Highway Distributions to Local Governments	\$13,079,061	\$0	\$13,079,06
Public Safety	\$4,349	\$0	\$4,34
Public Works	\$0	\$158,900	\$158,90
Transportation	\$7,865,796	\$0	\$7,865,79
Total Transportation & Infrastructure	\$20,949,206	\$158,900	\$21,108,10
Total Ashtabula County Spending	\$401,974,350	\$9,878,798	\$411,853,1

Athens County

			· · ·	
	County Seat Athens		58,979 20	022 Population
	Square Miles 484		\$41,866 20	022 Per Capita Income
C	Category	Subsidy	Capital	Total
COVID-19 Relief				
Development		\$9,748,259	\$0	\$9,748,259
Mental Health	and Addiction Services	\$625,593	\$0	\$625,593
Office of Budge	et and Management	\$5,246,884	\$0	\$5,246,884
Ohio Facilities (Commission	Construction	\$0	\$350,000	\$350,000
Total COVID-19 Re	elief	\$15,620,736	\$350,000	\$15,970,736
Education				
Arts Council		\$263,010	\$0	\$263,010
Broadcast Educ Commission	ational Media	\$660,066	\$402,396	\$1,062,462
Education	Education		\$0	\$59,787,254
Higher Education	Higher Education		\$18,297,875	\$223,007,675
Ohio Facilities (Commission	Construction	\$0	\$30,000	\$30,000
Total Education		\$265,420,130	\$18,730,271	\$284,150,401
General Governm	ent			
Agriculture		\$252,284	\$0	\$252,284
Bureau of Worl	kers' Compensation	\$230,185	\$0	\$230,185
Commerce	Commerce		\$0	\$177,709
Development	Development		\$200,339	\$33,211,077
Environmental	Environmental Protection		\$0	\$195,640
Natural Resour	Natural Resources		\$1,339,333	\$1,730,077
Secretary of Sta	Secretary of State		\$0	\$171,490
Total General Gov	vernment	\$34,428,791	\$1,539,672	\$35,968,462

Athens County			FY 2023
Category	Subsidy	Capital	Total
Health & Human Services			
Aging	\$818,470	\$0	\$818,470
Commission on Minority Health	\$182,382	\$0	\$182,382
Developmental Disabilities	\$1,939,164	\$0	\$1,939,164
Embalmers and Funeral Directors Board	\$1,000	\$0	\$1,000
Health	\$1,675,317	\$0	\$1,675,317
Jobs and Family Services	\$6,690,004	\$0	\$6,690,004
Medicaid	\$109,962,656	\$0	\$109,962,656
Mental Health and Addiction Services	\$3,533,104	\$700,750	\$4,233,854
Opportunities for Ohioans with Disabilities	\$141,632	\$0	\$141,632
Veterans' Services	\$1,250	\$0	\$1,250
Total Health & Human Services	\$124,944,979	\$700,750	\$125,645,729
Justice & Corrections		·	
1	¢FF1 012	έΩ	ĆEE1 012
Attorney General	\$551,012	\$0	\$551,012
Judiciary/Supreme Court	\$330	\$0	\$330
Public Defender	\$1,203,969	\$0	\$1,203,969
Public Safety	\$1,235,996	\$0	\$1,235,990
Rehabilitation & Correction	\$580,383	\$3,835	\$584,218
Youth Services	\$2,247,812	\$0	\$2,247,812
Total Justice & Corrections	\$5,819,502	\$3,835	\$5,823,337
Revenue Distribution			
Revenue Distribution	\$6,710,731	\$0	\$6,710,732
Total Revenue Distribution	\$6,710,731	\$0	\$6,710,731
Transportation & Infrastructure	r.	I	
Highway Distributions to Local Governments	\$8,338,563	\$0	\$8,338,563
Public Safety	\$2,119	\$0	\$2,119
Public Works	\$0	\$1,097,699	\$1,097,699
Transportation	\$12,727,102	\$0	\$12,727,102
Total Transportation & Infrastructure	\$21,067,784	\$1,097,699	\$22,165,483
	A		
Total Athens County Spending	\$474,012,653	\$22,422,227	\$496,434,879

Auglaize County

	County Seat Wa	akoneta	45,948	2022 Population
	Square Miles 400		\$55,857	2022 Per Capita Income
Ca	Category		Capital	Total
COVID-19 Relief				
Development		\$6,416,580		\$0 \$6,416,580
Jobs and Family	Services	\$4,872	:	\$0 \$4,872
Natural Resourc	es	\$0	\$21,9	13 \$21,913
Office of Budget	and Management	\$3,932,103		\$0 \$3,932,103
Ohio Facilities Co Commission	onstruction	\$0	\$1,194,1	99 \$1,194,199
Total COVID-19 Re	Total COVID-19 Relief		\$1,216,1	12 \$11,569,667
Education				
Arts Council		\$30,485		\$0 \$30,485
Education	Education			\$0 \$46,972,800
Ohio History Co	nnection	\$89,678	:	\$0 \$89,678
Total Education		\$47,092,963		\$0 \$47,092,963
General Governme	ent			
Agriculture		\$2,446,277	\$323,8	64 \$2,770,141
Bureau of Work	Bureau of Workers' Compensation		:	\$0 \$88,460
Commerce	Commerce			\$0 \$98,488
Development	Development			\$0 \$2,055,953
Environmental F	Environmental Protection			\$0 \$53,865
Natural Resourc	es	\$401,774	\$1,086,3	03 \$1,488,077
Secretary of Stat	te	\$8,656		\$0 \$8,656
Total General Gove	ernment	\$5,153,473	\$1,410,1	67 \$6,563,640

Auglaize County			FY 2023
Category	Subsidy	Capital	Total
Health & Human Services			
Aging	\$348,195	\$0	\$348,195
Developmental Disabilities	\$1,609,374	\$57,441	\$1,666,815
Health	\$129,958	\$0	\$129,958
Jobs and Family Services	\$1,743,978	\$0	\$1,743,978
Medicaid	\$44,012,364	\$0	\$44,012,364
Mental Health and Addiction Services	\$5,695	\$0	\$5,695
Opportunities for Ohioans with Disabilities	\$4,395,783	\$0	\$4,395,783
Veterans' Services	\$1,000	\$0	\$1,000
Total Health & Human Services	\$52,246,347	\$57,441	\$52,303,788
Justice & Corrections		1	
Attorney General	\$139,781	\$0	\$139,781
-	\$12,582	\$0	\$139,781
Judiciary/Supreme Court Public Defender			
	\$473,622	\$0	\$473,622
Public Safety	\$176,213	\$0	\$176,213
Rehabilitation & Correction	\$79,676	\$0	\$79,676
Youth Services	\$77,260	\$0	\$77,260
Total Justice & Corrections	\$959,134	\$0	\$959,134
Revenue Distribution			
Revenue Distribution	\$5,519,321	\$0	\$5,519,321
Total Revenue Distribution	\$5,519,321	\$0	\$5,519,321
Transportation & Infrastructure			
Highway Distributions to Local Governments	\$9,560,629	\$0	\$9,560,629
Public Safety	\$748	\$0	\$748
Public Works	\$846,000	\$1,510,850	\$2,356,850
Transportation	\$3,594,324	\$0	\$3,594,324
Total Transportation & Infrastructure	\$14,001,701	\$1,510,850	\$15,512,551
Total Auglaize County Spending	\$135,326,494	\$4,194,570	\$139,521,061

Belmont County

Jobs and Family Services\$7,803\$0\$7,803Mental Health and Addiction Services\$15,200\$0\$15,20Office of Budget and Management\$6,499,067\$0\$6,499,067Ohio Facilities Construction commission\$0\$1,451,882\$1,451,882Total COVID-19 Relief\$15,315,332\$1,451,882\$16,767,20Education\$63,098,368\$0\$63,098,37Higher Education\$63,098,368\$0\$63,098,37Total Education\$66,988,658\$556,355\$4,434,60General Government\$150,277\$375,000\$525,22Bureau of Workers' Compensation\$80,584\$0\$80,584Commerce\$101,076\$0\$101,076Development\$1,853,430\$0\$1,853,430Natural Resources\$85,327\$1,060,646\$1,145,9Secretary of State\$24,959\$0\$24,959					
Category Subsidy Capital Total COVID-19 Relief \$\$8,793,262 \$\$0 \$\$8,793,2 Jobs and Family Services \$\$7,803 \$\$0 \$\$7,8 \$\$0 \$\$15,20 Jobs and Family Services \$\$15,200 \$\$0 \$\$15,20 \$\$0 \$\$15,20 Office of Budget and Management \$\$6,499,067 \$\$0 \$\$6,499,067 \$\$0 \$\$6,499,067 Ohio Facilities Construction Commission \$\$0 \$\$1,451,882 \$\$1,451,882 \$\$1,451,882 Total COVID-19 Relief \$\$15,315,332 \$\$1,451,882 \$\$16,767,28 Education \$\$12,000 \$\$0 \$\$12,00 Education \$\$15,315,332 \$\$1,451,882 \$\$16,767,28 Iducation \$\$15,315,332 \$\$1,451,882 \$\$16,767,28 Education \$\$15,315,332 \$\$1,451,882 \$\$14,51,882 Iducation \$\$63,098,368 \$\$0 \$\$63,098,368 Total Education \$\$3,878,290 \$\$556,355 \$\$4,434,65 General Government \$\$1		County Seat Saint Clair	sville	65,509 2022	Population
COVID-19 Relief S8,793,262 S0 S8,793,27 Jobs and Family Services \$7,803 \$0 \$7,8 Mental Health and Addiction Services \$15,200 \$0 \$15,2 Office of Budget and Management \$6,499,067 \$0 \$6,499,07 Ohio Facilities Construction Commission \$0 \$1,451,882 \$1,451,82 Total COVID-19 Relief \$15,315,332 \$1,451,882 \$16,767,2 Education \$63,098,368 \$0 \$63,098,368 Higher Education \$3,878,290 \$556,355 \$4,434,6 Total Education \$3,878,290 \$556,355 \$4,634,66 General Government \$101,076 \$80,584 \$0 \$80,552,2 Bureau of Workers' Compensation \$80,584 \$0 \$80,552,2 Development \$1,853,430 \$0 \$11,853,430 Natural Resources \$85,327 \$1,060,646 \$11,45,5 Secretary of State \$24,959 \$0 \$24,55		Square Miles 534		\$46,658 2022	Per Capita Income
Development\$8,793,262\$0\$8,793,2Jobs and Family Services\$7,803\$0\$7,8Jobs and Family Services\$15,200\$0\$15,2Mental Health and Addiction Services\$15,200\$0\$15,2Office of Budget and Management\$6,499,067\$0\$6,499,07Ohio Facilities Construction commission\$0\$1,451,882\$1,451,882Total COVID-19 Relief\$15,315,332\$1,451,882\$16,767,2Education\$12,000\$0\$12,00Education\$63,098,368\$0\$63,098,3Higher Education\$66,988,658\$556,355\$4,434,6Total Education\$66,988,658\$556,355\$67,545,0General Government\$150,277\$375,000\$525,2Bureau of Workers' Compensation\$80,584\$0\$80,534Commerce\$101,076\$0\$101,076Development\$1,853,430\$0\$33,139Natural Resources\$85,327\$1,060,646\$1,145,9Secretary of State\$24,959\$0\$24,9	C	Category	Subsidy	Capital	Total
Jobs and Family Services\$7,803\$0\$7,803Mental Health and Addiction Services\$15,200\$0\$15,20Office of Budget and Management\$6,499,067\$0\$6,499,067Ohio Facilities Construction Commission\$0\$1,451,882\$1,451,882Total COVID-19 Relief\$15,315,332\$1,451,882\$16,767,20Education\$63,098,368\$0\$63,098,37Higher Education\$63,098,368\$0\$63,098,37Higher Education\$66,988,658\$556,355\$4,434,60General Government\$150,277\$375,000\$525,22Bureau of Workers' Compensation\$80,584\$0\$80,584Agriculture\$1,853,430\$0\$101,07Development\$1,853,430\$0\$1,853,430Natural Resources\$85,327\$1,060,646\$1,145,9Secretary of State\$24,959\$0\$24,959	COVID-19 Relief				
Mental Health and Addiction Services\$15,200\$0\$15,2Office of Budget and Management\$6,499,067\$0\$6,499,0Ohio Facilities Construction Commission\$0\$1,451,882\$1,451,8Total COVID-19 Relief\$15,315,332\$1,451,882\$16,767,2Education\$12,000\$0\$12,00Arts Council\$12,000\$0\$12,00Education\$63,098,368\$0\$63,098,3Higher Education\$3,878,290\$556,355\$4,434,60Total Education\$66,988,658\$556,355\$67,545,00Bureau of Workers' Compensation\$80,584\$0\$80,5Commerce\$101,076\$0\$101,07Development\$1,853,430\$0\$13,31,1Natural Resources\$85,327\$1,060,646\$1,445,9Secretary of State\$24,959\$0\$24,9	Development		\$8,793,262	\$0	\$8,793,262
Office of Budget and Management\$6,499,067\$0\$6,499,067Ohio Facilities Construction Commission\$0\$1,451,882\$1,451,882Total COVID-19 Relief\$15,315,332\$1,451,882\$16,767,2Education\$12,000\$0\$12,00Arts Council\$12,000\$0\$12,00Education\$63,098,368\$0\$63,098,368Higher Education\$3,878,290\$556,355\$4,434,6Total Education\$66,988,658\$556,355\$67,545,00General Government\$150,277\$375,000\$525,2Bureau of Workers' Compensation\$80,584\$0\$80,58Commerce\$101,076\$0\$101,07Development\$1,853,430\$0\$13,31Natural Resources\$85,327\$1,060,646\$1,145,9Secretary of State\$24,959\$0\$24,959	Jobs and Family	y Services	\$7,803	\$0	\$7,803
Ohio Facilities Construction Commission\$0\$1,451,882\$1,451,882Total COVID-19 Relief\$15,315,332\$1,451,882\$16,767,22Education\$12,000\$0\$12,00Arts Council\$12,000\$0\$12,00Education\$63,098,368\$0\$63,098,37Higher Education\$3,878,290\$556,355\$4,434,66Total Education\$66,988,658\$556,355\$67,545,00General Government\$150,277\$375,000\$525,22Bureau of Workers' Compensation\$80,584\$0\$80,584Commerce\$101,076\$0\$101,076Development\$1,853,430\$0\$1,853,430Invironmental Protection\$33,139\$0\$33,139Natural Resources\$865,327\$1,060,646\$1,145,9Secretary of State\$24,959\$0\$24,95	Mental Health	and Addiction Services	\$15,200	\$0	\$15,200
Commission\$0\$1,451,882\$1,451,882Total COVID-19 Relief\$15,315,332\$1,451,882\$16,767,2Education\$12,000\$0\$12,00Education\$63,098,368\$0\$63,098,38Higher Education\$3,878,290\$556,355\$4,434,6Total Education\$66,988,658\$556,355\$67,545,0General Government\$150,277\$375,000\$525,2Bureau of Workers' Compensation\$80,584\$0\$80,584Commerce\$101,076\$0\$101,07Development\$1,853,430\$0\$1,853,430Invironmental Protection\$33,139\$0\$33,13Natural Resources\$24,959\$0\$24,95	Office of Budge	Office of Budget and Management		\$0	\$6,499,067
EducationArts Council\$12,000\$0\$12,00Education\$63,098,368\$0\$63,098,368Higher Education\$3,878,290\$556,355\$4,434,60Total Education\$66,988,658\$556,355\$67,545,00General GovernmentAgriculture\$150,277\$375,000\$525,2Bureau of Workers' Compensation\$80,584\$0\$80,55Commerce\$101,076\$0\$101,07Development\$1,853,430\$0\$1,853,430Environmental Protection\$33,139\$0\$33,11Natural Resources\$24,959\$0\$24,955				\$1,451,882	\$1,451,882
Arts Council\$12,000\$0\$12,00Education\$63,098,368\$0\$63,098,368Higher Education\$3,878,290\$556,355\$4,434,60Total Education\$66,988,658\$556,355\$67,545,00GovernmentArris Council\$150,277\$375,000\$525,22Bureau of Workers' Compensation\$80,584\$0\$80,584Commerce\$101,076\$0\$101,076Development\$1,853,430\$0\$1,853,430Invironmental Protection\$33,139\$0\$33,134Natural Resources\$85,327\$1,060,646\$1,145,95Secretary of State\$24,959\$0\$24,959	Total COVID-19 R	otal COVID-19 Relief		\$1,451,882	\$16,767,214
Education \$63,098,368 \$0 \$63,098,368 Higher Education \$3,878,290 \$556,355 \$4,434,60 Total Education \$66,988,658 \$556,355 \$67,545,00 General Government \$150,277 \$375,000 \$525,22 Agriculture \$150,277 \$375,000 \$525,22 Bureau of Workers' Compensation \$80,584 \$0 \$80,59 Commerce \$101,076 \$0 \$101,076 Development \$1,853,430 \$0 \$1,853,430 Natural Resources \$85,327 \$1,060,646 \$1,145,9 Secretary of State \$24,959 \$0 \$24,959	Education				
Higher Education\$3,878,290\$556,355\$4,434,60Total Education\$66,988,658\$556,355\$67,545,00General Government\$150,277\$375,000\$525,20Agriculture\$150,277\$375,000\$525,20Bureau of Workers' Compensation\$80,584\$66\$66,988,658Commerce\$101,076\$0\$101,076Development\$1,853,430\$0\$1,853,430Invironmental Protection\$33,139\$0\$33,130Natural Resources\$85,327\$1,060,646\$1,145,90Secretary of State\$24,959\$0\$24,959	Arts Council	Arts Council		\$0	\$12,000
Total Education\$66,988,658\$556,355\$67,545,0General GovernmentAgriculture\$150,277\$375,000\$525,2Bureau of Workers' Compensation\$80,584\$0\$80,5Commerce\$101,076\$0\$101,07Development\$1,853,430\$0\$1,853,4Environmental Protection\$33,139\$0\$33,1Natural Resources\$24,959\$0\$24,9	Education		\$63,098,368	\$0	\$63,098,368
General GovernmentAgriculture\$150,277\$375,000\$525,2Bureau of Workers' Compensation\$80,584\$0\$80,58Commerce\$101,076\$0\$101,076Development\$1,853,430\$0\$1,853,430Environmental Protection\$33,139\$0\$33,139Natural Resources\$85,327\$1,060,646\$1,145,9Secretary of State\$24,959\$0\$24,959	Higher Education	Higher Education		\$556,355	\$4,434,645
Agriculture\$150,277\$375,000\$525,2Bureau of Workers' Compensation\$80,584\$0\$80,59Commerce\$101,076\$0\$101,076Development\$1,853,430\$0\$1,853,430Environmental Protection\$33,139\$0\$33,139Natural Resources\$85,327\$1,060,646\$1,145,9Secretary of State\$24,959\$0\$24,959	Fotal Education		\$66,988,658	\$556 <i>,</i> 355	\$67,545,013
Bureau of Workers' Compensation\$80,584\$0\$80,584Commerce\$101,076\$0\$101,076Development\$1,853,430\$0\$1,853,430Environmental Protection\$33,139\$0\$33,139Natural Resources\$85,327\$1,060,646\$1,145,9Secretary of State\$24,959\$0\$24,959	General Governm	ent			
Commerce\$101,076\$0\$101,076Development\$1,853,430\$0\$1,853,430Environmental Protection\$33,139\$0\$33,130Natural Resources\$85,327\$1,060,646\$1,145,93Secretary of State\$24,959\$0\$24,959	Agriculture		\$150,277	\$375,000	\$525,277
Development\$1,853,430\$0\$1,853,430Environmental Protection\$33,139\$0\$33,130Natural Resources\$85,327\$1,060,646\$1,145,930Secretary of State\$24,959\$0\$24,950	Bureau of Workers' Compensation		\$80,584	\$0	\$80,584
Environmental Protection\$33,139\$0\$33,139Natural Resources\$85,327\$1,060,646\$1,145,93Secretary of State\$24,959\$0\$24,959	Commerce		\$101,076	\$0	\$101,076
Natural Resources \$85,327 \$1,060,646 \$1,145,9 Secretary of State \$24,959 \$0 \$24,959	Development		\$1,853,430	\$0	\$1,853,430
Secretary of State \$24,959 \$0 \$24,9	Environmental	Environmental Protection		\$0	\$33,139
	Natural Resour	Natural Resources		\$1,060,646	\$1,145,973
Total General Government \$2,328,792 \$1,435,646 \$3,764,4	Secretary of Sta	ate	\$24,959	\$0	\$24,959
	Total General Gov	vernment	\$2,328,792	\$1,435,646	\$3,764,438

Belmont County			FY 202
Category	Subsidy	Capital	Total
Health & Human Services		. 1	
Aging	\$916,277	\$0	\$916,27
Developmental Disabilities	\$4,203,750	\$215,715	\$4,419,46
Health	\$130,733	\$0	\$130,73
Jobs and Family Services	\$4,819,084	\$0	\$4,819,08
Medicaid	\$121,480,625	\$0	\$121,480,62
Mental Health and Addiction Services	\$2,262,884	\$0	\$2,262,88
Opportunities for Ohioans with Disabilities	\$52,876	\$0	\$52 <i>,</i> 87
Veterans' Services	\$2,028	\$0	\$2,02
Total Health & Human Services	\$133,868,257	\$215,715	\$134,083,97
Justice & Corrections			
Attorney General	\$300,765	\$0	\$300,76
Public Defender	\$724,010	\$0	\$724,01
Public Safety	\$1,490,766	\$0	\$1,490,76
Rehabilitation & Correction	\$549,446	\$1,517,893	\$2,067,33
Youth Services	\$1,795,252	\$89,980	\$1,885,23
Total Justice & Corrections	\$4,860,239	\$1,607,873	\$6,468,11
Revenue Distribution			
Revenue Distribution	\$8,013,165	\$0	\$8,013,16
Total Revenue Distribution	\$8,013,165	\$0	\$8,013,16
Transportation & Infrastructure			
Highway Distributions to Local Governments	\$10,473,674	\$0	\$10,473,67
Public Safety	\$2,613	\$0	\$2,61
Public Works	\$0	\$3,619,916	\$3,619,91
Transportation	\$10,004,086	\$0	\$10,004,08
Total Transportation & Infrastructure	\$20,480,373	\$3,619,916	\$24,100,28
Total Balmont County Sponding	C7E1 0E4 016	700 700 00	\$260,742,20
Total Belmont County Spending	\$251,854,816	\$8,887,387	<i>ې</i> ۲۵۵,74۲,20

Brown County

	County Seat	Georgetowr	1	43,680 2	2022 Population
	Square Miles	496		\$45,846	2022 Per Capita Income
C	ategory		Subsidy	Capital	Total
COVID-19 Relief					
Development			\$5,295,474	\$	0 \$5,295,474
Jobs and Family	/ Services		\$10,159	\$	0 \$10,159
Mental Health a	and Addiction S	Services	\$82,400	\$	0 \$82,400
Office of Budge	t and Manager	nent	\$3,500,462	\$	0 \$3,500,462
Ohio Facilities C Commission	Ohio Facilities Construction Commission		\$0	\$1,151,68	0 \$1,151,680
Total COVID-19 Re	Total COVID-19 Relief		\$8,888,495	\$1,151,68	0 \$10,040,175
Education					
Arts Council	Arts Council		\$4,833	\$	0 \$4,833
Education	Education		\$62,736,379	\$	0 \$62,736,379
Higher Education	Higher Education		\$0	\$74,51	9 \$74,519
Ohio History Co	Ohio History Connection		\$69,673	\$	0 \$69,673
Total Education	Total Education		\$62,810,885	\$74,51	9 \$62,885,404
General Governm	ent				
Agriculture	Agriculture		\$144,113	\$150,00	0 \$294,113
Bureau of Workers' Compensation		ition	\$149,434	\$	0 \$149,434
Commerce	Commerce		\$134,678	\$272,00	0 \$406,678
Development	Development		\$602,531	\$330,78	6 \$933,317
Environmental	Environmental Protection		\$12,485	\$	0 \$12,485
Natural Resource	ces		\$31,600	\$972,52	6 \$1,004,126
Secretary of Sta	ate		\$30,725	\$	0 \$30,725
			1 / -		

Brown County			FY 202
Category	Subsidy	Capital	Total
Health & Human Services		. î	
Aging	\$1,053,838	\$0	\$1,053,83
Developmental Disabilities	\$1,826,937	\$0	\$1,826,93
Embalmers and Funeral Directors Board	\$1,150	\$0	\$1,15
Health	\$142,333	\$0	\$142,33
Jobs and Family Services	\$3,270,460	\$0	\$3,270,46
Medicaid	\$84,655,786	\$0	\$84,655,78
Mental Health and Addiction Services	\$830,000	\$416,913	\$1,246,91
Opportunities for Ohioans with Disabilities	\$70,415	\$0	\$70,41
Veterans' Services	\$1,000	\$102,136	\$103,13
otal Health & Human Services	\$91,851,919	\$519,049	\$92,370,96
	1	I	
ustice & Corrections	400.000	40	
Attorney General	\$82,069	\$0	\$82,06
Judiciary/Supreme Court	\$3,146	\$0	\$3,14
Public Defender	\$245,183	\$0	\$245,18
Public Safety	\$60,995	\$0	\$60,99
Rehabilitation & Correction	\$356,512	\$0	\$356,51
Youth Services	\$448,571	\$0	\$448,57
otal Justice & Corrections	\$1,196,476	\$0	\$1,196,47
evenue Distribution			
Revenue Distribution	\$3,779,571	\$0	\$3,779,57
otal Revenue Distribution	\$3,779,571	\$0	\$3,779,57
ransportation & Infrastructure			
Highway Distributions to Local Governments	\$8,659,135	\$0	\$8,659,13
Public Works	\$335,550	\$1,237,415	\$1,572,96
Transportation	\$5,283,471	\$0	\$5,283,47
otal Transportation & Infrastructure	\$14,278,156	\$1,237,415	\$15,515,57
· · · · · · · · · · · · · · · · · · ·	·	-	
Total Brown County Spending	\$183,911,068	\$4,707,975	\$188,619,0

Butler County

	County Seat Hamilton		388,420	2022 Population
	Square Miles 469		\$55,897	2022 Per Capita Income
C	Category	Subsidy	Capital	Total
COVID-19 Relief				
Development		\$6,912,682		\$0 \$6,912,682
Jobs and Family	y Services	\$39,998		\$0 \$39,998
Office of Budge	et and Management	\$18,418,513		\$0 \$18,418,513
Ohio Facilities (Commission	Construction	\$0	\$7,095,2	18 \$7,095,218
Total COVID-19 Re	elief	\$25,371,193	\$7,095,2	18 \$32,466,411
Education				
Arts Council		\$118,962		\$0 \$118,962
Education		\$372,174,825		\$0 \$372,174,825
Higher Education	Higher Education		\$2,043,6	10 \$91,751,147
Ohio Facilities (Commission	Construction	\$0	\$5,5	69 \$5,569
Total Education		\$462,001,324	\$2,049,1	79 \$464,050,503
General Governm	ent			
Adjutant Gener	ral	\$444		\$0 \$444
Agriculture		\$250,218	\$892,0	00 \$1,142,218
Architects Boar	ď	\$600		\$0 \$600
Bureau of Worl	kers' Compensation	\$201,194		\$0 \$201,194
Commerce		\$732,844		\$0 \$732,844
Development		\$2,540,503	\$357,7	75 \$2,898,278
Environmental	Environmental Protection			\$0 \$361,709
Natural Resour	ces	\$201,473	\$3,221,8	28 \$3,423,300
Secretary of Sta	ate	\$258,668		\$0 \$258,668
Total General Gov	vernment	\$4,547,653	\$4,471,6	03 \$9,019,255

Category	Subsidy	Capital	Total
Health & Human Services	Subsidy	Capital	Total
Aging	\$2,063,819	\$0	\$2,063,819
Developmental Disabilities	\$21,798,957	\$231,262	\$22,030,219
Embalmers and Funeral Directors Board	\$37,170	\$0	\$37,17
Health	\$1,615,533	\$0	\$1,615,533
Jobs and Family Services	\$20,152,029	\$0	\$20,152,02
Medicaid	\$611,009,496	\$0	\$611,009,49
Mental Health and Addiction Services	\$3,632,444	\$206,944	\$3,839,38
Opportunities for Ohioans with Disabilities	\$515,017	\$0	\$515,01
Veterans' Services	\$21,375	\$0	\$21,37
Total Health & Human Services	\$660,845,840	\$438,206	\$661,284,04
Justice & Corrections	1		
Adjutant General	\$2,263	\$364,849	\$367,11
Attorney General	\$638,370	\$0	\$638,37
Judiciary/Supreme Court	\$330	\$0	\$33
Public Defender	\$3,283,125	\$0	\$3,283,12
Public Safety	\$647,647	\$0	\$647,64
Rehabilitation & Correction	\$5,047,092	\$0	\$5,047,09
Youth Services	\$4,547,214	\$100,000	\$4,647,21
Fotal Justice & Corrections	\$14,166,041	\$464,849	\$14,630,89
	<i>+_ !,,</i>	* · · · · · · · ·	<i>+_</i> ,,
Revenue Distribution	¢41.470.044	ćo	¢ 41 470 04
Revenue Distribution	\$41,470,944	\$0	\$41,470,94
Total Revenue Distribution	\$41,470,944	\$0	\$41,470,94
Transportation & Infrastructure			
Highway Distributions to Local Governments	\$26,879,740	\$0	\$26,879,74
Public Safety	\$16,055	\$0	\$16,05
Public Works	\$316,000	\$7,380,677	\$7,696,67
Transportation	\$6,341,768	\$0	\$6,341,76
Total Transportation & Infrastructure	\$33,553,563	\$7,380,677	\$40,934,24

Carroll County

	County Seat Carrolltor	1	26,659 2	2022 Population	
	Square Miles 389		\$47,394 2	2022 Per Capita Income	
С	ategory	Subsidy	Capital	Total	
COVID-19 Relief					
Development		\$323,000	\$	0 \$323,000	
Jobs and Family	y Services	\$1,000	\$	0 \$1,000	
Office of Budge	et and Management	\$1,733,224	\$	0 \$1,733,224	
Ohio Facilities (Commission	Construction	\$0	\$250,00	0 \$250,000	
Total COVID-19 R	elief	\$2,057,224	\$250,00	\$2,307,224	
Education					
Arts Council		\$4,645	\$	0 \$4,645	
Education		\$17,944,813	\$.0 \$17,944,813	
Ohio Facilities (Commission	Construction	\$0 \$1,713,950		0 \$1,713,950	
Ohio History Co	onnection	\$11,170	\$	0 \$11,170	
Total Education	otal Education		\$1,713,95	0 \$19,674,578	
General Governm	ent				
Agriculture		\$159,605	\$	0 \$159,605	
Bureau of Worl	kers' Compensation	\$110,438	\$	\$110,438	
Commerce	Commerce		\$	0 \$53,039	
Development	Development		\$	\$3,096	
Environmental	Environmental Protection		\$	0 \$76,088	
Natural Resour	ces	\$91,552	\$8,94	6 \$100,498	
Secretary of Sta	ate	\$55,090	\$	0 \$55,090	
Total General Gov	vernment	\$548,908	\$8,94	6 \$557,854	

Carroll County			FY 202
Category	Subsidy	Capital	Total
Health & Human Services	i		
Aging	\$376,554	\$0	\$376,554
Developmental Disabilities	\$3,212,259	\$0	\$3,212,259
Health	\$102,699	\$0	\$102,699
Jobs and Family Services	\$1,913,538	\$0	\$1,913,53
Medicaid	\$44,434,018	\$0	\$44,434,013
Mental Health and Addiction Services	\$1,135	\$0	\$1,13
Opportunities for Ohioans with Disabilities	\$1,943	\$0	\$1,943
Veterans' Services	\$787	\$0	\$78 ⁻
Total Health & Human Services	\$50,042,933	\$0	\$50,042,93
Justice & Corrections			
Attorney General	\$78,914	\$0	\$78,91
Public Defender	\$207,833	\$0	\$207,83
Public Safety	\$263,723	\$0	\$263,72
Rehabilitation & Correction	\$41,100	\$0	\$41,10
Youth Services	\$157,599	\$0	\$157,599
Total Justice & Corrections	\$749,169	\$0	\$749,16
Revenue Distribution			
Revenue Distribution	\$2,978,058	\$0	\$2,978,05
Total Revenue Distribution	\$2,978,058	\$0	\$2,978,058
Transportation & Infrastructure			
Highway Distributions to Local Governments	\$7,632,305	\$0	\$7,632,30
Public Safety	\$722	\$0	\$72
Public Works	\$0	\$499,999	\$499,999
Transportation	\$3,827,145	\$0	\$3,827,14
Total Transportation & Infrastructure	\$11,460,172	\$499,999	\$11,960,17
Total Carroll County Spending	\$85,797,092	\$2,472,895	\$88,269,98
i etai carron county openanis	<i>400,101,002</i>	<i>y</i> = <i>,</i> . <i>7</i> 2 ,000	400,200,50

|--|

Champaign County

	County Seat Urbana		38,709	2022 Population
	Square Miles 432		\$48,873	2022 Per Capita Income
С	Category	Subsidy	Capital	Total
COVID-19 Relief				
Development		\$1,748,924		\$0 \$1,748,924
Jobs and Family	y Services	\$11,374		\$0 \$11,374
Mental Health	and Addiction Services	\$44,000		\$0 \$44,000
Office of Budge	et and Management	\$2,476,163		\$0 \$2,476,163
Ohio Facilities (Commission	Construction	\$0	\$887,8	46 \$887,846
Total COVID-19 Re	elief	\$4,280,461	\$887,8	46 \$5,168,307
Education				
Arts Council		\$10,463		\$0 \$10,463
Education		\$40,717,542		\$0 \$40,717,542
Ohio History Co	onnection	\$62,551		\$0 \$62,551
Total Education		\$40,790,556		\$0 \$40,790,556
General Governm	ent			
Administrative	Services	\$0	\$2	28 \$228
Agriculture		\$172,439	\$50,1	16 \$222,555
Bureau of Worl	kers' Compensation	\$31,274		\$0 \$31,274
Commerce	Commerce			\$0 \$51,792
Development	Development			\$0 \$358,688
Environmental	Environmental Protection			\$0 \$32,678
Natural Resour	ces	\$2,550	\$296,5	26 \$299,076
Secretary of Sta	ate	\$73,583		\$0 \$73,583
Total General Gov	vernment	\$723,004	\$346,8	70 \$1,069,874

Champaign County			FY 202
Category	Subsidy	Capital	Total
Health & Human Services			
Aging	\$264,571	\$0	\$264,571
Developmental Disabilities	\$10,765,604	\$0	\$10,765,604
Health	\$76,769	\$0	\$76,769
Jobs and Family Services	\$2,169,859	\$0	\$2,169,859
Medicaid	\$56,837,222	\$0	\$56,837,222
Mental Health and Addiction Services	\$1,768,915	\$478,080	\$2,246,994
Opportunities for Ohioans with Disabilities	\$32,205	\$0	\$32,205
Total Health & Human Services	\$71,915,145	\$478,080	\$72,393,224
Justice & Corrections			
Attorney General	\$76,099	\$0	\$76,099
Public Defender	\$316,624	\$0	\$316,624
Public Safety	\$23,578	\$0	\$23,578
Rehabilitation & Correction	\$121,980	\$0	\$121,980
Youth Services	\$257,398	\$0	\$257,398
Total Justice & Corrections	\$795,679	\$0	\$795,679
Revenue Distribution			
Revenue Distribution	\$4,349,317	\$0	\$4,349,317
Total Revenue Distribution	\$4,349,317	\$0	\$4,349,317
Transportation & Infrastructure			
Highway Distributions to Local Governments	\$7,933,043	\$0	\$7,933,043
Public Safety	\$1,066	\$0	\$1,066
Public Works	\$0	\$322,470	\$322,470
Transportation	\$8,169,997	\$0	\$8,169,997
Total Transportation & Infrastructure	\$16,104,106	\$322,470	\$16,426,57
Total Champaign County Spending	\$138,958,268	\$2,035,266	\$140,993,534

	Clark County			FY 2023
	County Seat Springfield		134,831 20	22 Population
	Square Miles 412		\$47,151 20	22 Per Capita Income
(Category	Subsidy	Capital	Total
OVID-19 Relief				
Development		\$5,436,514	\$0	\$5,436,51
Jobs and Famil	y Services	\$118,326	\$0	\$118,32
Mental Health	and Addiction Services	\$537,550	\$0	\$537,55
Natural Resour	rces	\$0	\$163,412	\$163,41
Office of Budge	et and Management	\$8,551,869	\$0	\$8,551,86
Ohio Facilities Commission	Construction	\$0	\$2,476,704	\$2,476,70
tal COVID-19 R	elief	\$14,644,259	\$2,640,116	\$17,284,37
ucation				
Arts Council		\$165,006	\$0	\$165,00
Education		\$161,342,862	\$0	\$161,342,86
Higher Educati	on	\$17,752,076	\$686,294	\$18,438,37
Ohio Facilities Commission	Construction	\$0	\$9,047,423	\$9,047,42
tal Education		\$179,259,944	\$9,733,717	\$188,993,66
eneral Governm	nent			
Administrative	Services	\$0	\$228	\$22
Agriculture		\$198,593	\$0	\$198,59
Bureau of Wor	kers' Compensation	\$101,163	\$0	\$101,16
Commerce		\$316,250	\$0	\$316,25
Commission or Affairs	n Hispanic & Latino	\$47,500	\$0	\$47,50
Development		\$1,805,572	\$0	\$1,805,57
Environmental	Protection	\$63,184	\$0	\$63,18
Natural Resour	rces	\$28,540	\$360,317	\$388,85
Secretary of St	ate	\$31,717	\$0	\$31,71
tal General Go		\$2,592,519	\$360,545	\$2,953,06

Clark County			FY 202
Category	Subsidy	Capital	Total
Health & Human Services			
Aging	\$1,029,063	\$0	\$1,029,06
Developmental Disabilities	\$4,540,788	\$316,797	\$4,857,58
Embalmers and Funeral Directors Board	\$13,600	\$0	\$13,60
Health	\$994,523	\$0	\$994,52
Jobs and Family Services	\$9,144,535	\$0	\$9,144,53
Medicaid	\$284,157,800	\$0	\$284,157,80
Mental Health and Addiction Services	\$3,031,162	\$0	\$3,031,16
Opportunities for Ohioans with Disabilities	\$204,172	\$0	\$204,17
Veterans' Services	\$5,377	\$0	\$5,37
otal Health & Human Services	\$303,121,020	\$316,797	\$303,437,81
ustice & Corrections	¢402 724	ćo	¢402.72
Attorney General	\$402,724	\$0	\$402,72
Judiciary/Supreme Court	\$8,052	\$0	\$8,05
Public Defender	\$1,346,088	\$0	\$1,346,08
Public Safety	\$253,912	\$336	\$254,24
Rehabilitation & Correction	\$5,591,098	\$387,805	\$5,978,90
Youth Services	\$858,972	\$0	\$858,97
otal Justice & Corrections	\$8,460,846	\$388,141	\$8,848,98
evenue Distribution			
Revenue Distribution	\$16,799,948	\$0	\$16,799,94
otal Revenue Distribution	\$16,799,948	\$0	\$16,799,94
ransportation & Infrastructure			
Highway Distributions to Local Governments	\$12,483,873	\$0	\$12,483,87
Public Safety	\$11,785	\$0	\$11,78
Transportation	\$7,804,937	\$0	\$7,804,93
otal Transportation & Infrastructure	\$20,300,595	\$0	\$20,300,59
-		,	
Fotal Clark County Spending	\$545,179,131	\$13,439,316	\$558,618,44



	County Seat Batavia		210,805 20	22 Population
	Square Miles 470		\$62,495 20	22 Per Capita Income
C	Category	Subsidy	Capital	Total
COVID-19 Relief				
Development		\$2,001,534	\$0	\$2,001,534
Mental Health	and Addiction Services	\$144,800	\$0	\$144,800
Office of Budge	et and Management	\$20,746,606	\$0	\$20,746,606
Ohio Facilities (Commission	Construction	\$0	\$3,608,890	\$3,608,890
Total COVID-19 Re	elief	\$22,892,940	\$3,608,890	\$26,501,830
Education				
Arts Council		\$3,500	\$0	\$3,500
Education		\$165,109,809	\$0	\$165,109,809
Higher Education	on	\$263,627	\$0	\$263,627
Ohio Facilities (Commission	Construction	\$0	\$24,538,264	\$24,538,264
Total Education	otal Education		\$24,538,264	\$189,915,200
General Governm	ent			
Agriculture		\$297,697	\$0	\$297,697
Architects Boar	ď	\$100	\$0	\$100
Bureau of Worl	kers' Compensation	\$310,723	\$0	\$310,723
Commerce	Commerce		\$0	\$433,206
Development		\$1,205,930	\$164,061	\$1,369,991
Environmental	Environmental Protection		\$0	\$335,474
Natural Resour	ces	\$1,082,396	\$629,674	\$1,712,070
Secretary of Sta	ate	\$183,965	\$0	\$183,965
Total General Gov		\$3,849,491	\$793,735	\$4,643,226

Category	Subsidy	Capital	Total
Health & Human Services	Subsidy		
Aging	\$1,032,902	\$0	\$1,032,902
Developmental Disabilities	\$5,103,008	\$62,668	\$5,165,676
Embalmers and Funeral Directors Board	\$1,103	\$0	\$1,103
Health	\$202,317	\$0	\$202,317
Jobs and Family Services	\$7,466,247	\$0	\$7,466,24
Medicaid	\$275,307,682	\$0	\$275,307,68
Mental Health and Addiction Services	\$3,011,433	\$0	\$3,011,433
Opportunities for Ohioans with Disabilities	\$69,723	\$0	\$69,723
Veterans' Services	\$9,635	\$0	\$9,635
Total Health & Human Services	\$292,204,050	\$62,668	\$292,266,718
lustice & Corrections			
Attorney General	\$268,193	\$0	\$268,193
Judiciary/Supreme Court	\$3,688	\$0	\$3,68
Public Defender	\$2,157,405	\$0	\$2,157,40
Public Safety	\$803,199	\$0	\$803,19
Rehabilitation & Correction	\$692,336	\$0	\$692,33
Youth Services	\$1,532,106	\$0	\$1,532,10
Fotal Justice & Corrections	\$5,456,927	\$0	\$5,456,92
Revenue Distribution	, i	I	
Revenue Distribution	\$23,833,192	\$0	\$23,833,192
Total Revenue Distribution	\$23,833,192	\$0	\$23,833,19
Fransportation & Infrastructure	I	I	
Highway Distributions to Local			
Governments	\$13,212,620	\$0	\$13,212,620
Public Safety	\$6,734	\$0	\$6,734
Public Works	\$3,032,189	\$3,236,030	\$6,268,21
Transportation	\$8,898,329	\$0	\$8,898,32
Total Transportation & Infrastructure	\$25,149,872	\$3,236,030	\$28,385,90

Clinton County

	County Seat Wilmingtor	n	41,964	2022 Population
	Square Miles 403		\$49,985	2022 Per Capita Income
C	Category	Subsidy	Capital	Total
COVID-19 Relief				
Development		\$982,923	5	\$0 \$982,923
Jobs and Family	y Services	\$6,100 \$0		\$0 \$6,100
Office of Budge	et and Management	\$3,003,102 \$0 \$		\$0 \$3,003,102
Ohio Facilities C Commission	Construction	\$0	\$1,099,9	50 \$1,099,950
Total COVID-19 Re	elief	\$3,992,125	\$1,099,9	50 \$5,092,075
ducation				
Arts Council		\$17,050	5	\$0 \$17,050
Education		\$45,410,830	2	\$0 \$45,410,830
Higher Educatio	วท	\$8,933,967	\$6,09	\$8,940,057
Ohio Facilities C Commission	Construction	\$0	\$6,030,36	\$6,030,360
Total Education		\$54,361,847	\$6,036,4	50 \$60,398,297
General Governm	ent			
Agriculture		\$199,903		\$0 \$199,903
Bureau of Work	kers' Compensation	\$100,080	9	\$0 \$100,080
Commerce		\$56,588		\$0 \$56,588
Development		\$2,848,487	9	\$0 \$2,848,487
Environmental	Protection	\$83,455		\$0 \$83,455
Natural Resource	ces	\$348,264	\$3,519,64	\$3,867,908
Secretary of Sta	ato	\$69,506		\$0 \$69,506
/		202,200	`	+==

Clinton County			FY 202
Category	Subsidy	Capital	Total
Health & Human Services		i	
Aging	\$235,574	\$0	\$235,574
Developmental Disabilities	\$418,379	\$0	\$418,379
Health	\$27,446	\$0	\$27,44
Jobs and Family Services	\$2,765,765	\$0	\$2,765,76
Medicaid	\$65,504,479	\$0	\$65,504,47
Mental Health and Addiction Services	\$5,431	\$0	\$5,43
Fotal Health & Human Services	\$68,957,074	\$0	\$68,957,07
ustice & Corrections			
Attorney General	\$72,196	\$0	\$72,19
Public Defender	\$460,998	\$0	\$460 <i>,</i> 99
Public Safety	\$24,372	\$0	\$24 <i>,</i> 37
Rehabilitation & Correction	\$495,256	\$0	\$495,25
Youth Services	\$546,418	\$0	\$546,418
Fotal Justice & Corrections	\$1,599,240	\$0	\$1,599,24
Revenue Distribution			
Revenue Distribution	\$4,745,454	\$0	\$4,745,45
Total Revenue Distribution	\$4,745,454	\$0	\$4,745,45
Fransportation & Infrastructure			
Highway Distributions to Local Governments	\$8,411,152	\$0	\$8,411,15
Public Safety	\$1,632	\$0	\$1,63
Public Works	\$0	\$3,298,201	\$3,298,20
Transportation	\$3,493,290	\$0	\$3,493,29
otal Transportation & Infrastructure	\$11,906,074	\$3,298,201	\$15,204,27
Total Clinton County Spending	\$149,268,097	\$13,954,245	\$163,222,34



Columbiana County

	County Seat Lisbon		100,511 20	022 Population
	Square Miles 533		\$45,189 20	022 Per Capita Income
C	ategory	Subsidy	Capital	Total
COVID-19 Relief				
Development		\$3,921,424	\$C	\$3,921,424
Mental Health	and Addiction Services	\$93,250	\$0	\$93,250
Natural Resour	ces	\$0	\$19,836	\$19,836
Office of Budget and Management		\$11,950,294	\$0	\$11,950,294
Ohio Facilities (Commission	Construction	\$0	\$2,407,982	\$2,407,982
Total COVID-19 Re	elief	\$15,964,968	\$2,427,818	\$18,392,786
Education				
Arts Council		\$13,477	\$0	\$13,477
Education		\$117,885,196	\$C	\$117,885,196
Higher Education	on	\$937,559	\$756,410	\$1,693,970
Ohio Facilities (Commission	Construction	\$0	\$9,446,421	\$9,446,421
Ohio History Co	onnection	\$42,191	\$0	\$42,191
Total Education		\$118,878,423	\$10,202,831	\$129,081,255
General Governm	ent			
Agriculture		\$140,429	\$0	\$140,429
Bureau of Work	kers' Compensation	\$212,956	\$0	\$212,956
Commerce		\$204,468	\$0	\$204,468
Development		\$3,259,867	\$110,530	\$3,370,397
Environmental	Protection	\$267,807	\$0	\$267,807
Natural Resour	ces	\$793,130	\$554,388	\$1,347,518
Secretary of Sta	ate	\$103,502	\$0	\$103,502
Total General Gov	vernment	\$4,982,159	\$664,918	\$5,647,077

Category	Subsidy	Capital	Total
Health & Human Services			
Aging	\$915,309	\$0	\$915,309
Developmental Disabilities	\$5,191,965	\$29,929	\$5,221,894
Embalmers and Funeral Directors Board	\$3,498	\$0	\$3,498
Health	\$700,366	\$0	\$700,36
Jobs and Family Services	\$6,370,139	\$0	\$6,370,13
Medicaid	\$182,396,960	\$0	\$182,396,96
Mental Health and Addiction Services	\$1,256,348	\$0	\$1,256,34
Opportunities for Ohioans with Disabilities	\$372,923	\$0	\$372,92
Veterans' Services	\$2,000	\$0	\$2,00
Total Health & Human Services	\$197,209,508	\$29,929	\$197,239,43
lustice & Corrections	I.	I	
	\$136,913	\$0	\$136,91
Attorney General Public Defender		\$0 \$0	
	\$613,029		\$613,02
Public Safety	\$222,500	\$0	\$222,50
Rehabilitation & Correction	\$292,198	\$0	\$292,19
Youth Services	\$295,935	\$0	\$295,93
Total Justice & Corrections	\$1,560,575	\$0	\$1,560,57
Revenue Distribution			
Revenue Distribution	\$11,231,868	\$0	\$11,231,86
Fotal Revenue Distribution	\$11,231,868	\$0	\$11,231,86
Transportation & Infrastructure			
Highway Distributions to Local Governments	\$12,129,323	\$0	\$12,129,32
Public Safety	\$4,589	\$0	\$4,58
Public Works	\$0	\$1,120,999	\$1,120,99
Transportation	\$8,875,283	\$0	\$8,875,28
Total Transportation & Infrastructure	\$21,009,195	\$1,120,999	\$22,130,19



╺┽┟┶┶┖┇╧╼╼┻┛╌╝┚			B	
	County Seat Coshocton		36,571 2	2022 Population
	Square Miles 562		\$42,239	2022 Per Capita Income
C	ategory	Subsidy	Capital	Total
COVID-19 Relief				
Development		\$1,904,928	\$	0 \$1,904,928
Jobs and Family	/ Services	\$43,331	\$.0 \$43,331
Office of Budge	t and Management	\$3,551,298 \$0 \$		0 \$3,551,298
Ohio Facilities (Commission	Construction	\$0	\$728,65	7 \$728,657
otal COVID-19 R	elief	\$5,499,557	\$728,65	57 \$6,228,214
Education				
Arts Council		\$64,604	\$	\$64,604
Education		\$36,039,020	\$	\$36,039,020
Higher Education	on	\$0	\$150,00	0 \$150,000
Fotal Education		\$36,103,624	\$150,00	\$36,253,624
General Governm	ent			
Agriculture		\$282,540	\$	0 \$282,540
Bureau of Worl	kers' Compensation	\$87,842	\$	\$87,842
Commerce		\$60,930	\$	\$60,930
Development		\$1,246,209	\$121,00	0 \$1,367,209
Environmental	Protection	\$20,502	\$	\$20,502
Natural Resour	ces	\$895,834	\$2,525,82	3 \$3,421,658
Secretary of Sta	ate	\$2,129	\$	0 \$2,129
otal General Gov	vernment	\$2,595,986	\$2,646,82	3 \$5,242,810

Coshocton County	Subsidy	Capital	FY 202 Total
	Subsidy	Capital	lotal
Health & Human Services	¢470.000	ćo	¢470.000
Aging	\$476,966	\$0	\$476,966
Developmental Disabilities	\$12,007,019	\$80,428	\$12,087,44
Embalmers and Funeral Directors Board	\$4,025	\$0	\$4,02
Health	\$100,223	\$0	\$100,223
Jobs and Family Services	\$3,071,842	\$0	\$3,071,842
Medicaid	\$75,364,642	\$0	\$75,364,642
Mental Health and Addiction Services	\$2,514	\$0	\$2,514
Opportunities for Ohioans with Disabilities	\$26,394	\$0	\$26,394
Veterans' Services	\$500	\$0	\$50
Total Health & Human Services	\$91,054,125	\$80,428	\$91,134,55
lustice & Corrections	+	40	
Attorney General	\$82,308	\$0	\$82,30
Public Defender	\$658,792	\$0	\$658,792
Public Safety	\$66,254	\$0	\$66,25 [,]
Rehabilitation & Correction	\$267,292	\$709,443	\$976,73
Youth Services	\$386,912	\$0	\$386,91
Total Justice & Corrections	\$1,461,558	\$709,443	\$2,171,00
Revenue Distribution			
Revenue Distribution	\$4,195,430	\$0	\$4,195,430
Total Revenue Distribution	\$4,195,430	\$0	\$4,195,43
Transportation & Infrastructure			
Highway Distributions to Local Governments	\$9,244,577	\$0	\$9,244,57
Public Safety	\$1,716	\$0	\$1,71
Transportation	\$3,493,666	\$0	\$3,493,660
Total Transportation & Infrastructure	\$12,739,959	\$0	\$12,739,95
Total Cochocton County Sporting	\$153,650,239	64 215 251	\$157,965,590
Total Coshocton County Spending	\$133,000,233	\$4,315,351	\$2,COE,1CIE



Crawford County

	County Seat Bucyrus		41,522	2022 Population
	Square Miles 400		\$46,572	2022 Per Capita Income
C	Category	Subsidy	Capital	Total
COVID-19 Relief				
Development		\$253,910		\$0 \$253,910
Jobs and Family	y Services	\$834	\$834 \$0	
Office of Budge	et and Management	\$6,133,206		\$0 \$6,133,206
Ohio Facilities (Commission	Construction	\$0	\$462,6	66 \$462,666
Fotal COVID-19 Re	elief	\$6,387,950	\$462,6	66 \$6,850,616
Education				
Arts Council		\$14,300		\$0 \$14,300
Education		\$51,577,188	:	\$0 \$51,577,188
Higher Education	วท	\$10,966		\$0 \$10,966
Fotal Education		\$51,602,454		\$0 \$51,602,454
General Governm	ent			
Administrative	Services	\$0	\$2	28 \$228
Agriculture		\$393,843		\$0 \$393,843
Bureau of Worl	kers' Compensation	\$89,804		\$0 \$89,804
Commerce		\$123,716		\$0 \$123,716
Development		\$433,254		\$0 \$433,254
Environmental	Protection	\$982,042		\$0 \$982,042
Natural Resour	ces	\$0	\$4,6	93 \$4,693
Secretary of Sta	ate	\$26,579		\$0 \$26,579
Total General Gov	vernment	\$2,049,238	\$4,9	21 \$2,054,159

Crawford County			FY 202
Category	Subsidy	Capital	Total
Health & Human Services			
Aging	\$544,992	\$0	\$544,992
Developmental Disabilities	\$1,069,339	\$98,156	\$1,167,495
Health	\$340,413	\$0	\$340,413
Jobs and Family Services	\$3,477,269	\$0	\$3,477,269
Medicaid	\$73,791,994	\$0	\$73,791,994
Mental Health and Addiction Services	\$5,234	\$0	\$5,234
Opportunities for Ohioans with Disabilities	\$137,717	\$0	\$137,717
Veterans' Services	\$1,723	\$0	\$1,723
Total Health & Human Services	\$79,368,681	\$98,156	\$79,466,83
Justice & Corrections	1	1	
·····	6167 227	ćo	¢167.00
Attorney General	\$167,237	\$0	\$167,23
Judiciary/Supreme Court	\$3,775	\$0	\$3,77
Public Defender	\$426,103	\$0	\$426,10
Public Safety	\$9,913	\$4,240,464	\$4,250,37
Rehabilitation & Correction	\$225,000	\$0	\$225,00
Youth Services	\$274,714	\$0	\$274,71
Total Justice & Corrections	\$1,106,742	\$4,240,464	\$5,347,20
Revenue Distribution			
Revenue Distribution	\$5,388,177	\$0	\$5,388,17
Total Revenue Distribution	\$5,388,177	\$0	\$5,388,17
Transportation & Infrastructure		- 1	
Highway Distributions to Local Governments	\$9,234,320	\$0	\$9,234,320
Public Safety	\$1,664	\$0	\$1,664
Public Works	\$48,774	\$1,072,193	\$1,120,96
Transportation	\$7,445,453	\$0	\$7,445,453
Total Transportation & Infrastructure	\$16,730,211	\$1,072,193	\$17,802,40
Total Crawford County Spending	\$162,633,453	\$5,878,400	\$168,511,85

Cuyahoga County

	County Seat Clevela	nd	1,236,041 20	22 Population
	Square Miles 459		\$63,448 20	022 Per Capita Income
C	Category	Subsidy	Capital	Total
COVID-19 Relief				
Development		\$32,859,444	\$0	\$32,859,444
Mental Health and Addiction Services		\$95,200	\$0	\$95,200
Natural Resources\$0\$32,286		\$32,286		
Office of Budge	Office of Budget and Management \$83,010,013 \$0		\$83,010,013	
Ohio Facilities (Commission	Ohio Facilities Construction \$0 \$		\$22,951,579	\$22,951,579
Total COVID-19 Relief		\$115,964,657	\$22,983,865	\$138,948,522
	ener	<i>q</i> 110,501,007	<i>722,303,003</i>	\$130,340,32E
Education	ener	¢110,00 1,007	<i>¥22,303,003</i>	\$130,540,522
		\$6,103,324	\$0	
Education				\$6,103,324
Education Arts Council Broadcast Educ		\$6,103,324	\$0	\$6,103,324 \$436,949
Education Arts Council Broadcast Educ Commission	cational Media	\$6,103,324 \$381,949	\$0 \$55,000	\$6,103,324 \$436,949 \$1,183,162,909
Education Arts Council Broadcast Educ Commission Education	cational Media	\$6,103,324 \$381,949 \$1,183,162,909	\$0 \$55,000 \$0	\$6,103,324 \$436,949 \$1,183,162,909 \$180,345,535
Education Arts Council Broadcast Educ Commission Education Higher Educatio	cational Media on	\$6,103,324 \$381,949 \$1,183,162,909 \$171,877,508	\$0 \$55,000 \$0 \$8,468,026	\$6,103,324 \$436,949 \$1,183,162,909 \$180,345,535 \$1,274,194
Education Arts Council Broadcast Educ Commission Education Higher Educatio Library Board Ohio Facilities (cational Media on Construction	\$6,103,324 \$381,949 \$1,183,162,909 \$171,877,508 \$1,274,194	\$0 \$55,000 \$0 \$8,468,026 \$0	\$6,103,324 \$436,949 \$1,183,162,909 \$180,345,535 \$1,274,194 \$17,677,847

			FY 202
Category	Subsidy	Capital	Total
eneral Government	400.000	40	
Accountancy Board	\$33,830	\$0	\$33,83
Adjutant General	\$9,801	\$0	\$9,80
Administrative Services	\$0	\$7,753	\$7,75
Agriculture	\$661,231	\$0	\$661,23
Air Quality Development Authority	\$14,500	\$0	\$14,50
Architects Board	\$500	\$0	\$50
Bureau of Workers' Compensation	\$1,440,671	\$0	\$1,440,67
Commerce	\$2,730,626	\$0	\$2,730,62
Development	\$84,910,611	\$0	\$84,910,61
Environmental Protection	\$2,528,412	\$0	\$2,528,41
Natural Resources	\$1,494,841	\$10,770,119	\$12,264,96
Public Utilities Commission	\$533,526	\$0	\$533,52
Secretary of State	\$1,861,885	\$0	\$1,861,88
tal General Government	\$96,220,434	\$10,777,872	\$106,998,30
ealth & Human Services			
Aging	\$13,333,098	\$0	\$13,333,09
Commission on Minority Health	\$620,134	\$0	\$620,13
Developmental Disabilities	\$83,115,128	\$967,030	\$84,082,15
Embalmers and Funeral Directors	\$14,454	\$0	\$14,45
Board			
Board Health	\$21,560,973	\$0	\$21,560,97
	\$21,560,973 \$109,820,916	\$0 \$0	
Health			\$109,820,91
Health Jobs and Family Services	\$109,820,916	\$0	\$109,820,91 \$2,733,224,13
Health Jobs and Family Services Medicaid	\$109,820,916 \$2,733,224,130	\$0 \$0	\$109,820,91 \$2,733,224,13 \$13,897,39
HealthJobs and Family ServicesMedicaidMental Health and Addiction ServicesOpportunities for Ohioans with	\$109,820,916 \$2,733,224,130 \$12,273,058	\$0 \$0 \$1,624,340	\$21,560,97 \$109,820,91 \$2,733,224,13 \$13,897,39 \$1,888,20 \$42,14

Cuyahoga County			FY 2023
Category	Subsidy	Capital	Total
Justice & Corrections			
Adjutant General	\$1,026	\$0	\$1,026
Attorney General	\$3,327,217	\$0	\$3,327,217
Judiciary/Supreme Court	\$108,280	\$0	\$108,280
Public Defender	\$33,114,746	\$0	\$33,114,746
Public Safety	\$1,958,038	\$0	\$1,958,038
Rehabilitation & Correction	\$13,216,690	\$1,534,856	\$14,751,546
Youth Services	\$5,058,873	\$1,335,783	\$6,394,656
Total Justice & Corrections	\$56,784,870	\$2,870,639	\$59,655,509
Revenue Distribution			
Revenue Distribution	\$244,995,030	\$0	\$244,995,030
Total Revenue Distribution	\$244,995,030	\$0	\$244,995,030
Transportation & Infrastructure			
Highway Distributions to Local Governments	\$85,234,814	\$0	\$85,234,814
Public Safety	\$81,959	\$0	\$81,959
Public Works	\$5,799,968	\$27,598,694	\$33,398,662
Transportation	\$72,151,415	\$0	\$72,151,415
Total Transportation & Infrastructure	\$163,268,156	\$27,598,694	\$190,866,850
Total Cuyahoga County Spending	\$5,016,748,525	\$93,023,313	\$5,109,771,839

-

Darke County

County Seat Greenville		51,529 2022	2 Population
Square Miles 605		\$52,673 2022	2 Per Capita Income
tegory	Subsidy	Capital	Total
	\$4,146,225	\$0	\$4,146,225
Services	\$20,964	\$0	\$20,964
and Management	\$5,635,089	\$0	\$5,635,089
onstruction	\$0	\$1,675,000	\$1,675,000
ief	\$9,802,278	\$1,675,000	\$11,477,278
	\$23,388	\$0	\$23,388
	\$56,507,157	\$0	\$56,507,157
onstruction	\$0	\$53,042	\$53,042
Ohio History Connection		\$0	\$36,354
Fotal Education		\$53,042	\$56,619,941
nt			
	\$234,571	\$40,014	\$274,585
ers' Compensation	\$37,812	\$0	\$37,812
Commerce		\$0	\$310,628
Development		\$41,264	\$430,845
rotection	\$64,565	\$0	\$64,565
es	\$0	\$55,292	\$55,292
Secretary of State		\$0	\$6,054
	egory Gervices and Management instruction ief instruction int is Compensation is in termination is in	segory Subsidy Services \$4,146,225 Services \$20,964 and Management \$5,635,089 Instruction \$0 instruction \$10,628 instruction \$310,628 \$389,581 \$389,581 instruction \$64,565	egory Subsidy Capital \$4,146,225 \$0 Services \$20,964 \$0 and Management \$5,635,089 \$0 instruction \$0 \$1,675,000 ref \$9,802,278 \$1,675,000 ref \$9,802,278 \$1,675,000 instruction \$23,388 \$0 instruction \$23,388 \$0 instruction \$23,388 \$0 instruction \$556,507,157 \$0 instruction \$36,354 \$0 instruction \$37,812 \$0 instruction \$3310,628 \$0 <t< td=""></t<>

Category	Subsidy	Capital	Total
Health & Human Services	Subsidy	Capital	TOtal
	¢200 770	ćo	¢260 770
Aging	\$360,778	\$0	\$360,778
Developmental Disabilities	\$1,940,534	\$23,628	\$1,964,162
Health	\$305,585	\$0	\$305,585
Jobs and Family Services	\$2,506,601	\$0	\$2,506,601
Medicaid	\$71,801,739	\$0	\$71,801,739
Mental Health and Addiction Services	\$3,204	\$0	\$3,204
Opportunities for Ohioans with Disabilities	\$1,746	\$0	\$1,746
Total Health & Human Services	\$76,920,187	\$23,628	\$76,943,815
Justice & Corrections			
Attorney General	\$134,322	\$0	\$134,322
Public Defender	\$351,674	\$0	\$351,674
Public Safety	\$32,094	\$0	\$32,094
Rehabilitation & Correction	\$299,049	\$23,500	\$322,549
Youth Services	\$293,953	\$0	\$293,953
Total Justice & Corrections	\$1,111,092	\$23,500	\$1,134,592
Revenue Distribution			
Revenue Distribution	\$6,231,562	\$0	\$6,231,562
Total Revenue Distribution	\$6,231,562	\$0	\$6,231,562
Transportation & Infrastructure			
Highway Distributions to Local Governments	\$11,066,452	\$0	\$11,066,452
Public Safety	\$1,502	\$0	\$1,502
Public Works	\$0	\$1,330,000	\$1,330,000
Transportation	\$2,883,510	\$0	\$2,883,510
Total Transportation & Infrastructure	\$13,951,464	\$1,330,000	\$15,281,464
Total Darke County Spending	\$165,626,693	\$3,241,740	\$168,868,435



Defiance County

	County Seat Defiance		38,187	2022 Population
	Square Miles 414	\$47,310 2022 Per Capita Inco		2022 Per Capita Income
Ca	ategory	Subsidy	Capital	Total
COVID-19 Relief				
Development		\$5,987,320	Ş	\$0 \$5,987,320
Jobs and Family	Services	\$8,256	Ş	\$0 \$8,256
Office of Budge	t and Management	\$3,260,763	Ş	\$0 \$3,260,763
Ohio Facilities C Commission	onstruction	\$0	\$579,858 \$579	
Total COVID-19 Re	lief	\$9,256,339	\$579,85	\$9,836,197
Education				
Arts Council		\$18,313	C T	\$0 \$18,313
Education		\$38,343,657	c T	\$0 \$38,343,657
Higher Educatio	Higher Education		c T	\$0 \$500,696
Ohio Facilities C Commission	Ohio Facilities Construction Commission		\$12,72	10 \$12,710
Total Education		\$38,862,666	\$ 12,7 1	\$38,875,376
General Governme	ent			
Administrative S	Services	\$0	\$22	28 \$228
Agriculture	Agriculture			\$0 \$2,160,073
Bureau of Work	Bureau of Workers' Compensation			\$0 \$53,872
Commerce	Commerce		ç	\$0 \$129,582
Development		\$2,111,796		\$0 \$2,111,796
Environmental Protection		\$157,634	ç	\$0 \$157,634
Lake Erie Comm	Lake Erie Commission		c T	\$0 \$25,000
Natural Resources		\$1,005,410	\$633,38	\$1,638,792
Public Utilities C	Public Utilities Commission		c T	\$0 \$159,718
Secretary of Sta	te	\$41,692		\$0 \$41,692
Total General Gov	ernment	\$5,844,777	\$633,61	\$6,478,387

Defiance County			FY 2023
Category	Subsidy	Capital	Total
Health & Human Services			
Aging	\$297,795	\$0	\$297,795
Developmental Disabilities	\$1,800,879	\$39,545	\$1,840,424
Health	\$41,454	\$0	\$41,454
Jobs and Family Services	\$3,267,581	\$0	\$3,267,581
Medicaid	\$46,688,590	\$0	\$46,688,590
Mental Health and Addiction Services	\$2,625,621	\$0	\$2,625,621
Opportunities for Ohioans with Disabilities	\$474,952	\$0	\$474,952
Veterans' Services	\$1,000	\$0	\$1,000
Total Health & Human Services	\$55,197,872	\$39,545	\$55,237,417
Justice & Corrections			
Attorney General	\$79,938	\$0	\$79,938
Public Defender	\$268,803	\$0	\$268,803
Public Safety	\$179,490	\$0	\$179,490
Rehabilitation & Correction	\$529,468	\$0	\$529 <i>,</i> 468
Youth Services	\$66,907	\$0	\$66,907
Total Justice & Corrections	\$1,124,606	\$0	\$1,124,606
Revenue Distribution			
Revenue Distribution	\$4,675,216	\$0	\$4,675,216
Total Revenue Distribution	\$4,675,216	\$0	\$4,675,216
Transportation & Infrastructure			
Highway Distributions to Local Governments	\$8,448,564	\$0	\$8,448,564
Public Safety	\$1,326	\$0	\$1,326
Public Works	\$499,616	\$1,099,952	\$1,599,568
Transportation	\$2,874,402	\$0	\$2,874,402
Total Transportation & Infrastructure	\$11,823,908	\$1,099,952	\$12,923,860
Total Defiance County Spending	\$126,785,384	\$2,365,675	\$129,151,058
	+	+ =, = • • • , • • •	+===; ===;ee

|--|

Delaware County

			· · · ·	
	County Seat Delaware		226,296 202	22 Population
	Square Miles 450		\$88,871 202	22 Per Capita Income
C	Category	Subsidy	Capital	Total
COVID-19 Relief				
Development		\$9,372,432	\$0	\$9,372,432
Jobs and Family	y Services	\$1,321	\$0	\$1,321
Mental Health	and Addiction Services	\$183,200	\$0	\$183,200
Office of Budge	et and Management	\$16,307,870	\$0	\$16,307,870
Ohio Facilities (Commission	Construction	\$0	\$2,095,903 \$2,09	
Total COVID-19 R	elief	\$25,864,823	\$2,095,903	\$27,960,726
Education				
Arts Council		\$98,544	\$0	\$98,544
Education	Education		\$0	\$97,931,340
Higher Education	Higher Education		\$483,104	\$1,683,863
Ohio Facilities (Commission	Construction	\$0	\$799,181	\$799,181
Total Education	otal Education		\$1,282,285	\$100,512,928
General Governm	ent			
Adjutant Genei	ral	\$529	\$0	\$529
Administrative	Services	\$0	\$228	\$228
Agriculture	Agriculture		\$0	\$395,037
Bureau of Workers' Compensation		\$129,174	\$0	\$129,174
Commerce		\$189,168	\$0	\$189,168
Development		\$1,100,779	\$230,377	\$1,331,156
Environmental	Environmental Protection		\$0	\$299,516
Natural Resour	ces	\$4,760,065	\$4,627,987	\$9,388,052
Secretary of Sta	ate	\$463,498	\$0	\$463,498
Total General Gov	/ernment	\$7,337,766	\$4,858,592	\$12,196,358

Subsidy Sub	Capital \$0 \$128,841 \$0 \$0 \$0 \$0 \$0 \$0 \$0 \$128,841 \$128,841 \$0 \$0 \$0 \$128,841	Total \$579,761 \$6,499,978 \$12,965 \$12,965 \$278,395 \$4,572,828 \$157,017,256 \$1,833,990 \$416,065 \$5,363 \$171,216,601 \$419,176 \$1,694,564 \$501,138
\$6,371,137 \$12,965 \$278,395 \$4,572,828 \$157,017,256 \$1,833,990 \$416,065 \$5,363 \$171,087,760 \$1,694,564 \$501,138	\$128,841 \$0 \$0 \$0 \$0 \$0 \$0 \$0 \$128,841 \$0 \$128,841	\$6,499,978 \$12,965 \$278,395 \$4,572,828 \$157,017,256 \$1,833,990 \$416,065 \$5,365 \$171,216,601 \$419,176 \$1,694,564
\$6,371,137 \$12,965 \$278,395 \$4,572,828 \$157,017,256 \$1,833,990 \$416,065 \$5,363 \$171,087,760 \$1,694,564 \$501,138	\$128,841 \$0 \$0 \$0 \$0 \$0 \$0 \$0 \$128,841 \$0 \$128,841	\$6,499,978 \$12,965 \$278,395 \$4,572,828 \$157,017,256 \$1,833,990 \$416,065 \$5,363 \$171,216,601 \$419,176 \$1,694,564
\$12,965 \$278,395 \$4,572,828 \$157,017,256 \$1,833,990 \$416,065 \$5,363 \$171,087,760 \$1,694,564 \$501,138	 \$0 \$128,841 \$0 	\$12,965 \$278,395 \$4,572,828 \$157,017,256 \$1,833,990 \$416,065 \$5,363 \$171,216,601 \$419,176 \$1,694,564
\$278,395 \$4,572,828 \$157,017,256 \$1,833,990 \$416,065 \$5,363 \$171,087,760 \$1,694,564 \$501,138	\$0 \$0 \$0 \$0 \$0 \$0 \$0 \$128,841 \$128,841	\$278,395 \$4,572,828 \$157,017,256 \$1,833,990 \$416,065 \$5,363 \$171,216,601 \$419,176 \$1,694,564
\$4,572,828 \$157,017,256 \$1,833,990 \$416,065 \$5,363 \$171,087,760 \$1,694,564 \$501,138	\$0 \$0 \$0 \$0 \$0 \$128,841 \$0 \$0 \$0	\$4,572,828 \$157,017,256 \$1,833,990 \$416,065 \$5,363 \$171,216,601 \$419,176 \$1,694,564
\$157,017,256 \$1,833,990 \$416,065 \$5,363 \$171,087,760 \$17,687,760 \$1,694,564 \$501,138	\$0 \$0 \$0 \$0 \$128,841 \$0 \$0 \$0	\$157,017,256 \$1,833,990 \$416,065 \$5,363 \$171,216,601 \$419,176 \$1,694,564
\$1,833,990 \$416,065 \$5,363 \$171,087,760 \$1,694,564 \$501,138	\$0 \$0 \$128,841 \$0 \$0 \$0 \$0	\$1,833,990 \$416,065 \$5,363 \$171,216,601 \$419,176 \$1,694,564
\$416,065 \$5,363 \$171,087,760 \$419,176 \$1,694,564 \$501,138	\$0 \$0 \$128,841 \$0 \$0	\$416,065 \$5,363 \$171,216,60 1 \$419,176 \$1,694,564
\$5,363 \$171,087,760 \$419,176 \$1,694,564 \$501,138	\$0 \$128,841 \$0 \$0	\$5,363 \$171,216,60 \$419,176 \$1,694,564
\$171,087,760 \$419,176 \$1,694,564 \$501,138	\$128,841 \$0 \$0	\$171,216,60 \$419,176 \$1,694,564
\$419,176 \$1,694,564 \$501,138	\$0 \$0	\$419,176 \$1,694,564
\$1,694,564 \$501,138	\$0	\$1,694,564
\$1,694,564 \$501,138	\$0	\$1,694,564
\$1,694,564 \$501,138	\$0	\$1,694,564
\$501,138		
	\$0	\$501 <i>,</i> 138
\$340,484		
	\$0	\$340,484
\$830,434	\$0	\$830,43
\$3,785,796	\$0	\$3,785,79
\$23,620,868	\$0	\$23,620,868
		\$23,620,868
		. , ,
\$15,267,774	\$0	\$15,267,774
\$3,588	\$0	\$3 <i>,</i> 588
\$0	\$2,993,664	\$2,993,664
\$6,351,859	\$0	\$6,351,859
\$21,623,221	\$2,993,664	\$24,616,88
	\$3,588 \$0 \$6,351,859	\$23,620,868 \$0 \$15,267,774 \$0 \$3,588 \$0 \$3,588 \$0 \$6,351,859 \$0

	Erie County			FY 2023
	County Seat Sandusky		74,501 202	22 Population
	Square Miles 264			22 Per Capita Income
	itegory	Subsidy	Capital	Total
COVID-19 Relief		Subsidy	Capital	
Development		\$6,809,998	\$0	\$6,809,998
Jobs and Family	Services	\$23,037	\$0	\$23,037
, Natural Resourc		\$0	\$1,236	\$1,236
Office of Budget and Management		\$6,537,659	\$0	\$6,537,659
Ohio Facilities Construction Commission		\$0	\$1,708,626	\$1,708,626
otal COVID-19 Rel	lief	\$13,370,694	\$1,709,862	\$15,080,556
ducation				
Arts Council		\$52,424	\$0	\$52,424
Education		\$77,484,891	\$0	\$77,484,891
Higher Education	n	\$1,442,146	\$0	\$1,442,146
Ohio Facilities Co Commission	onstruction	\$0	\$155,892	\$155,892
Ohio History Connection		\$4,877	\$0	\$4,877
otal Education		\$78,984,338	\$155,892	\$79,140,230
General Governme	ent			
Agriculture		\$439,004	\$0	\$439,004
Bureau of Work	ers' Compensation	\$232,493	\$0	\$232,493
Commerce		\$269 <i>,</i> 633	\$0	\$269,633
Development		\$3,908,449	\$0	\$3,908,449
Environmental P	Protection	\$158,820	\$0	\$158,820
Natural Resourc	es	\$7,111,506	\$2,194,865	\$9,306,370
Secretary of Stat	te	\$34,920	\$0	\$34,920
otal General Gove	ernment	\$12,154,825	\$2,194,865	\$14,349,689

Erie County			FY 202
Category	Subsidy	Capital	Total
Health & Human Services		. 1	
Aging	\$595,593	\$0	\$595,593
Commission on Minority Health	\$8,368	\$0	\$8,368
Developmental Disabilities	\$2,319,739	\$0	\$2,319,739
Embalmers and Funeral Directors Board	\$1,800	\$0	\$1,800
Health	\$832,506	\$0	\$832,506
Jobs and Family Services	\$4,335,939	\$0	\$4,335,939
Medicaid	\$99,035,315	\$0	\$99,035,315
Mental Health and Addiction Services	\$1,552,819	\$50,000	\$1,602,819
Opportunities for Ohioans with Disabilities	\$372,856	\$0	\$372,856
Veterans' Services	\$7,837	\$1,719,785	\$1,727,622
Total Health & Human Services	\$109,062,772	\$1,769,785	\$110,832,55
Justice & Corrections	· ·		
Attorney General	\$266,396	\$0	\$266,396
Public Defender	\$1,014,162	\$0	\$1,014,162
Public Safety	\$120,843	\$0	\$120,843
Rehabilitation & Correction	\$647,924	\$0	\$647,924
Youth Services	\$2,122,582	\$0	\$2,122,582
Total Justice & Corrections	\$4,171,907	\$0	\$4,171,90
Revenue Distribution	, i	I.	
Revenue Distribution	\$9,903,643	\$0	\$9,903,643
Total Revenue Distribution	\$9,903,643	\$0	\$9,903,643
Transportation & Infrastructure	'		
Highway Distributions to Local Governments	\$10,047,595	\$0	\$10,047,59
Public Safety	\$3,257	\$0	\$3,257
Public Works	\$0	\$1,197,549	\$1,197,549
Transportation	\$3,043,929	\$0	\$3,043,929
Total Transportation & Infrastructure	\$13,094,781	\$1,197,549	\$14,292,330
- 		- ,	
Total Erie County Spending	\$240,742,960	\$7,027,953	\$247,770,910

|--|

Fairfield County

	County Seat Lancaster		162,898	2022 Population
	Square Miles 505		\$55,015	2022 Per Capita Income
C	Category	Subsidy	Capital	Total
COVID-19 Relief				
Development		\$8,556,800		\$0 \$8,556,800
Jobs and Family	y Services	\$11,142		\$0 \$11,142
Mental Health	and Addiction Services	\$412,000		\$0 \$412,000
Office of Budge	et and Management	\$8,605,265		\$0 \$8,605,265
Ohio Facilities Construction Commission		\$0	\$2,744,0	\$2,744,000
Total COVID-19 R	elief	\$17,585,207	\$2,744,0	00 \$20,329,207
Education				
Arts Council		\$99,023	:	\$0 \$99,023
Education		\$147,740,231		\$0 \$147,740,231
Higher Education	Higher Education		\$1,810,1	57 \$2,422,122
Ohio Facilities Construction Commission		\$0	\$6,566,7	\$6,566,726
Ohio History Co	Ohio History Connection			\$0 \$31,488
otal Education		\$148,482,708	\$8,376,8	\$156,859,590
General Governm	ent			
Adjutant Gener	ral	\$1,377		\$0 \$1,377
Administrative	Services	\$0	\$412,1	06 \$412,106
Agriculture		\$328,572	\$270,6	56 \$599,228
Bureau of Workers' Compensation		\$266,093		\$0 \$266,093
Commerce		\$171,200		\$0 \$171,200
Development		\$31,031,972		\$0 \$31,031,972
Environmental	Protection	\$41,587		\$0 \$41,587
Natural Resour	ces	\$282,075	\$138,8	67 \$420,942
Secretary of Sta	ate	\$77,073		\$0 \$77,073
Total General Gov	/ernment	\$32,199,949	\$821,6	\$33,021,578

Catagen	Subsidy	Capital	Total
Category	Subsidy	Capital	Total
Health & Human Services	to o-o	40	to
Aging	\$647,970	\$0	\$647,970
Developmental Disabilities	\$5,401,372	\$0	\$5,401,372
Embalmers and Funeral Directors Board	\$1,750	\$0	\$1,750
Health	\$597,499	\$0	\$597,499
Jobs and Family Services	\$9,099,715	\$0	\$9,099,71
Medicaid	\$246,062,775	\$0	\$246,062,77
Mental Health and Addiction Services	\$1,514,838	\$0	\$1,514,83
Opportunities for Ohioans with Disabilities	\$112,582	\$0	\$112,58
Veterans' Services	\$8,082	\$0	\$8,08
Fotal Health & Human Services	\$263,446,583	\$0	\$263,446,58
lustice & Corrections	1	·	
Î	6220.010	\$0	¢220.01
Attorney General	\$328,918		\$328,91
Judiciary/Supreme Court	\$7,009	\$0	\$7,00
Public Defender	\$1,168,856	\$0	\$1,168,85
Public Safety	\$3,330,810	\$0	\$3,330,81
Rehabilitation & Correction	\$656,648	\$3,942,172	\$4,598,82
Youth Services	\$1,124,211	\$59,298	\$1,183,50
otal Justice & Corrections	\$6,616,452	\$4,001,470	\$10,617,92
Revenue Distribution			
Revenue Distribution	\$17,624,461	\$0	\$17,624,46
Total Revenue Distribution	\$17,624,461	\$0	\$17,624,46
Fransportation & Infrastructure	,	I	
Highway Distributions to Local Governments	\$14,183,960	\$0	\$14,183,96
Public Safety	\$8,021	\$0	\$8,02
Public Works	\$592,217	\$1,054,976	\$1,647,19
Transportation	\$7,253,518	\$0	\$7,253,51
Total Transportation & Infrastructure	\$22,037,716	\$1,054,976	\$23,092,69
Total Fairfield County Spending	\$507,993,076	\$16,998,958	\$524,992,03

Fayette County

	County Seat Wash	nington Court House	28,839	2022 Population
	Square Miles 406		\$47,012	2022 Per Capita Income
C	Category	Subsidy	Capital	Total
COVID-19 Relief				
Development		\$7,639,212	Ş	\$0 \$7,639,212
Jobs and Family	y Services	\$18,987	Ş	\$0 \$18,987
Office of Budge	et and Management	\$3,132,240	Ş	\$0 \$3,132,240
Ohio Facilities Construction Commission		\$0	\$600,00	\$600,000
Total COVID-19 R	elief	\$10,790,439	\$600,00	00 \$11,390,439
Education				
Arts Council	Arts Council		Ş	\$0 \$1,000
Education	Education		Ş	\$0 \$30,914,437
Ohio Facilities Construction Commission		\$0	\$288,68	\$288,685
Total Education		\$30,915,437	\$288,68	\$31,204,122
General Governm	ent			
Agriculture		\$254,708	\$382,38	30 \$637,088
Bureau of Workers' Compensation		\$96,142	ç	\$96,142
Commerce		\$47,825		\$0 \$47,825
Development		\$1,647,775	, c	\$0 \$1,647,775
Environmental	Environmental Protection		C. T	\$0 \$15,827
Natural Resources		\$75,987	\$85,36	55 \$161,352
Secretary of State		\$24,703	9	\$0 \$24,703
Total General Gov	vernment	\$2,162,967	\$467,74	\$2,630,712

Fayette County			FY 202
Category	Subsidy	Capital	Total
Health & Human Services			
Aging	\$153,466	\$0	\$153,466
Developmental Disabilities	\$277,050	\$338,660	\$615,710
Embalmers and Funeral Directors Board	\$750	\$0	\$750
Health	\$531,211	\$0	\$531,212
Jobs and Family Services	\$2,618,896	\$0	\$2,618,890
Medicaid	\$61,769,044	\$0	\$61,769,044
Mental Health and Addiction Services	\$27,206	\$0	\$27,200
Opportunities for Ohioans with Disabilities	\$28,235	\$0	\$28,23
Total Health & Human Services	\$65,405,858	\$338,660	\$65,744,51
Justice & Corrections	·		
	652.274	ćo	¢50.07
Attorney General	\$53,271	\$0	\$53,27
Public Defender	\$218,954	\$0	\$218,95
Public Safety	\$2,929	\$0	\$2,92
Rehabilitation & Correction	\$753 <i>,</i> 678	\$0	\$753,673
Youth Services	\$75,028	\$0	\$75,02
Total Justice & Corrections	\$1,103,860	\$0	\$1,103,86
Revenue Distribution			
Revenue Distribution	\$3,122,575	\$0	\$3,122,57
Total Revenue Distribution	\$3,122,575	\$0	\$3,122,57
		1	
Transportation & Infrastructure	1	ĺ	
Highway Distributions to Local Governments	\$7,354,543	\$0	\$7,354,543
Public Safety	\$1,905	\$0	\$1,90
Public Works	\$0	\$535,871	\$535,873
Transportation	\$4,064,938	\$0	\$4,064,93
Total Transportation & Infrastructure	\$11,421,386	\$535,871	\$11,957,25
Total Fayette County Spending	\$124,922,522	\$2,230,961	\$127,153,48

Ohio Legislative Service Commission

Franklin Co	Franklin County		FY 2023	
County Seat Colum	bus	1,321,820 202	2 Population	
Square Miles 542		\$59,473 202	2 Per Capita Income	
Category	Subsidy	Capital	Total	
COVID-19 Relief				
Development	\$28,310,377	\$0	\$28,310,377	
Expositions Commission	\$2,358,716	\$0	\$2,358,716	
Jobs and Family Services	\$45,000,000	\$0	\$45,000,000	
Mental Health and Addiction Service	s \$1,860,400	\$0	\$1,860,400	
Natural Resources	\$0	\$509,557	\$509,557	
Office of Budget and Management	\$53,926,735	\$0	\$53,926,735	
Ohio Facilities Construction Commission	\$0	\$11,476,336	\$11,476,336	
Total COVID-19 Relief	\$131,456,228	\$11,985,893	\$143,442,121	
Education				
Arts Council	\$3,381,046	\$0	\$3,381,046	
Broadcast Educational Media Commission	\$2,918,051	\$109,906	\$3,027,957	
Education	\$1,346,534,986	\$0	\$1,346,534,986	
Higher Education	\$632,173,076	\$35,933,066	\$668,106,142	
Library Board	\$180,000	\$0	\$180,000	
Ohio Facilities Construction Commission	\$0	\$15,178,506	\$15,178,506	
COMMISSION		\$0	\$9,069,024	
Ohio History Connection	\$9,069,024	ΨŪ		
	\$9,069,024 \$50	\$101,434	\$101,484	
Ohio History Connection			\$101,484 \$400,220	

Category	Subsidy	Capital	FY 202 Total
	Subsidy	Сарна	TOLAI
neral Government	CADE 544	ćo	
Accountancy Board	\$425,511	\$0	\$425,51
Adjutant General	\$20,844	\$0	\$20,84
Administrative Services	\$0	\$25,266,197	\$25,266,19
Agriculture	\$1,853,700	\$0	\$1,853,70
Air Quality Development Authority	\$5,541	\$0	\$5,54
Architects Board	\$700	\$0	\$70
Bureau of Workers' Compensation	\$3,003,342	\$0	\$3,003,34
Capitol Square Review & Advisory Board	\$0	\$934,756	\$934,75
Commerce	\$1,974,162	\$0	\$1,974,16
Commission on Hispanic & Latino Affairs	\$96,365	\$0	\$96,36
Development	\$84,330,328	\$1,301,630	\$85,631,95
Environmental Protection	\$908,630	\$0	\$908,63
Expositions Commission	\$362,650	\$3,670,500	\$4,033,15
Lake Erie Commission	\$126,684	\$0	\$126,68
Natural Resources	\$6,836,646	\$20,206,265	\$27,042,91
Secretary of State	\$1,693,223	\$0	\$1,693,22
al General Government	\$101,638,326	\$51,379,348	\$153,017,67
alth & Human Services			
Aging	\$5,805,411	\$108,056	\$5,913,46
Commission on Minority Health	\$419,693	\$0	\$419,69
Developmental Disabilities	\$145,279,212	\$1,193,803	\$146,473,01
Health	\$23,699,234	\$0	\$23,699,23
Jobs and Family Services	\$138,326,461	\$0	\$138,326,46
Medicaid	\$2,826,278,802	\$0	\$2,826,278,80
Mental Health and Addiction Services	\$17,687,063	\$27,133,148	\$44,820,21
Nursing Board	\$174,763	\$0	\$174,76
Opportunities for Ohioans with Disabilities	\$4,407,708	\$0	\$4,407,70
Veterans' Services	\$777,920	\$0	\$777,92

Franklin County			FY 2023
Category	Subsidy	Capital	Total
Justice & Corrections			
Adjutant General	\$8,259	\$317,542	\$325,801
Attorney General	\$3,603,647	\$0	\$3,603,647
Judiciary/Supreme Court	\$1,949,373	\$355,470	\$2,304,843
Public Defender	\$29,084,768	\$0	\$29,084,768
Public Safety	\$2,638,163	\$2,123,477	\$4,761,640
Rehabilitation & Correction	\$13,517,432	\$17,018,301	\$30,535,733
Youth Services	\$2,297,937	\$0	\$2,297,937
Total Justice & Corrections	\$53,099,579	\$19,814,790	\$72,914,369
Revenue Distribution		·	
Revenue Distribution	\$184,268,262	\$0	\$184,268,262
Total Revenue Distribution	\$184,268,262	\$0	\$184,268,262
Transportation & Infrastructure			
Highway Distributions to Local Governments	\$96,972,310	\$0	\$96,972,310
Public Safety	\$67,776	\$0	\$67,776
Public Works	\$6,725,017	\$23,940,751	\$30,665,768
Transportation	\$93,552,063	\$0	\$93,552,063
Total Transportation & Infrastructure	\$197,317,166	\$23,940,751	\$221,257,917
Total Franklin County Spending	\$5,824,892,061	\$187,278,921	\$6,012,170,980

Fulton Count	y
--------------	---

	County Seat	Wauseon		42,171	2022 Population
	Square Miles	407		\$52,808	2022 Per Capita Income
C	Category		Subsidy	Capital	Total
COVID-19 Relief				-	
Development			\$3,493,649		\$0 \$3,493,649
Jobs and Family	y Services		\$43,841		\$0 \$43,841
Natural Resour	ces		\$0	\$49,7	\$49,702
Office of Budge	et and Managem	nent	\$5,627,137		\$0 \$5,627,137
Ohio Facilities (Commission	Construction		\$0	\$1,762,7	\$1,762,741
Total COVID-19 Re	elief		\$9,164,627	\$1,812,4	43 \$10,977,070
Education					
Arts Council			\$5,000		\$0 \$5,000
Education			\$71,405,893		\$0 \$71,405,893
Higher Education	on		\$12,908,325		\$0 \$12,908,325
Total Education			\$84,319,218		\$0 \$84,319,218
General Governm	ent				
Administrative	Services		\$0	\$4	56 \$456
Agriculture			\$1,626,796	\$325,6	\$40 \$1,952,436
Bureau of Worl	kers' Compensa	tion	\$186,223		\$0 \$186,223
Commerce			\$118,031		\$0 \$118,031
Development			\$1,000,624		\$0 \$1,000,624
Environmental	Protection		\$65,080		\$0 \$65,080
Natural Resour	ces		\$648,030	\$1,513,1	18 \$2,161,148
Secretary of Sta	ate		\$2,805		\$0 \$2,805
Total General Gov	vernment		\$3,647,589	\$1,839,2	14 \$5,486,803

Fulton County			FY 2023
Category	Subsidy	Capital	Total
Health & Human Services			
Aging	\$311,647	\$0	\$311,647
Developmental Disabilities	\$1,092,242	\$0	\$1,092,242
Health	\$273,162	\$0	\$273,162
Jobs and Family Services	\$2,360,236	\$0	\$2,360,236
Medicaid	\$44,422,238	\$0	\$44,422,238
Mental Health and Addiction Services	\$3 <i>,</i> 385	\$0	\$3 <i>,</i> 385
Opportunities for Ohioans with Disabilities	\$36,474	\$0	\$36,474
Veterans' Services	\$870	\$0	\$870
Total Health & Human Services	\$48,500,254	\$0	\$48,500,254
Justice & Corrections			
Attorney General	\$120,154	\$0	\$120,154
Public Defender	\$189,001	\$0	\$189,001
Public Safety	\$17,287	\$0	\$17,287
Rehabilitation & Correction	\$50,000	\$0	\$50 <i>,</i> 000
Youth Services	\$125,249	\$0	\$125,249
Total Justice & Corrections	\$501,691	\$0	\$501,691
Revenue Distribution			
Revenue Distribution	\$5,250,915	\$0	\$5,250,915
Total Revenue Distribution	\$5,250,915	\$0	\$5,250,915
Transportation & Infrastructure			
Highway Distributions to Local Governments	\$8,813,941	\$0	\$8,813,941
Public Safety	\$728	\$0	\$728
Public Works	\$275,000	\$1,223,750	\$1,498,750
Transportation	\$1,968,147	\$0	\$1,968,147
Total Transportation & Infrastructure	\$11,057,816	\$1,223,750	\$12,281,566
Total Fulton County Spending	\$162,442,110	\$4,875,407	\$167,317,518
rotari attori county spending	₽±0≤,┭┭≤,±±0	᠈᠈᠈᠇ᡕ	10,116,116

Gallia County

	County Seat Gallipolis		29,068 20	022 Population
	Square Miles 445		\$46,079 20	022 Per Capita Income
С	Category	Subsidy	Capital	Total
COVID-19 Relief				·
Development		\$4,403,293	\$(\$4,403,293
Jobs and Family	y Services	\$41,660	\$0	\$41,660
Mental Health	and Addiction Services	\$112,000	\$(\$112,000
Office of Budge	et and Management	\$2,586,545	\$0	\$2,586,545
Ohio Facilities (Commission	Construction	\$0	\$639,890	\$639,890
Total COVID-19 Re	elief	\$7,143,498	\$639,890	\$7,783,388
Education				
Arts Council		\$18,102	\$(\$18,102
Education		\$38,754,820	\$0	\$38,754,820
Higher Education	on	\$7,270,379	\$734,037	\$8,004,416
Ohio Facilities (Commission	Construction	\$0	\$401,326	\$401,326
Ohio History Co	onnection	\$14,830	\$0	\$14,830
Total Education		\$46,058,131	\$1,135,363	\$47,193,494
General Governm	ent			
Agriculture		\$176,901	\$300,000	\$476,901
Bureau of Worl	kers' Compensation	\$118,849	\$0	\$118,849
Commerce		\$54,445	\$0	\$54,445
Development		\$2,570,722	\$0	\$2,570,722
Environmental	Protection	\$51,569	\$0	\$51,569
Natural Resour	ces	\$4,930	\$54,444	\$59,374
Secretary of Sta	ate	\$105,437	\$0	\$105,437
Total General Gov	vernment	\$3,082,853	\$354,444	\$3,437,297

Category	Subsidy	Capital	Total
Health & Human Services	Subsidy	Capital	TOtal
Aging	\$784,248	\$0	\$784,248
Developmental Disabilities	\$2,856,229	\$2,232,622	\$5,088,851
Embalmers and Funeral Directors Board	\$4,995	\$0	\$4,995
Health	\$370,581	\$0	\$370,581
Jobs and Family Services	\$3,909,175	\$0	\$3,909,175
Medicaid	\$94,608,142	\$0	\$94,608,142
Mental Health and Addiction Services	\$1,707,703	\$526,428	\$2,234,132
Opportunities for Ohioans with Disabilities	\$12,300	\$0	\$12,300
Total Health & Human Services	\$104,253,373	\$2,759,050	\$107,012,423
Justice & Corrections		I	
Attorney General	\$151,981	\$0	\$151,983
Judiciary/Supreme Court	\$21,025	\$0	\$21,02
Public Defender	\$338,370	\$0	\$338,370
Public Safety	\$1,665,506	\$0	\$1,665,500
Rehabilitation & Correction	\$275,076	\$5,500,000	\$5,775,07
Youth Services	\$321,943	\$0	\$321,943
Total Justice & Corrections	\$2,773,901	\$5,500,000	\$8,273,90
	+ - , ,		, _, , _, _, _, _, _, _, _, _, _, _, _
Revenue Distribution	\$2,909,074	\$0	¢2,000,07
Revenue Distribution		· · · · · · · · · · · · · · · · · · ·	\$2,909,074
Total Revenue Distribution	\$2,909,074	\$0	\$2,909,074
Transportation & Infrastructure			
Highway Distributions to Local Governments	\$7,726,016	\$0	\$7,726,010
Public Safety	\$1,365	\$0	\$1,365
Public Works	\$0	\$1,430,626	\$1,430,620
Transportation	\$2,458,246	\$0	\$2,458,246
Total Transportation & Infrastructure	\$10,185,627	\$1,430,626	\$11,616,25
	1		

Geauga County

	County Seat Chardon		95,469 2022 P	opulation
	Square Miles 412		\$83,249 2022 P	er Capita Income
C	ategory	Subsidy	Capital	Total
COVID-19 Relief				
Development		\$462,749	\$0	\$462,749
Jobs and Family	y Services	\$17,185	\$0	\$17,185
Natural Resour	ces	\$0	\$49,757	\$49,757
Office of Budge	et and Management	\$7,424,642	\$0	\$7,424,642
Ohio Facilities (Commission	Construction	\$0	\$1,104,024	\$1,104,024
Total COVID-19 Re	elief	\$7,904,576	\$1,153,781	\$9,058,357
Education				
Arts Council		\$43,013	\$0	\$43,013
Education		\$45,768,798	\$0	\$45,768,798
Higher Educatio	on	\$0	\$711,085	\$711,085
Total Education		\$45,811,811	\$711,085	\$46,522,896
General Governm	ent			
Administrative	Services	\$0	\$228	\$228
Agriculture		\$276,850	\$250,000	\$526,850
Architects Boar	ď	\$200	\$0	\$200
Bureau of Worl	kers' Compensation	\$171,559	\$0	\$171,559
Commerce		\$125,627	\$0	\$125,627
Development		\$1,117,467	\$0	\$1,117,467
Environmental	Protection	\$230,384	\$0	\$230,384
Natural Resource	ces	\$0	\$2,775,628	\$2,775,628
Secretary of Sta	ate	\$124,194	\$0	\$124,194
Total General Gov	vernment	\$2,046,281	\$3,025,856	\$5,072,137

Geauga County			FY 2023
Category	Subsidy	Capital	Total
Health & Human Services			
Aging	\$855,489	\$0	\$855,489
Developmental Disabilities	\$1,168,645	\$0	\$1,168,645
Embalmers and Funeral Directors Board	\$2,000	\$0	\$2,000
Health	\$155,659	\$0	\$155,659
Jobs and Family Services	\$2,491,140	\$0	\$2,491,140
Medicaid	\$73,413,880	\$0	\$73,413,880
Mental Health and Addiction Services	\$1,079,335	\$0	\$1,079,335
Opportunities for Ohioans with Disabilities	\$78,252	\$0	\$78,252
Veterans' Services	\$4,935	\$0	\$4 <i>,</i> 935
Total Health & Human Services Justice & Corrections	\$79,249,335	\$0	\$79,249,33
Attorney General	\$201,747	\$0	\$201,747
Public Defender	\$696,829	\$0	\$696,829
Public Safety	\$50,443	\$0	\$50,443
Rehabilitation & Correction	\$321,882	\$0	\$321,882
Youth Services	\$250,779	\$0	\$250,779
Total Justice & Corrections	\$1,521,680	\$0	\$1,521,68
Revenue Distribution		1	
Revenue Distribution	\$15,891,619	\$0	\$15,891,619
Total Revenue Distribution	\$15,891,619	\$0	\$15,891,619
Transportation & Infrastructure			
Highway Distributions to Local Governments	\$10,539,092	\$0	\$10,539,092
Public Safety	\$2,639	\$0	\$2,639
Public Works	\$0	\$500,000	\$500,000
Transportation	\$13,058,113	\$0	\$13,058,113
Total Transportation & Infrastructure	\$23,599,844	\$500,000	\$24,099,844
Total Geauga County Spending	\$176,025,146	\$5,390,722	\$181,415,868

Greene County

	County Seat Xenia		168,456 2022 P	opulation
	Square Miles 413		\$61,013 2022 P	er Capita Income
C	ategory	Subsidy	Capital	Total
COVID-19 Relief				
Development		\$235,883	\$0	\$235,88
Jobs and Family	/ Services	\$37,658	\$0	\$37,65
Office of Budge	t and Management	\$8,948,941	\$0	\$8,948,94
Ohio Facilities C Commission	Construction	\$0	\$1,690,952	\$1,690,95
Fotal COVID-19 Re	elief	\$9,222,482	\$1,690,952	\$10,913,434
Education				
Arts Council		\$50,272	\$0	\$50,27
Broadcast Educ Commission	ational Media	\$61,839	\$264,785	\$326,62
Education		\$101,540,960	\$0	\$101,540,96
Higher Education	on	\$117,124,599	\$10,461,527	\$127,586,12
Ohio Facilities (Commission	Construction	\$0	\$7,429,806	\$7,429,80
Ohio History Co	onnection	\$598,286	\$0	\$598,28
Total Education		\$219,375,956	\$18,156,118	\$237,532,07
General Governm	ent			
Administrative	Services	\$0	\$5,650	\$5 <i>,</i> 65
Agriculture		\$274,301	\$0	\$274,30
Bureau of Worl	kers' Compensation	\$110,832	\$0	\$110,83
Commerce		\$274,413	\$0	\$274,41
Development		\$609,886	\$0	\$609,88
Environmental	Protection	\$56,459	\$0	\$56,45
Natural Resour	ces	\$317,250	\$13,441,212	\$13,758,46
Secretary of Sta	ate	\$163,061	\$0	\$163,06
Total General Gov	ernment	\$1,806,202	\$13,446,862	\$15,253,06

Greene County			FY 202
Category	Subsidy	Capital	Total
Health & Human Services	1		
Aging	\$1,002,164	\$0	\$1,002,16
Developmental Disabilities	\$6,274,529	\$0	\$6,274,52
Embalmers and Funeral Directors Board	\$4,350	\$0	\$4,35
Health	\$914,779	\$0	\$914,77
Jobs and Family Services	\$7,376,204	\$0	\$7,376,20
Medicaid	\$191,437,867	\$0	\$191,437,86
Mental Health and Addiction Services	\$1,194,145	\$0	\$1,194,14
Opportunities for Ohioans with Disabilities	\$170,858	\$0	\$170,85
Veterans' Services	\$11,807	\$0	\$11,80
Total Health & Human Services	\$208,386,703	\$0	\$208,386,70
	I	I	
lustice & Corrections	¢ 400 022	ćo	<u> </u>
Attorney General	\$496,833	\$0	\$496,83
Judiciary/Supreme Court	\$3,035	\$0	\$3,03
Public Defender	\$1,223,276	\$0	\$1,223,27
Public Safety	\$447,446	\$0	\$447,44
Rehabilitation & Correction	\$1,160,768	\$0	\$1,160,76
Youth Services	\$2,341,042	\$0	\$2,341,04
Total Justice & Corrections	\$5,672,400	\$0	\$5,672,40
Revenue Distribution			
Revenue Distribution	\$24,641,435	\$0	\$24,641,43
Fotal Revenue Distribution	\$24,641,435	\$0	\$24,641,43
Transportation & Infrastructure			
Highway Distributions to Local Governments	\$15,803,657	\$0	\$15,803,65
Public Safety	\$6,182	\$0	\$6,18
Transportation	\$5,181,103	\$0	\$5,181,10
Total Transportation & Infrastructure	\$20,990,942	\$0	\$20,990,94
Total Greene County Spending	\$490,096,120	\$33,293,932	\$523,390,05

Guernsey County

	County Seat	ambridge		38,098	2022 Population
	Square Miles 5	29		\$47,686	2022 Per Capita Income
Category			Subsidy	Capital	Total
COVID-19 Relief					
Development			\$256,076		\$0 \$256,076
Jobs and Family	Jobs and Family Services		\$16,050		\$0 \$16,050
Office of Budge	et and Managem	ent	\$2,789,107		\$0 \$2,789,107
Ohio Facilities Construction Commission			\$0	\$561,5	35 \$561,535
Total COVID-19 Relief			\$3,061,233	\$561,5	35 \$3,622,768
Education					
Arts Council			\$7,690		\$0 \$7,690
Education			\$36,502,412		\$0 \$36,502,412
Ohio Facilities Construction Commission			\$0	\$899,9	03 \$899,903
otal Education			\$36,510,102	\$899,9	03 \$37,410,005
General Governm	ent				
Agriculture			\$82,535	\$300,0	00 \$382,535
Bureau of Worl	kers' Compensat	on	\$67,937		\$0 \$67,937
Commerce			\$68,120		\$0 \$68,120
Development			\$804,789		\$0 \$804,789
Environmental	Environmental Protection		\$47,484		\$0 \$47,484
Natural Resour	ces		\$477,801	\$6,953,8	75 \$7,431,676
Secretary of Sta	ate		\$7,602		\$0 \$7,602
Total General Gov	vernment		\$1,556,268	\$7,253,8	75 \$8,810,143

Guernsey County			FY 202;
Category	Subsidy	Capital	Total
Health & Human Services			
Aging	\$533,448	\$0	\$533,448
Developmental Disabilities	\$607,725	\$141,279	\$749,005
Health	\$122,336	\$0	\$122 <i>,</i> 336
Jobs and Family Services	\$4,241,938	\$0	\$4,241,938
Medicaid	\$86,957,145	\$0	\$86,957,145
Mental Health and Addiction Services	\$5,841	\$0	\$5,841
Opportunities for Ohioans with Disabilities	\$106,805	\$0	\$106,805
Veterans' Services	\$2,168	\$0	\$2,168
Total Health & Human Services	\$92,577,406	\$141,279	\$92,718,686
	1	I	
Justice & Corrections	¢261.060	ćo	¢264.060
Attorney General	\$261,969	\$0	\$261,969
Judiciary/Supreme Court	\$150,000	\$0	\$150,000
Public Defender	\$668,791	\$0	\$668,793
Public Safety	\$285,427	\$0	\$285,427
Rehabilitation & Correction	\$280,684	\$0	\$280,684
Youth Services	\$307,722	\$0	\$307,722
Total Justice & Corrections	\$1,954,593	\$0	\$1,954,593
Revenue Distribution			
Revenue Distribution	\$4,311,786	\$0	\$4,311,786
Total Revenue Distribution	\$4,311,786	\$0	\$4,311,786
Transportation & Infrastructure			.,-,-
Highway Distributions to Local Governments	\$9,129,805	\$0	\$9,129,805
Public Safety	\$1,781	\$0	\$1,781
Public Works	\$0	\$1,082,021	\$1,082,021
Transportation	\$4,315,481	\$0	\$4,315,481
Total Transportation & Infrastructure	\$13,447,067	\$1,082,021	\$14,529,08
Total Guernsey County Spending	\$153,418,455	\$9,938,613	\$163,357,068



Hamilton County

	County Seat Cincinnati		825.037	2022 Population	
	Square Miles 414			2022 Per Capita Income	
	Square Miles 414	Subsidy			
	Category		Capital	Total	
COVID-19 Relief					
Development	Development			\$0 \$33,347,484	
Jobs and Family	y Services	\$16	:	\$0 \$16	
Mental Health	Mental Health and Addiction Services			\$0 \$69,600	
Office of Budge	Office of Budget and Management		:	\$0 \$51,380,224	
Ohio Facilities (Commission	Ohio Facilities Construction Commission		\$12,529,3	\$12,529,338	
Total COVID-19 R	Total COVID-19 Relief		\$12,529,3	\$97,326,662	
Education					
Arts Council				\$0 \$2,839,795	
Broadcast Educ Commission	Broadcast Educational Media Commission		\$395,4	20 \$982,347	
Education	Education			\$0 \$690,132,548	
Higher Education	Higher Education		\$10,873,6	\$300,507,941	
Library Board	Library Board			\$0 \$120,000	
Ohio Facilities (Commission	Ohio Facilities Construction Commission		\$12,189,04	\$12,189,042	
Ohio History Co	onnection	\$551,825		\$0 \$551,825	
Total Education					

Category			FY 202
	Subsidy	Capital	Total
neral Government			
Accountancy Board	\$11,488	\$0	\$11,488
Adjutant General	\$2,107,139	\$0	\$2,107,139
Agriculture	\$293,179	\$0	\$293,179
Architects Board	\$1,000	\$0	\$1,000
Bureau of Workers' Compensation	\$1,706,743	\$0	\$1,706,74
Commerce	\$2,292,472	\$0	\$2,292,47
Commission on Hispanic & Latino Affairs	\$122,003	\$0	\$122,00
Development	\$34,660,629	\$482,486	\$35,143,11
Environmental Protection	\$2,923,085	\$0	\$2,923,08
Natural Resources	\$390,286	\$3,957,649	\$4,347,93
Public Utilities Commission	\$157,137	\$0	\$157,13
Secretary of State	\$1,540,651	\$0	\$1,540,65
tal General Government	\$46,205,812	\$4,440,135	\$50,645,94
alth & Human Services			
Aging	\$5,118,484	\$0	\$5,118,48
Commission on Minority Health	·		
	\$305,996	\$0	\$305,99
-	\$305,996 \$47,129,796	\$0 \$958,319	
Developmental Disabilities Embalmers and Funeral Directors Board			\$48,088,11
Developmental Disabilities Embalmers and Funeral Directors	\$47,129,796	\$958,319	\$48,088,11 \$9,38
Developmental Disabilities Embalmers and Funeral Directors Board	\$47,129,796 \$9,385	\$958,319 \$0	\$48,088,11 \$9,38 \$13,849,38
Developmental Disabilities Embalmers and Funeral Directors Board Health	\$47,129,796 \$9,385 \$13,849,383	\$958,319 \$0 \$0	\$48,088,11 \$9,38 \$13,849,38 \$72,154,65
Developmental Disabilities Embalmers and Funeral Directors Board Health Jobs and Family Services	\$47,129,796 \$9,385 \$13,849,383 \$72,154,656	\$958,319 \$0 \$0 \$0	\$48,088,11 \$9,38 \$13,849,38 \$72,154,65 \$1,602,433,32
Developmental Disabilities Embalmers and Funeral Directors Board Health Jobs and Family Services Medicaid	\$47,129,796 \$9,385 \$13,849,383 \$72,154,656 \$1,602,433,329	\$958,319 \$0 \$0 \$0 \$0 \$0	\$48,088,11 \$9,38 \$13,849,38 \$72,154,65 \$1,602,433,32 \$13,255,13
Developmental Disabilities Embalmers and Funeral Directors Board Health Jobs and Family Services Medicaid Mental Health and Addiction Services	\$47,129,796 \$9,385 \$13,849,383 \$72,154,656 \$1,602,433,329 \$8,601,871	\$958,319 \$ \$0 \$ \$0 \$ \$0 \$ \$0 \$ \$4,653,260 \$	\$48,088,11 \$9,38 \$13,849,38 \$72,154,65 \$1,602,433,32 \$13,255,13 \$343,38
Developmental Disabilities Embalmers and Funeral Directors Board Health Jobs and Family Services Medicaid Mental Health and Addiction Services Nursing Board Opportunities for Ohioans with	\$47,129,796 \$9,385 \$13,849,383 \$72,154,656 \$1,602,433,329 \$8,601,871 \$343,386	\$958,319 \$0 \$0 \$0 \$0 \$4,653,260 \$0	\$305,99 \$48,088,11 \$9,38 \$13,849,38 \$72,154,65 \$1,602,433,32 \$13,255,13 \$343,38 \$3,245,62 \$15,39

Hamilton County			FY 2023
Category	Subsidy	Capital	Total
Justice & Corrections			
Adjutant General	\$1,135	\$118,742	\$119,877
Attorney General	\$1,378,379	\$0	\$1,378,379
Judiciary/Supreme Court	\$89,119	\$0	\$89,119
Public Defender	\$23,542,156	\$0	\$23,542,156
Public Safety	\$2,080,332	\$0	\$2,080,332
Rehabilitation & Correction	\$12,791,772	\$2,612,941	\$15,404,713
Youth Services	\$4,292,700	\$0	\$4,292,700
Total Justice & Corrections	\$44,175,593	\$2,731,683	\$46,907,276
Revenue Distribution			
Revenue Distribution	\$149,748,595	\$0	\$149,748,595
Total Revenue Distribution	\$149,748,595	\$0	\$149,748,595
Transportation & Infrastructure			
Highway Distributions to Local Governments	\$52,601,949	\$0	\$52,601,949
Public Safety	\$61,893	\$0	\$61,893
Public Works	\$3,664,724	\$17,962,810	\$21,627,534
Transportation	\$49,784,861	\$0	\$49,784,861
Total Transportation & Infrastructure	\$106,113,427	\$17,962,810	\$124,076,237
Total Hamilton County Spending	\$3,168,113,481	\$66,733,611	\$3,234,847,097

|--|

Hancock County

	County Seat Findlay		74,861	2022 Population
	Square Miles 532		\$56,761	2022 Per Capita Income
C	Category		Capital	Total
COVID-19 Relief				
Development	Development		ç	\$0 \$9,657,270
Jobs and Family	Jobs and Family Services		Ş	\$68,290
Mental Health	and Addiction Services	\$90,400	Ş	\$90,400
Office of Budge	et and Management	\$7,933,592	Ş	\$0 \$7,933,592
Ohio Facilities (Commission	Construction	\$0	\$2,445,22	\$2,445,221
Total COVID-19 R	otal COVID-19 Relief		\$2,445,22	\$20,194,773
Education				
Arts Council		\$44,391	C T	\$0 \$44,391
Education		\$65,660,902		\$0 \$65,660,902
Higher Education		\$797,292	Ċ	\$0 \$797,292
Ohio Facilities Construction Commission		\$0	\$10,093,19	\$10,093,195
otal Education		\$66,502,585	\$10,093,19	95 \$76,595,780
General Governm	ent			'
Administrative	Services	\$0	\$1,13	30 \$1,130
Agriculture		\$3,705,144	C T	\$0 \$3,705,144
Bureau of Worl	kers' Compensation	\$54,186	C T	\$0 \$54,186
Commerce	Commerce		C T	\$0 \$124,028
Development		\$4,193,523	C T	\$0 \$4,193,523
Environmental Protection		\$106,922	(,	\$0 \$106,922
Natural Resour	ces	\$476,813	\$13,320,71	\$13,797,527
Public Utilities	Commission	\$102,671		\$0 \$102,671
Secretary of Sta	ate	\$92,459	C T	\$0 \$92,459
Total General Gov	vernment	\$8,855,746	\$13,321,84	\$22,177,590

Hancock County			FY 202;
Category	Subsidy	Capital	Total
Health & Human Services			
Aging	\$533,175	\$0	\$533,175
Developmental Disabilities	\$3,241,883	\$0	\$3,241,883
Embalmers and Funeral Directors Board	\$6,000	\$0	\$6,000
Health	\$757,383	\$0	\$757,383
Jobs and Family Services	\$3,801,860	\$0	\$3,801,860
Medicaid	\$85,381,132	\$0	\$85,381,132
Mental Health and Addiction Services	\$1,342,645	\$65,987	\$1,408,632
Opportunities for Ohioans with Disabilities	\$450	\$0	\$450
Veterans' Services	\$763	\$0	\$763
Total Health & Human Services	\$95,065,291	\$65,987	\$95,131,27
	I	I	
Justice & Corrections	to 10 00-	t a	to 10 00
Attorney General	\$249,625	\$0	\$249,62
Public Defender	\$1,242,295	\$0	\$1,242,29
Public Safety	\$31,590	\$56,638	\$88,228
Rehabilitation & Correction	\$632,480	\$0	\$632,480
Youth Services	\$113,525	\$0	\$113,52
Total Justice & Corrections	\$2,269,515	\$56,638	\$2,326,153
Revenue Distribution			
Revenue Distribution	\$8,853,824	\$0	\$8,853,824
Total Revenue Distribution	\$8,853,824	\$0	\$8,853,824
1			1 - , , -
Transportation & Infrastructure			
Highway Distributions to Local Governments	\$11,565,668	\$0	\$11,565,668
Public Safety	\$3,959	\$0	\$3,959
Public Works	\$170,581	\$1,206,575	\$1,377,150
Transportation	\$4,701,099	\$0	\$4,701,099
Total Transportation & Infrastructure	\$16,441,307	\$1,206,575	\$17,647,882
Total Hancock County Spending	\$215,737,820	\$27,189,460	\$242,927,27

Hardin County

	County Seat Kenton		30,416	2022 Population
	Square Miles 467		\$39,938	2022 Per Capita Income
(Category		Capital	Total
COVID-19 Relief				
Jobs and Family Services		\$888	\$	50 \$888
Office of Budge	et and Management	\$2,463,806	\$	\$2,463,806
Ohio Facilities (Commission	Construction	\$0	\$933,06	\$933,060
Total COVID-19 R	otal COVID-19 Relief		\$933,06	\$3,397,754
Education				
Arts Council		\$4,000	Ş	60 \$4,000
Education		\$30,047,143	Ş	\$30,047,143
Higher Education		\$1,547,736	Ş	50 \$1,547,736
Ohio Facilities Construction Commission		\$0	\$4,512,04	.9 \$4,512,049
otal Education		\$31,598,879	\$4,512,04	\$36,110,928
General Governm	ent			
Administrative	Services	\$0	\$18,94	9 \$18,949
Agriculture		\$2,957,053	Ş	\$2,957,053
Bureau of Wor	Bureau of Workers' Compensation		Ş	\$156,260
Commerce	Commerce		Ş	50 \$179,793
Development	Development		\$158,85	\$\$ \$245,246
Environmental	Protection	\$16,590	Ş	\$16,590
Natural Resour	ces	\$298,507	Ş	\$298,507
Secretary of Sta	ate	\$42,613	\$	60 \$42,613
Total General Gov	vernment	\$3,737,207	\$177,80	\$3,915,011

Hardin County			FY 202
Category	Subsidy	Capital	Total
Health & Human Services			
Aging	\$239,385	\$0	\$239,385
Developmental Disabilities	\$196,820	\$95,000	\$291,820
Embalmers and Funeral Directors Board	\$4,850	\$0	\$4,850
Health	\$31,443	\$0	\$31,443
Jobs and Family Services	\$2,252,973	\$0	\$2,252,973
Medicaid	\$41,174,916	\$0	\$41,174,916
Mental Health and Addiction Services	\$2,523	\$0	\$2,523
Opportunities for Ohioans with Disabilities	\$7,615	\$0	\$7,61
Total Health & Human Services	\$43,910,525	\$95,000	\$44,005,52
Justice & Corrections			
Attorney General	\$159,150	\$0	\$159,150
Judiciary/Supreme Court	\$330	\$0	\$330
Public Defender	\$266,452	\$0	\$266,453
Public Safety	\$11,299	\$0	\$11,299
Rehabilitation & Correction	\$250,668	\$0	\$250,668
Youth Services	\$241,644	\$0	\$241,644
Total Justice & Corrections	\$929,543	\$0	\$929,543
Revenue Distribution			
Revenue Distribution	\$3,443,118	\$0	\$3,443,118
Total Revenue Distribution	\$3,443,118	\$0	\$3,443,118
Transportation & Infrastructure			
Highway Distributions to Local Governments	\$8,193,281	\$0	\$8,193,283
Public Safety	\$975	\$0	\$975
Public Works	\$113,444	\$1,613,722	\$1,727,160
Transportation	\$1,160,157	\$0	\$1,160,15
Total Transportation & Infrastructure	\$9,467,857	\$1,613,722	\$11,081,57
Total Hardin County Spending	\$95,551,823	\$7,331,635	\$102,883,459

|--|

Harrison County

	County Seat Cadiz		14,378	2022 Population
	Square Miles 401		\$46,168	2022 Per Capita Income
C	ategory	Subsidy	Capital	Total
COVID-19 Relief				
Development		\$316,249		\$0 \$316,249
Jobs and Family	/ Services	\$22,362		\$0 \$22,362
Office of Budge	t and Management	\$1,807,806		\$0 \$1,807,806
Total COVID-19 Re	elief	\$2,146,417		\$0 \$2,146,417
Education				
Arts Council		\$2,720		\$0 \$2,720
Education		\$10,330,042		\$0 \$10,330,042
Ohio Facilities (Commission	Construction	\$0	\$230,0	00 \$230,000
Ohio History Co	onnection	\$4,600		\$0 \$4,600
Total Education	Total Education		\$230,0	00 \$10,567,362
General Governm	ent			
Agriculture		\$222,895	\$200,0	00 \$422,895
Bureau of Work	kers' Compensation	\$13,758		\$0 \$13,758
Commerce		\$27,053		\$0 \$27,053
Development		\$242,881		\$0 \$242,881
Environmental	Protection	\$15,972		\$0 \$15,972
Natural Resource	ces	\$910	\$939,9	43 \$940,853
Secretary of Sta	ate	\$4,814		\$0 \$4,814
Total General Gov	renment	\$528,283	\$1,139,9	43 \$1,668,226

Harrison County			FY 202
Category	Subsidy	Capital	Total
Health & Human Services			
Aging	\$207,105	\$0	\$207,105
Developmental Disabilities	\$87,300	\$0	\$87,300
Health	\$8,465	\$0	\$8,465
Jobs and Family Services	\$1,444,513	\$0	\$1,444,51
Medicaid	\$25,378,764	\$0	\$25,378,76
Mental Health and Addiction Services	\$1,821	\$0	\$1,82
Opportunities for Ohioans with Disabilities	\$231	\$0	\$23:
Total Health & Human Services	\$27,128,199	\$0	\$27,128,19
Justice & Corrections			
Attorney General	\$47,321	\$0	\$47,32
Judiciary/Supreme Court	\$148,137	\$0	\$148,13
Public Defender	\$249,619	\$0	\$249,61
Public Safety	\$163,713	\$0	\$163,713
Rehabilitation & Correction	\$226,284	\$86,379	\$312,663
Youth Services	\$109,399	\$0	\$109,39
Total Justice & Corrections	\$944,473	\$86,379	\$1,030,852
Revenue Distribution	I.	1	
Revenue Distribution	\$2,166,165	\$0	\$2,166,165
Total Revenue Distribution	\$2,166,165	\$0	\$2,166,16
Transportation & Infrastructure			
Highway Distributions to Local Governments	\$7,288,432	\$0	\$7,288,43
Public Safety	\$507	\$0	\$50
Public Works	\$0	\$451,553	\$451,553
Transportation	\$3,708,947	\$0	\$3,708,94
Total Transportation & Infrastructure	\$10,997,886	\$451,553	\$11,449,43
Total Harrison County Sponding	¢ 5 4 3 49 705	\$1,907,875	¢E6 4E6 60
Total Harrison County Spending	\$54,248,785	21,5U1,075	\$56,156,66

	County Seat Napoleon	ı	27,512	2022 Population
	Square Miles 416		\$52,388	2022 Per Capita Income
C	ategory	Subsidy	Capital	Total
COVID-19 Relief				
Development		\$405,295		\$0 \$405,295
Office of Budge	et and Management	\$2,030,213		\$0 \$2,030,213
Ohio Facilities (Commission	Construction	\$0	\$524,4	34 \$524,434
Total COVID-19 Re	elief	\$2,435,508	\$524,4	34 \$2,959,942
Education				
Arts Council		\$7,860		\$0 \$7,860
Education		\$23,148,403		\$0 \$23,148,403
Higher Education	on	\$0	\$288,5	29 \$288,529
Ohio Facilities C Commission	Construction	\$0	\$200,4	72 \$200,472
Total Education		\$23,156,263	\$489,0	01 \$23,645,264
General Governm	ent			
Agriculture		\$3,813,936		\$0 \$3,813,936
Bureau of Work	kers' Compensation	\$119,537		\$0 \$119,53
Commerce		\$298,754		\$0 \$298,754
Development		\$875,480	\$24,3	26 \$899,800
Environmental	Protection	\$92,100		\$0 \$92,100
Natural Resour	ces	\$2,821,902	\$343,2	65 \$3,165,167
Secretary of Sta	ate	\$44,287		\$0 \$44,28
Total General Gov	vernment	\$8,065,996	\$367,5	91 \$8,433,587

FY 202 Total	apital		Subsidy	Ienry County
TOLAI	арпа		Subsidy	Category Health & Human Services
\$214,690	\$0		¢214.600	
			\$214,690	Aging
\$2,863,108	\$50,739		\$2,812,369	Developmental Disabilities
\$1,000	\$0		\$1,000	Embalmers and Funeral Directors Board
\$821,472	\$0		\$821,472	Health
\$1,656,964	\$0		\$1,656,964	Jobs and Family Services
\$36,518,983	\$0		\$36,518,983	Medicaid
\$3,623	\$0		\$3,623	Mental Health and Addiction Services
\$923	\$0		\$923	Opportunities for Ohioans with Disabilities
\$42,080,763	\$50,739		\$42,030,024	Fotal Health & Human Services
	1		1	lustice & Corrections
\$269,702	\$0	1	\$269,702	Attorney General
\$36,24	\$0		\$36,245	Judiciary/Supreme Court
\$276,496	\$0		\$276,496	Public Defender
\$19,45	\$0		\$19,457	Public Safety
	\$0 \$0			Rehabilitation & Correction
\$145,648			\$145,648	Youth Services
\$53,387	\$0		\$53,387	
\$800,93	\$0		\$800,935	Fotal Justice & Corrections
				Revenue Distribution
\$3,518,572	\$0		\$3,518,572	Revenue Distribution
\$3,518,572	\$0		\$3,518,572	Total Revenue Distribution
				Fransportation & Infrastructure
ĆO 270 451	ćo		¢0.270.455	Highway Distributions to Local
\$8,279,45	\$0		\$8,279,455	Governments
\$650	\$0		\$650	Public Safety
\$1,224,999	\$917,499		\$307,500	Public Works
\$2,695,652	\$0		\$2,695,652	Transportation
\$12,200,75	\$917,499		\$11,283,257	Total Transportation & Infrastructure
			1	
\$9	\$2,349,264		\$91,290,555	Total Henry County Spending



Highland County

			·	
	County Seat Hillsboro		43,391 202	22 Population
	Square Miles 554		\$44,035 202	22 Per Capita Income
C	Category	Subsidy	Capital	Total
COVID-19 Relief				
Development		\$4,888,914	\$0	\$4,888,914
Jobs and Family	y Services	\$42,781	\$0	\$42,783
Office of Budge	et and Management	\$4,085,259	\$0	\$4,085,259
Ohio Facilities (Commission	Construction	\$0	\$1,640,247	\$1,640,247
Total COVID-19 R	elief	\$9,016,954	\$1,640,247	\$10,657,201
Education				
Arts Council		\$1,689	\$0	\$1,689
Education		\$64,213,416	\$0	\$64,213,416
Higher Education	on	\$54,075	\$390,333	\$444,408
Ohio Facilities (Commission	Construction	\$0	\$344,871	\$344,872
Ohio History Co	onnection	\$58,982	\$0	\$58,982
Total Education		\$64,328,162	\$735,204	\$65,063,360
General Governm	ent			
Agriculture		\$143,213	\$427,718	\$570,933
Bureau of Wor	kers' Compensation	\$79,575	\$0	\$79,57
Commerce	Commerce		\$0	\$65,693
Development	Development		\$0	\$1,809,032
Environmental	Protection	\$17,112	\$0	\$17,112
Natural Resources		\$633,340	\$1,420,836	\$2,054,170
Secretary of Sta	ate	\$27,169	\$0	\$27,169
Total General Gov	vernment	\$2,775,134	\$1,848,554	\$4,623,688

Highland County			FY 202
Category	Subsidy	Capital	Total
Health & Human Services		1	
Aging	\$1,021,578	\$0	\$1,021,578
Developmental Disabilities	\$763,364	\$49,487	\$812,851
Embalmers and Funeral Directors Board	\$750	\$0	\$750
Health	\$742,881	\$0	\$742 <i>,</i> 881
Jobs and Family Services	\$3,636,053	\$0	\$3,636,053
Medicaid	\$83,617,823	\$0	\$83,617,823
Mental Health and Addiction Services	\$1,804	\$0	\$1,804
Opportunities for Ohioans with Disabilities	\$47,731	\$0	\$47,73
Total Health & Human Services	\$89,831,984	\$49,487	\$89,881,471
Justice & Corrections	1	1	
	\$350	\$0	\$35
Adjutant General	\$228,751	\$0	
Attorney General			\$228,75
Judiciary/Supreme Court	\$55,578	\$0	\$55,578
Public Defender	\$288,927	\$0	\$288,92
Public Safety	\$24,936	\$0	\$24,93
Rehabilitation & Correction	\$596,272	\$0	\$596,272
Total Justice & Corrections	\$1,194,814	\$0	\$1,194,814
Revenue Distribution			
Revenue Distribution	\$4,344,455	\$0	\$4,344,45
Total Revenue Distribution	\$4,344,455	\$0	\$4,344,45
Transportation & Infrastructure			
Highway Distributions to Local Governments	\$8,794,098	\$0	\$8,794,098
Public Safety	\$1,814	\$0	\$1,814
Public Works	\$0	\$796,967	\$796,96
Transportation	\$3,439,403	\$0	\$3,439,403
Total Transportation & Infrastructure	\$12,235,315	\$796,967	\$13,032,282
	,	,	
Total Highland County Spending	\$183,726,818	\$5,070,459	\$188,797,276

Hocking County

	County Seat Logan		27,858	2022 Population
	Square Miles 421		\$45,472	2022 Per Capita Income
C	ategory	Subsidy	Capital	Total
COVID-19 Relief				
Development		\$1,745,628	Ş	\$0 \$1,745,628
Natural Resour	ces	\$0	\$66,09	\$66,090
Office of Budge	t and Management	\$2,753,167	Ş	\$0 \$2,753,167
Ohio Facilities (Commission	Construction	\$0	\$200,72	\$200,723
Total COVID-19 Re	elief	\$4,498,795	\$266,81	\$4,765,608
Education				
Arts Council		\$8,334	5	\$0 \$8,334
Education		\$25,274,500	5	\$0 \$25,274,500
Higher Education	on	\$0	\$41,06	\$41,061
Ohio Facilities (Commission	Construction	\$0	\$155,63	\$155,614
Total Education		\$25,282,834	\$196,67	\$25,479,509
General Governm	ent			
Agriculture		\$150,931	\$50,00	\$200,931
Bureau of Worl	kers' Compensation	\$70,604	ç	\$0 \$70,604
Commerce		\$200,125	c .	\$0 \$200,125
Development		\$323,860	ç	\$0 \$323,860
Environmental	Protection	\$126,572	ç	\$0 \$126,572
Natural Resour	ces	\$2,000,393	\$37,467,26	\$39,467,657
Secretary of Sta	ate	\$12,497		\$0 \$12,497
Total General Gov	vernment	\$2,884,982	\$37,517,20	\$40,402,246

Hocking County			FY 202
Category	Subsidy	Capital	Total
Health & Human Services			
Aging	\$341,538	\$0	\$341,538
Developmental Disabilities	\$447,123	\$159,360	\$606,483
Health	\$379,376	\$0	\$379,370
Jobs and Family Services	\$1,170,642	\$0	\$1,170,642
Medicaid	\$51,143,806	\$0	\$51,143,80
Mental Health and Addiction Services	\$12,193	\$0	\$12,19
Opportunities for Ohioans with Disabilities	\$250	\$0	\$250
Veterans' Services	\$500	\$0	\$50
Total Health & Human Services	\$53,495,428	\$159,360	\$53,654,78
lustice & Convertions	1	I	
Iustice & Corrections	¢62.069	ćo	
Attorney General	\$62,068	\$0	\$62,06
Judiciary/Supreme Court	\$220	\$0	\$22
Public Defender	\$413,905	\$0	\$413,90
Public Safety	\$282,959	\$0	\$282,95
Rehabilitation & Correction	\$445,204	\$0	\$445,20
Youth Services	\$53,881	\$0	\$53 <i>,</i> 88
Total Justice & Corrections	\$1,258,237	\$0	\$1,258,23
Revenue Distribution			
Revenue Distribution	\$3,474,266	\$0	\$3,474,26
Total Revenue Distribution	\$3,474,266	\$0	\$3,474,26
Transportation & Infrastructure			
Highway Distributions to Local Governments	\$6,975,344	\$0	\$6,975,34
Public Safety	\$1,359	\$0	\$1,35
Public Works	\$400,000	\$600,000	\$1,000,00
Transportation	\$2,409,672	\$0	\$2,409,67
Total Transportation & Infrastructure	\$9,786,375	\$600,000	\$10,386,37
Total Hocking County Spending	\$100,680,917	\$38,740,113	\$139,421,02

Holmes County

	County Seat Millersburg		44,390	2022 Population
	Square Miles 424		\$56,133	2022 Per Capita Income
C	Category	Subsidy	Capital	Total
COVID-19 Relief				
Development		\$338,084	ç	\$0 \$338,084
Jobs and Family	y Services	\$12,047	ç	\$0 \$12,047
Office of Budge	et and Management	\$6,071,106	ç	\$6,071,106
Ohio Facilities (Commission	Construction	\$0	\$1,058,00	\$1,058,000
Total COVID-19 R	elief	\$6,421,237	\$1,058,00	0 \$7,479,237
Education				
Arts Council		\$13,634	ç	\$0 \$13,634
Education		\$20,163,387	ç	\$0 \$20,163,387
Ohio Facilities (Commission	Construction	\$0	\$1,23	\$1,231
Total Education		\$20,177,021	\$1,23	\$20,178,252
General Governm	ent			
Agriculture		\$419,731	ç	\$0 \$419,731
Bureau of Wor	kers' Compensation	\$127,975	ç	\$0 \$127,975
Commerce		\$261,725	ç	\$0 \$261,725
Development		\$873,507	ć	\$0 \$873,507
Environmental	Protection	\$17,987	ç	\$0 \$17,987
Natural Resour	ces	\$2,020	\$358,67	\$360,697
Secretary of Sta	ate	\$26,500	ç	\$0 \$26,500
Total General Gov				

Holmes County			FY 2023
Category	Subsidy	Capital	Total
Health & Human Services			
Aging	\$508,346	\$0	\$508,346
Developmental Disabilities	\$102,373	\$14,460	\$116,833
Embalmers and Funeral Directors Board	\$2,750	\$0	\$2,750
Health	\$238,574	\$0	\$238,574
Jobs and Family Services	\$1,843,249	\$0	\$1,843,249
Medicaid	\$37,791,524	\$0	\$37,791,524
Mental Health and Addiction Services	\$1,262	\$0	\$1,262
Veterans' Services	\$35	\$0	\$35
Total Health & Human Services	\$40,488,113	\$14,460	\$40,502,573
Justice & Corrections			
Attorney General	\$57,419	\$0	\$57,419
Judiciary/Supreme Court	\$599	\$0	\$599
Public Defender	\$306,084	\$0	\$306,084
Public Safety	\$2,528,205	\$0	\$2,528,205
Rehabilitation & Correction	\$134,988	\$0	\$134,988
Youth Services	\$208,750	\$0	\$208,750
Total Justice & Corrections	\$3,236,045	\$0	\$3,236,045
Revenue Distribution			
Revenue Distribution	\$3,914,839	\$0	\$3,914,839
Total Revenue Distribution	\$3,914,839	\$0	\$3,914,839
Transportation & Infrastructure			
Highway Distributions to Local Governments	\$8,213,520	\$0	\$8,213,520
Public Safety	\$4,329	\$0	\$4,329
Transportation	\$4,757,553	\$0	\$4,757,553
Total Transportation & Infrastructure	\$12,975,402	\$0	\$12,975,402
Total Holmes County Spending	\$88,942,102	\$1,432,368	\$90,374,473
rotal nonnes county spending	<i>400,372,102</i>	Y1,732,300	,+/,-/,J/+/

Huron County

	County Seat Norwalk		58,218	2022 Population
	Square Miles 497		\$47,635	2022 Per Capita Income
C	Tategory	Subsidy	Capital	Total
COVID-19 Relief				
Development		\$8,097		\$0 \$8,097
Jobs and Family	y Services	\$30,400		\$0 \$30,400
Office of Budge	et and Management	\$6,767,871		\$0 \$6,767,871
Ohio Facilities C Commission	Construction	\$0	\$2,056,3	\$2,056,328
Total COVID-19 Re	elief	\$6,806,368	\$2,056,3	\$8,862,696
Education				
Arts Council		\$6,300		\$0 \$6,300
Education		\$58,977,991		\$0 \$58,977,991
Ohio Facilities (Commission	Construction	\$0	\$259,2	\$259,259
Total Education		\$58,984,291	\$259,2	59 \$59,243,550
General Governm	ent			
Adjutant Gener	al	\$1,606		\$0 \$1,606
Agriculture		\$277,070	\$450,0	00 \$727,070
Bureau of Worl	kers' Compensation	\$276,372		\$0 \$276,372
Commerce	Commerce			\$0 \$140,094
Development	Development			\$0 \$311,275
Environmental	Environmental Protection			\$0 \$103,972
Natural Resour	Natural Resources		\$387,0	06 \$387,006
Secretary of Sta	ate	\$26,359		\$0 \$26,359
Total General Gov	vernment	\$1,136,748	\$837,0	06 \$1,973,754

Huron County	Cultorial	Conital	Tatal
Category	Subsidy	Capital	Total
Health & Human Services	4000.000	t.a. [
Aging	\$690,322	\$0	\$690,322
Developmental Disabilities	\$423,981	\$0	\$423,98
Embalmers and Funeral Directors Board	\$3,493	\$0	\$3,493
Health	\$259,506	\$0	\$259,50
Jobs and Family Services	\$3,449,800	\$0	\$3,449,80
Medicaid	\$82,838,323	\$0	\$82,838,323
Mental Health and Addiction Services	\$1,054,064	\$194,419	\$1,248,483
Opportunities for Ohioans with Disabilities	\$12,316	\$0	\$12,31
Veterans' Services	\$1,500	\$0	\$1,50
Fotal Health & Human Services	\$88,733,305	\$194,419	\$88,927,72
lustice & Corrections			
	\$213,679	\$0	\$213,67
Attorney General		\$0	
Judiciary/Supreme Court	\$51,140		\$51,14
Public Defender	\$549,463	\$0	\$549,46
Public Safety	\$24,505	\$0	\$24,50
Rehabilitation & Correction	\$551,592	\$0	\$551,59
Youth Services	\$276,496	\$0	\$276,49
Total Justice & Corrections	\$1,666,875	\$0	\$1,666,87
Revenue Distribution			
Revenue Distribution	\$6,525,902	\$0	\$6,525,90
Fotal Revenue Distribution	\$6,525,902	\$0	\$6,525,90
Fransportation & Infrastructure			
Highway Distributions to Local Governments	\$11,038,337	\$0	\$11,038,33
Public Safety	\$1,794	\$0	\$1,79
Public Works	\$569,100	\$1,275,650	\$1,844,75
Transportation	\$3,866,220	\$0	\$3,866,22
Total Transportation & Infrastructure	\$15,475,451	\$1,275,650	\$16,751,10
Total Huron County Spending			



	County Seat Jackson		32,586	2022 Population
	Square Miles 415		\$41,084	2022 Per Capita Income
С	Category	Subsidy	Capital	Total
COVID-19 Relief				
Development		\$2,222,352	:	\$0 \$2,222,352
Jobs and Family	y Services	\$12,714	:	\$0 \$12,714
Office of Budge	et and Management	\$2,065,058	:	\$0 \$2,065,058
Ohio Facilities (Commission	Construction	\$0	\$590,8	25 \$590,825
Total COVID-19 R	elief	\$4,300,124	\$590,8	25 \$4,890,949
Education				
Arts Council		\$2,095	:	\$0 \$2,095
Education	Education		:	\$0 \$43,548,024
Library Board	Library Board		:	\$0 \$120,000
Ohio History Co	onnection	\$18,784	:	\$0 \$18,784
Total Education		\$43,688,903	:	\$0 \$43,688,903
General Governm	ent			
Agriculture		\$107,959	\$40,0	00 \$147,959
Bureau of Worl	kers' Compensation	\$129,561	:	\$0 \$129,562
Commerce	Commerce		:	\$0 \$112,52
Development	Development		\$136,8	54 \$344,162
Environmental	Environmental Protection			\$0 \$50,372
Natural Resour	ces	\$12,528	\$2,029,03	38 \$2,041,566
Secretary of Sta	ate	\$36,103		\$0 \$36,103
Total General Gov	vernment	\$656,357	\$2,205,8	92 \$2,862,249

Jackson County			FY 202;
Category	Subsidy	Capital	Total
Health & Human Services			
Aging	\$817,262	\$0	\$817,262
Developmental Disabilities	\$4,913,509	\$0	\$4,913,509
Health	\$47,081	\$0	\$47,081
Jobs and Family Services	\$3,069,182	\$0	\$3,069,182
Medicaid	\$80,853,393	\$0	\$80,853,393
Mental Health and Addiction Services	\$1,721	\$0	\$1,722
Opportunities for Ohioans with Disabilities	\$50,151	\$0	\$50,151
Veterans' Services	\$1,933	\$0	\$1,933
Total Health & Human Services	\$89,754,232	\$0	\$89,754,232
	I	I	
Justice & Corrections	¢24.0.000	¢0.	<u> </u>
Attorney General	\$216,069	\$0	\$216,069
Judiciary/Supreme Court	\$8,000	\$0	\$8,000
Public Defender	\$565,431	\$0	\$565,433
Public Safety	\$188,940	\$0	\$188,940
Rehabilitation & Correction	\$362,332	\$0	\$362,332
Youth Services	\$324,945	\$0	\$324,945
Total Justice & Corrections	\$1,665,717	\$0	\$1,665,717
Revenue Distribution			
Revenue Distribution	\$3,190,662	\$0	\$3,190,662
Total Revenue Distribution	\$3,190,662	\$0	\$3,190,662
Transportation & Infrastructure			
Highway Distributions to Local Governments	\$7,651,941	\$0	\$7,651,943
Public Safety	\$1,502	\$0	\$1,502
Public Works	\$0	\$787,993	\$787,993
Transportation	\$3,142,286	\$0	\$3,142,286
Total Transportation & Infrastructure	\$10,795,729	\$787,993	\$11,583,722
Total Jackson County Spending	\$154,051,724	\$3,584,710	\$157,636,434

Jefferson County

Jobs and Family Services\$19,000\$0\$19,000Mental Health and Addiction Services\$16,000\$0\$16,000Office of Budget and Management\$5,448,744\$0\$5,448,744Ohio Facilities Construction Commission\$0\$1,125,046\$1,125,046Total COVID-19 Relief\$7,573,320\$1,125,046\$8,698,366Education\$63,111,557\$0\$63,111,557Higher Education\$63,111,557\$0\$63,111,557Ohio Facilities Construction Commission\$20,111,473\$1,966,137Jobio Facilities Construction Commission\$83,256,481\$2,597,985Higher Education\$25,437\$0\$25,437Ohio Facilities Construction Commission\$83,256,481\$2,597,985Volio History Connection\$25,437\$0\$25,437Commerce\$1132,934\$0\$132,934Agriculture\$289,806\$0\$289,807Bureau of Workers' Compensation\$132,934\$0\$132,934Commerce\$160,067\$0\$160,067Development\$873,802\$0\$74,067Natural Resources\$50,308\$63,181\$113,467Secretary of State\$142,279\$0\$142,279					
Category Subsidy Capital Total COVID-19 Relief 52,089,576 \$0 \$2,089,576 \$0 \$2,089,576 \$0 \$19,000 \$0 \$19,000 \$0 \$19,000 \$0 \$16,000 \$0 \$16,000 \$0 \$16,000 \$0 \$16,000 \$0 \$5,448,744 \$00 \$5,448,744 \$00 \$5,448,744 \$00 \$5,448,744 \$00 \$5,448,744 \$00 \$5,448,744 \$00 \$5,448,744 \$00 \$5,448,744 \$00 \$5,448,744 \$00 \$5,448,744 \$00 \$5,448,744 \$00 \$5,448,744 \$00 \$5,448,744 \$00 \$5,448,744 \$00 \$5,448,744 \$00 \$5,448,744 \$00 \$5,125,046 \$1,125,046 \$1,125,046 \$1,125,046 \$1,125,046 \$1,125,046 \$1,125,046 \$1,125,046 \$1,125,046 \$1,125,046 \$1,125,046 \$1,22,077,610 \$1,1557 \$00 \$63,111,557 \$00 \$63,111,557 \$00 \$1,22,077,610 \$1,22,077,610		County Seat Steubenvil	le	64,330 202	22 Population
CVID-19 Relief \$2,089,576 \$0 \$2,089,576 Jobs and Family Services \$19,000 \$0 \$19,000 Mental Health and Addiction Services \$16,000 \$0 \$16,000 Office of Budget and Management \$5,448,744 \$0 \$5,448,744 Ohio Facilities Construction Commission \$0 \$1,125,046 \$1,125,046 Total COVID-19 Relief \$7,57,320 \$1,125,046 \$8,698,366 Education \$63,111,557 \$0 \$63,111,557 Fducation \$63,111,557 \$0 \$63,111,557 \$0 \$63,111,557 Higher Education \$22,047,600 \$1,25,046 \$63,111,557 \$0 \$63,111,557 Higher Education \$220,111,473 \$1,966,137 \$22,077,600 \$631,848 </td <td></td> <td>Square Miles 411</td> <td></td> <td>\$45,490 202</td> <td>22 Per Capita Income</td>		Square Miles 411		\$45,490 202	22 Per Capita Income
Development \$2,089,576 \$0 \$2,089,576 Jobs and Family Services \$19,000 \$0 \$19,000 Mental Health and Addiction Services \$16,000 \$0 \$16,000 Office of Budget and Management \$5,448,744 \$0 \$5,448,744 Ohio Facilities Construction Commission \$0 \$1,125,046 \$1,25,046 Total COVID-19 Relief \$7,573,320 \$1,125,046 \$8,698,366 Education \$63,111,557 \$0 \$63,111,557 Igher Education \$20,011,473 \$1,966,137 \$22,077,60 Ohio Facilities Construction Commission \$20,111,473 \$1,966,137 \$22,077,60 Ohio History Connection \$25,437 \$0 \$25,437 Total Education \$83,256,481 \$2,597,985 \$85,854,460 Goreneree	C	Category	Subsidy	Capital	Total
Jobs and Family Services\$19,000\$00\$19,000Mental Health and Addiction Services\$16,000\$00\$16,000Office of Budget and Management\$5,448,744\$00\$5,448,744Ohio Facilities Construction Commission\$00\$1,125,046\$1,125,046State COVID-19 Relief\$7,573,320\$1,125,046\$8,698,360EducationFducation\$63,111,557\$00\$63,111,557Miger Education\$63,111,557\$00\$63,111,557Ohio Facilities Construction Commission\$20,111,473\$1,966,137\$22,077,600Ohio Facilities Construction Commission\$83,256,481\$2,597,985\$631,848Miger Education\$25,437\$0\$25,437Total Education\$289,806\$0\$289,800Ohio History Connection\$132,934\$00\$132,934Commerce\$160,067\$00\$160,067Bureau of Workers' Compensation\$132,934\$00\$132,934Commerce\$160,067\$00\$160,067Development\$873,802\$00\$74,085Natural Resources\$50,308\$63,181\$113,48Secretary of State\$142,279\$0\$142,279	COVID-19 Relief				
Mental Health and Addiction Services\$16,000\$0\$16,000Office of Budget and Management\$5,448,744\$0\$5,448,744Ohio Facilities Construction Commission\$0\$1,125,046\$1,125,046Total COVID-19 Relief\$7,573,320\$1,125,046\$8,698,366Education\$63,111,557\$0\$63,111,557Higher Education\$63,111,557\$0\$63,111,557Ohio Facilities Construction Commission\$20,111,473\$1,966,137\$22,077,600Ohio Facilities Construction Commission\$631,848\$631,848\$631,848Ohio History Connection\$25,437\$0\$25,437Total Education\$83,256,481\$2,597,985\$85,854,460General Government\$12,934\$0\$132,934Agriculture\$289,806\$0\$289,806Environmental Protection\$74,085\$0\$873,800Natural Resources\$50,308\$63,181\$113,48Secretary of State\$142,279\$0\$142,279	Development	Development		\$0	\$2,089,576
Office of Budget and Management\$5,448,744\$0\$5,448,744Ohio Facilities Construction Commission\$0\$1,125,046\$1,125,046Total COVID-19 Relief\$7,573,320\$1,125,046\$8,698,366Education\$7,573,320\$1,125,046\$8,698,366Education\$63,111,557\$0\$63,111,557Higher Education\$63,111,557\$0\$63,111,557Ohio Facilities Construction Commission\$20,111,473\$1,966,137\$22,077,60Ohio Facilities Construction Commission\$631,848\$631,848\$631,848Ohio History Connection\$25,437\$0\$25,437Total Education\$25,437\$0\$25,437General Government\$32,597,985\$85,854,466Agriculture\$289,806\$0\$132,934Agriculture\$289,806\$0\$132,934Commerce\$160,067\$0\$160,067Development\$873,802\$0\$873,802Natural Resources\$50,308\$63,181\$113,48Secretary of State\$142,279\$0\$142,279	Jobs and Family	y Services	\$19,000	\$0	\$19,000
Ohio Facilities Construction Commission\$0\$1,125,046\$1,125,046Total COVID-19 Relief\$7,573,320\$1,125,046\$8,698,36Education\$7,573,320\$1,125,046\$8,698,36Education\$8,014\$0\$8,014Education\$63,111,557\$0\$63,111,557Higher Education\$20,111,473\$1,966,137\$22,077,60Ohio Facilities Construction Commission\$0\$631,848\$631,848Ohio History Connection\$25,437\$0\$25,437Total Education\$83,256,481\$2,597,985\$85,854,466General Government\$289,806\$0\$289,806Agriculture\$289,806\$0\$132,934\$0Bureau of Workers' Compensation\$132,934\$0\$132,934Our period of the sources\$160,067\$0\$160,067Development\$873,802\$0\$874,085Natural Resources\$50,308\$63,181\$113,485Secretary of State\$142,279\$0\$142,279	Mental Health	and Addiction Services	\$16,000	\$0	\$16,000
Commission\$0\$1,125,046\$1,125,046Total COVID-19 Relief\$7,573,320\$1,125,046\$8,698,36EducationArts Council\$8,014\$0\$8,014Education\$63,111,557\$0\$63,111,557Higher Education\$20,111,473\$1,966,137\$22,077,60Ohio Facilities Construction Commission\$0\$631,848\$631,848Ohio History Connection\$25,437\$0\$25,437Total Education\$83,256,481\$22,597,985\$85,854,466General Government\$132,934\$0\$132,937Agriculture\$289,806\$0\$289,806Bureau of Workers' Compensation\$132,934\$0\$132,937Commerce\$160,067\$0\$160,067Development\$873,802\$0\$74,085Natural Resources\$50,308\$63,181\$113,48Secretary of State\$142,279\$0\$142,277	Office of Budge	et and Management	\$5,448,744	\$0	\$5,448,744
EducationArts Council\$8,014\$0\$8,014Education\$63,111,557\$0\$63,111,557Higher Education\$20,111,473\$1,966,137\$22,077,60Ohio Facilities Construction Commission\$0\$631,848\$631,848Ohio History Connection\$25,437\$0\$25,437Total Education\$83,256,481\$2,597,985\$85,854,466General Government\$289,806\$0\$289,806Bureau of Workers' Compensation\$132,934\$0\$132,934Commerce\$160,067\$0\$160,067Development\$873,802\$0\$74,085Environmental Protection\$74,085\$0\$74,085Natural Resources\$142,279\$0\$142,279		Construction	\$0	\$1,125,046	\$1,125,046
Arts Council\$8,014\$0\$8,014Education\$63,111,557\$0\$63,111,557Higher Education\$20,111,473\$1,966,137\$22,077,60Ohio Facilities Construction Commission\$0\$631,848\$631,848Ohio History Connection\$25,437\$0\$25,437Total Education\$83,256,481\$2,597,985\$85,854,466Bureau of Workers' Compensation\$132,934\$0\$132,937Commerce\$160,067\$0\$132,938Development\$873,802\$0\$873,802Environmental Protection\$74,085\$0\$74,085Natural Resources\$142,279\$0\$142,279	Total COVID-19 R	elief	\$7,573,320	\$1,125,046	\$8,698,366
Education\$63,111,557\$0\$63,111,557Higher Education\$20,111,473\$1,966,137\$22,077,60Ohio Facilities Construction Commission\$0\$631,848\$631,848Ohio History Connection\$25,437\$0\$25,437Ohio History Connection\$83,256,481\$2,597,985\$85,854,466General Government\$289,806\$0\$289,806Agriculture\$289,806\$0\$289,806Bureau of Workers' Compensation\$132,934\$0\$132,934Commerce\$160,067\$0\$132,936Development\$873,802\$0\$873,802Environmental Protection\$74,085\$0\$74,085Natural Resources\$142,279\$0\$142,279	Education				
Higher Education\$20,111,473\$1,966,137\$22,077,60Ohio Facilities Construction Commission\$0\$631,848\$631,848Ohio History Connection\$25,437\$0\$25,437Ohio History Connection\$83,256,481\$22,597,985\$85,854,468Agriculture\$83,256,481\$22,597,985\$85,854,468Bureau of Workers' Compensation\$132,934\$0\$132,934Commerce\$160,067\$0\$160,067Development\$873,802\$0\$873,802Environmental Protection\$74,085\$0\$74,085Natural Resources\$142,279\$0\$142,279	Arts Council		\$8,014	\$0	\$8,014
Ohio Facilities Construction Commission\$0\$631,848\$631,848Ohio History Connection\$25,437\$0\$25,437Total Education\$83,256,481\$2,597,985\$85,854,468General Government\$289,806\$0\$289,806Agriculture\$289,806\$0\$289,806Bureau of Workers' Compensation\$132,934\$0\$132,936Commerce\$160,067\$0\$160,067Development\$873,802\$0\$873,802Environmental Protection\$74,085\$0\$74,085Natural Resources\$50,308\$63,181\$113,485Secretary of State\$142,279\$0\$142,275	Education	Education		\$0	\$63,111,557
CommissionSOS631,848S631,848Ohio History Connection\$25,437\$0\$25,437Total Education\$83,256,481\$2,597,985\$85,854,467General GovernmentAgriculture\$289,806\$0\$289,806Bureau of Workers' Compensation\$132,934\$0\$132,937Commerce\$160,067\$0\$160,067Development\$873,802\$0\$873,802Environmental Protection\$74,085\$63,181\$113,487Natural Resources\$50,308\$63,181\$113,487Secretary of State\$142,279\$0\$142,277	Higher Education		\$20,111,473	\$1,966,137	\$22,077,609
Total Education\$83,256,481\$2,597,985\$85,854,46General GovernmentAgriculture\$289,806\$0\$289,806Bureau of Workers' Compensation\$132,934\$0\$132,936Commerce\$160,067\$0\$160,067Development\$873,802\$0\$873,802Environmental Protection\$74,085\$0\$74,085Natural Resources\$50,308\$63,181\$113,485Secretary of State\$142,279\$0\$142,275		Construction	\$0	\$631,848	\$631,848
General GovernmentAgriculture\$289,806\$0\$289,806Bureau of Workers' Compensation\$132,934\$0\$132,934Commerce\$160,067\$0\$160,067Development\$873,802\$0\$873,802Environmental Protection\$74,085\$0\$74,085Natural Resources\$142,279\$0\$142,277	Ohio History Co	onnection	\$25,437	\$0	\$25,437
Agriculture\$289,806\$0\$289,806Bureau of Workers' Compensation\$132,934\$0\$132,934Commerce\$160,067\$0\$160,067Development\$873,802\$0\$873,802Environmental Protection\$74,085\$0\$74,085Natural Resources\$50,308\$63,181\$113,48Secretary of State\$142,279\$0\$142,277	Total Education		\$83,256,481	\$2,597,985	\$85,854,465
Bureau of Workers' Compensation\$132,934\$0\$132,934Commerce\$160,067\$0\$160,067Development\$873,802\$0\$873,802Environmental Protection\$74,085\$0\$74,085Natural Resources\$50,308\$63,181\$113,48Secretary of State\$142,279\$0\$142,277	General Governm	ent			
Commerce\$160,067\$0\$160,067Development\$873,802\$0\$873,802Environmental Protection\$74,085\$0\$74,085Natural Resources\$50,308\$63,181\$113,48Secretary of State\$142,279\$0\$142,277	Agriculture		\$289,806	\$0	\$289,806
Development\$873,802\$0\$873,802Environmental Protection\$74,085\$0\$74,085Natural Resources\$50,308\$63,181\$113,48Secretary of State\$142,279\$0\$142,277	Bureau of Worl	kers' Compensation	\$132,934	\$0	\$132,934
Environmental Protection\$74,085\$0\$74,085Natural Resources\$50,308\$63,181\$113,48Secretary of State\$142,279\$0\$142,277	Commerce	Commerce		\$0	\$160,067
Natural Resources\$50,308\$63,181\$113,48Secretary of State\$142,279\$0\$142,277	Development	Development		\$0	\$873,802
Secretary of State \$142,279 \$0 \$142,277	Environmental	Environmental Protection		\$0	\$74,085
	Natural Resour	ces	\$50,308	\$63,181	\$113,489
Total General Government \$1,723,281 \$63,181 \$1,786,46	Secretary of Sta	ate	\$142,279	\$0	\$142,279
	Total General Gov	vernment	\$1,723,281	\$63,181	\$1,786,462

lefferson County			FY 202;
Category	Subsidy	Capital	Total
Health & Human Services			
Aging	\$966,485	\$0	\$966,485
Commission on Minority Health	\$17,000	\$0	\$17,000
Developmental Disabilities	\$1,616,653	\$381,833	\$1,998,486
Embalmers and Funeral Directors Board	\$2,000	\$0	\$2,000
Health	\$1,148,941	\$0	\$1,148,941
Jobs and Family Services	\$5,053,267	\$0	\$5,053,267
Medicaid	\$128,438,210	\$0	\$128,438,210
Mental Health and Addiction Services	\$1,997,571	\$0	\$1,997,571
Opportunities for Ohioans with Disabilities	\$39,089	\$0	\$39,089
Veterans' Services	\$2,270	\$0	\$2,270
Fotal Health & Human Services	\$139,281,486	\$381,833	\$139,663,319
	1	1	
ustice & Corrections	6500.070	<u> </u>	<u> </u>
Attorney General	\$589,373	\$0	\$589,373
Judiciary/Supreme Court	\$184,060	\$0	\$184,060
Public Defender	\$453,472	\$0	\$453,472
Public Safety	\$405,738	\$0	\$405,73
Rehabilitation & Correction	\$4,395,736	\$300,870	\$4,696,60
Youth Services	\$757,547	\$0	\$757,54
otal Justice & Corrections	\$6,785,926	\$300,870	\$7,086,79
Revenue Distribution			
Revenue Distribution	\$8,517,189	\$0	\$8,517,189
Fotal Revenue Distribution	\$8,517,189	\$0	\$8,517,189
I	, , , , , , , , , , , , , , , , , , , ,		,.,
Fransportation & Infrastructure		i	
Highway Distributions to Local Governments	\$9,651,536	\$0	\$9,651,53
Public Safety	\$2,841	\$0	\$2,84
Public Works	\$0	\$2,394,690	\$2,394,690
Transportation	\$6,142,706	\$0	\$6,142,700
Total Transportation & Infrastructure	\$15,797,083	\$2,394,690	\$18,191,773
Total Jefferson County Spending	\$262,934,766	\$6,863,605	\$269,798,374

	Knox County			FY 2023
	County Seat Mount Ve	rnon	63,183 2	022 Population
	Square Miles 532		\$51,107 2	022 Per Capita Income
	Category	Subsidy	Capital	Total
COVID-19 Relief				
Development		\$498,831	\$	0 \$498,831
Jobs and Famil	y Services	\$63,247	\$	0 \$63,247
Office of Budge	et and Management	\$8,977,654	\$	0 \$8,977,654
Ohio Facilities Commission	Construction	\$0	\$1,322,29	6 \$1,322,296
Total COVID-19 R	elief	\$9,539,732	\$1,322,29	6 \$10,862,028
Education				
Arts Council		\$83,281	\$	0 \$83,281
Education		\$50,810,816	\$	0 \$50,810,816
Higher Educati	on	\$1,227,980	\$10,12	5 \$1,238,105
Total Education		\$52,122,077	\$10,12	5 \$52,132,202
General Governm	nent			
Adjutant Gene	ral	\$1,183	\$	0 \$1,183
Agriculture		\$282,671	\$263,83	6 \$546,507
Bureau of Wor	kers' Compensation	\$44,036	\$	0 \$44,036
Commerce		\$208,563	\$	0 \$208,563
Development		\$1,067,868	\$	0 \$1,067,868
Environmental	Protection	\$58,677	\$	0 \$58,677
Natural Resour	rces	\$416,341	\$288,62	4 \$704,965
Secretary of St	ate	\$112,819	\$	0 \$112,819
Total General Gov	vernment	\$2,192,158	\$552,46	0 \$2,744,618

Cotogony	Subsidu	Capital	Total
Category	Subsidy	Capital	Total
Health & Human Services	4	4.0	
Aging	\$629,766	\$0	\$629,766
Developmental Disabilities	\$1,083,311	\$112,817	\$1,196,128
Embalmers and Funeral Directors Board	\$4,000	\$0	\$4,000
Health	\$294,975	\$0	\$294,975
Jobs and Family Services	\$3,042,204	\$0	\$3,042,204
Medicaid	\$112,295,000	\$0	\$112,295,000
Mental Health and Addiction Services	\$9,520	\$495,000	\$504,520
Opportunities for Ohioans with Disabilities	\$95,165	\$0	\$95,16
Veterans' Services	\$3,577	\$0	\$3,57
Total Health & Human Services	\$117,457,518	\$607,817	\$118,065,33
	I	I	
lustice & Corrections	40000		
Attorney General	\$290,878	\$0	\$290,87
Public Defender	\$777,325	\$0	\$777,32
Public Safety	\$75,584	\$0	\$75,584
Rehabilitation & Correction	\$704,893	\$0	\$704,893
Youth Services	\$375,422	\$0	\$375,422
Fotal Justice & Corrections	\$2,224,102	\$0	\$2,224,10
Revenue Distribution			
Revenue Distribution	\$6,349,479	\$0	\$6,349,479
Total Revenue Distribution	\$6,349,479	\$0	\$6,349,479
Transportation & Infrastructure			
Highway Distributions to Local Governments	\$10,508,820	\$0	\$10,508,820
Public Safety	\$2,035	\$0	\$2,03
Public Works	\$1,032,381	\$645,994	\$1,678,37
Transportation	\$2,632,585	\$0	\$2,632,58
Total Transportation & Infrastructure	\$14,175,821	\$645,994	\$14,821,81

Lake C	County			FY 2023
County Sea	at Painesville		231,842 202	22 Population
Square Mile	es 232		\$59,749 202	22 Per Capita Income
Category		Subsidy	Capital	Total
COVID-19 Relief	,	,		
Development		\$4,486,203	\$0	\$4,486,203
Jobs and Family Services		\$235,000	\$0	\$235,000
Mental Health and Addiction	n Services	\$303,200	\$0	\$303,200
Office of Budget and Manag	ement	\$14,365,957	\$0	\$14,365,957
Ohio Facilities Construction Commission		\$0	\$4,477,045	\$4,477,045
Total COVID-19 Relief		\$19,390,360	\$4,477,045	\$23,867,405
Education				
Arts Council		\$99,904	\$0	\$99,904
Education		\$149,424,674	\$0	\$149,424,674
Higher Education		\$20,137,102	\$2,252,047	\$22,389,149
Ohio Facilities Construction Commission		\$0	\$2,248,100	\$2,248,100
Total Education		\$169,661,680	\$4,500,147	\$174,161,827
General Government				
Adjutant General		\$1,578	\$0	\$1,578
Agriculture		\$248,710	\$0	\$248,710
Air Quality Development Au	thority	\$14,250	\$0	\$14,250
Architects Board		\$300	\$0	\$300
Bureau of Workers' Comper	isation	\$372,680	\$0	\$372,680
Commerce		\$507,801	\$0	\$507,801
Commission on Hispanic & L Affairs	atino	\$86,136	\$0	\$86,136
Development		\$1,999,404	\$587,724	\$2,587,128
Environmental Protection		\$7,959,293	\$0	\$7,959,293
Lake Erie Commission		\$25 <i>,</i> 000	\$0	\$25,000
Natural Resources		\$2,473,294	\$1,071,094	\$3,544,388
Secretary of State		\$153,898	\$0	\$153,898
Total General Government		\$13,842,344	\$1,658,818	\$15,501,162

ake County	Subsidy	Canital	FY 202 Total
Category	Subsidy	Capital	lotal
lealth & Human Services	40.450.004	40	40.450.00
Aging	\$2,159,094	\$0	\$2,159,094
Developmental Disabilities	\$10,471,858	\$10,147	\$10,482,00
Embalmers and Funeral Directors Board	\$6,245	\$0	\$6,24
Health	\$410,038	\$0	\$410,03
Jobs and Family Services	\$9,544,230	\$0	\$9,544,23
Medicaid	\$273,639,776	\$0	\$273,639,77
Mental Health and Addiction Services	\$3,234,918	\$160,000	\$3,394,91
Opportunities for Ohioans with Disabilities	\$106,701	\$0	\$106,70
Veterans' Services	\$10,872	\$0	\$10,87
otal Health & Human Services	\$299,583,732	\$170,147	\$299,753,87
ustice & Corrections	·		
Adjutant General	\$1,026	\$0	\$1,02
Attorney General	\$328,920	\$0	\$328,92
Public Defender	\$2,160,900	\$0	\$2,160,90
Public Safety	\$435,242	\$0	\$435,24
Rehabilitation & Correction	\$561,880	\$0	\$561,88
Youth Services	\$1,167,838	\$0	\$1,167,83
otal Justice & Corrections	\$4,655,806	\$0	\$4,655,80
Revenue Distribution	I	I	
Revenue Distribution	\$41,767,871	\$0	\$41,767,87
otal Revenue Distribution	\$41,767,871	\$0	\$41,767,87
ransportation & Infrastructure	I	I.	
Highway Distributions to Local		1.	
Governments	\$18,818,284	\$0	\$18,818,28
Public Safety	\$13,091	\$0	\$13,09
Public Works	\$0	\$322,500	\$322,50
Transportation	\$16,603,969	\$0	\$16,603,96
otal Transportation & Infrastructure	\$35,435,344	\$322,500	\$35,757,84



Lawrence County

	County Seat Ire	onton		56,653	2022	Population
	Square Miles 45	50		\$47,449	2022	Per Capita Income
C	ategory		Subsidy	Capital	1	Total
COVID-19 Relief						
Development			\$783,404		\$0	\$783,404
Office of Budge	t and Manageme	ent	\$3,768,536		\$0	\$3,768,536
Ohio Facilities C Commission	Construction		\$0	\$2,291,8	50	\$2,291,850
Total COVID-19 Re	elief		\$4,551,940	\$2,291,8	50	\$6,843,790
Education						
Arts Council			\$7,595		\$0	\$7,595
Education		\$88,334,284		\$0	\$88,334,284	
Higher Educatio	on		\$1,310,269	\$1,310,269 \$373,080 \$1		\$1,683,348
Total Education			\$89,652,148	\$373,0	80	\$90,025,227
General Governme	ent					
Administrative	Services		\$0	\$16,2	262	\$16,262
Agriculture			\$240,578		\$0	\$240,578
Bureau of Work	ers' Compensatio	on	\$149,284		\$0	\$149,284
Commerce		\$199,692		\$0	\$199,692	
Development		\$4,924,164		\$0	\$4,924,164	
Environmental	Protection		\$27,787		\$0	\$27,787
Natural Resources		\$36,561		\$0	\$36,561	
Secretary of Sta	ite		\$43,360		\$0	\$43,360
Total General Gov	ernment		\$5,621,426	\$16,2	262	\$5,637,688

Category Health & Human Services Aging	Subsidy \$1,559,250	Capital	Total
	\$1,559,250		
Aging	\$1,559,250		
	¢1)888)288	\$0	\$1,559,250
Developmental Disabilities	\$1,674,982	\$58,544	\$1,733,526
Health	\$109,983	\$0	\$109,983
Jobs and Family Services	\$4,325,286	\$0	\$4,325,28
Medicaid	\$158,007,346	\$0	\$158,007,34
Mental Health and Addiction Services	\$8,195	\$0	\$8,19
Opportunities for Ohioans with Disabilities	\$10,332	\$0	\$10,33
Veterans' Services	\$1,587	\$0	\$1,58
Total Health & Human Services	\$165,696,961	\$58,544	\$165,755,50
	I	I	
Justice & Corrections	64.00.004	40	
Attorney General	\$162,254	\$0	\$162,25
Judiciary/Supreme Court	\$36,622	\$0	\$36,62
Public Defender	\$505,690	\$0	\$505,69
Public Safety	\$300,704	\$0	\$300,70
Rehabilitation & Correction	\$784,308	\$0	\$784 <i>,</i> 30
Youth Services	\$394,949	\$0	\$394,94
Total Justice & Corrections	\$2,184,527	\$0	\$2,184,52
Revenue Distribution			
Revenue Distribution	\$5,395,329	\$0	\$5,395,32
Total Revenue Distribution	\$5,395,329	\$0	\$5,395,32
Transportation & Infrastructure			.,,,
Highway Distributions to Local Governments	\$8,873,082	\$0	\$8,873,08
Public Safety	\$2,685	\$0	\$2,68
Public Works	\$1,197,499	\$828 <i>,</i> 396	\$2,025,89
Transportation	\$6,696,486	\$0	\$6,696,48
Total Transportation & Infrastructure	\$16,769,752	\$828,396	\$17,598,14
Total Lawrence County Spending	\$289,872,083	\$3,568,132	\$293,440,213

	Licking Coun	ty		FY 2023
	County Seat Newark		181,359 2022	Population
	Square Miles 686		\$55,665 2022	Per Capita Income
(Category	Subsidy	Capital	Total
COVID-19 Relief				
Agriculture		\$435,865	\$0	\$435 <i>,</i> 865
Development		\$60,783,415	\$0	\$60,783,415
Jobs and Famil	y Services	\$29,545	\$0	\$29,545
Mental Health	and Addiction Services	\$329,600	\$0	\$329,600
Natural Resour	rces	\$0	\$229,613	\$229,613
Office of Budge	et and Management	\$10,148,362	\$0	\$10,148,362
Ohio Facilities Commission	Construction	\$0	\$2,989,280	\$2,989,280
Total COVID-19 R	elief	\$71,726,787	\$3,218,893	\$74,945,680
Education				
Arts Council		\$95,407	\$0	\$95,407
Education		\$160,463,608	\$0	\$160,463,608
Higher Educati	on	\$12,726,440	\$1,869,461	\$14,595,900
Ohio Facilities Commission	Construction	\$0	\$7,267,443	\$7,267,443
Ohio History Co	onnection	\$255 <i>,</i> 478	\$0	\$255,478
Total Education		\$173,540,933	\$9,136,904	\$182,677,836
General Governm	nent			
Adjutant Gene	ral	\$5,805	\$0	\$5,805
Administrative	Services	\$0	\$305,716	\$305,716
Agriculture		\$351,230	\$2,195,754	\$2,546,984
Bureau of Wor	kers' Compensation	\$367,342	\$0	\$367,342
Commerce		\$283,551	\$1,295,699	\$1,579,250
Development		\$53,217,744	\$199,354	\$53,417,098
Environmental	Protection	\$184,169	\$0	\$184,169
Natural Resour	rces	\$75,690	\$1,131,363	\$1,207,053
Secretary of St	ate	\$140,168	\$0	\$140,168
Total General Gov	vernment	\$54,625,699	\$5,127,886	\$59,753,58

Ohio Legislative Service Commission

Category	Subsidy	Capital	Total
Health & Human Services	Subsidy	Capital	Total
Aging	\$775,858	\$0	\$775,858
Developmental Disabilities	\$18,948,369	\$402,643	\$19,351,01
Embalmers and Funeral Directors Board	\$1,000	\$0	\$1,00
Health	\$580,839	\$0	\$580,839
Jobs and Family Services	\$9,336,737	\$0	\$9,336,73
Medicaid	\$260,879,119	\$0	\$260,879,119
Mental Health and Addiction Services	\$2,692,924	\$2,550	\$2,695,47
Opportunities for Ohioans with Disabilities	\$512,175	\$0	\$512,17
Veterans' Services	\$5,783	\$0	\$5,78
Total Health & Human Services	\$293,732,804	\$405,193	\$294,137,99
Justice & Corrections			
Adjutant General	\$0	\$400,360	\$400,36
Attorney General	\$292,131	\$0	\$292,13
Judiciary/Supreme Court	\$153,983	\$0	\$153,98
Public Defender	\$1,513,682	\$0	\$1,513,68
Public Safety	\$700,451	\$0	\$700,45
Rehabilitation & Correction	\$1,347,998	\$0	\$1,347,99
Youth Services	\$324,147	\$0	\$324,14
Total Justice & Corrections	\$4,332,392	\$400,360	\$4,732,75
Revenue Distribution	1	1	
Revenue Distribution	\$17,713,992	\$0	\$17,713,992
Total Revenue Distribution	\$17,713,992	\$0	\$17,713,99
I	<i>\\\\\\\\\\\\\</i>	Ψ	<i>\\\\\\\\\\\\\</i>
Transportation & Infrastructure		i	
Highway Distributions to Local Governments	\$18,181,582	\$0	\$18,181,58
Public Safety	\$7,891	\$0	\$7,89
Public Works	\$600,000	\$4,594,915	\$5,194,91
Transportation	\$12,086,541	\$0	\$12,086,54
Total Transportation & Infrastructure	\$30,876,014	\$4,594,915	\$35,470,92

Logan County

	County Seat Bellefor	ntaine	46,040 2	2022 Population
	Square Miles 460		\$48,607 2	2022 Per Capita Income
C	ategory	Subsidy	Capital	Total
COVID-19 Relief				
Development		\$3,900	\$	\$3,900
Jobs and Family	/ Services	\$26,298	\$	\$26,298
Natural Resour	ces	\$0	\$49,70	\$49,702
Office of Budge	et and Management	\$5,690,439	\$	\$5,690,439
Ohio Facilities (Commission	Construction	\$0	\$796,35	6 \$796,356
Total COVID-19 Re	elief	\$5,720,637	\$846,05	\$6,566,695
Education				
Arts Council		\$31,830	\$	0 \$31,830
Education		\$53,706,102	\$	0 \$53,706,102
Total Education		\$53,737,932	\$	\$53,737,932
General Governm	ent			
Adjutant Gener	al	\$624	\$	\$624
Administrative	Services	\$0	\$22	8 \$228
Agriculture		\$220,603	\$	\$220,603
Bureau of Worl	kers' Compensation	\$107,285	\$	\$107,285
Commerce		\$104,626	\$	\$104,626
Development		\$2,502,071	\$492,16	\$2,994,233
Environmental	Protection	\$171,905	\$	\$171,905
Natural Resour	ces	\$1,281,481	\$991,28	\$2,272,763
Secretary of Sta	ate	\$148,865	\$	0 \$148,865
Total General Gov	vernment	\$4,537,460	\$1,483,67	\$6,021,132

Category	Subsidy	Capital	Total
Health & Human Services	Subsidy	Capital	TOTAL
Aging	\$312,675	\$0	\$312,675
Developmental Disabilities	\$418,727	\$182,950	\$601,67
Embalmers and Funeral Directors Board	\$1,000	\$102,550	\$1,000
Health	\$117,133	\$0	\$117,133
Jobs and Family Services	\$2,664,734	\$0	\$2,664,73
Medicaid	\$67,049,484	\$0	\$67,049,48
Mental Health and Addiction Services	\$7,269	\$0	\$7,26
Opportunities for Ohioans with Disabilities	\$106,283	\$0	\$106,28
Veterans' Services	\$4,338	\$0	\$4,33
Total Health & Human Services	\$70,681,643	\$182,950	\$70,864,59
	1	I	
lustice & Corrections	¢202.002	40	
Attorney General	\$203,092	\$0	\$203,09
Public Defender	\$635,705	\$0	\$635,70
Public Safety	\$159,420	\$0	\$159,42
Rehabilitation & Correction	\$195,052	\$139,000	\$334,05
Youth Services	\$295,498	\$0	\$295,49
Total Justice & Corrections	\$1,488,767	\$139,000	\$1,627,76
Revenue Distribution			
Revenue Distribution	\$5,016,713	\$0	\$5,016,71
Total Revenue Distribution	\$5,016,713	\$0	\$5,016,71
Transportation 9 Infrastructure	1	I	
Transportation & Infrastructure			
Highway Distributions to Local Governments	\$9,437,782	\$0	\$9,437,78
Public Safety	\$1,326	\$0	\$1,32
Public Works	\$0	\$1,345,304	\$1,345,30
Transportation	\$5,228,387	\$0	\$5,228,38
Total Transportation & Infrastructure	\$14,667,495	\$1,345,304	\$16,012,79

Lorain	County
--------	--------

	Lorain Count	У		FY 2023
	County Seat Elyria		316,268	2022 Population
	Square Miles 495			2022 Per Capita Income
	ategory	Subsidy	Capital	Total
COVID-19 Relief		Subsidy	Cupitur	
Development		\$6,312,411		\$0 \$6,312,411
Jobs and Family	/ Services	\$14,311		\$0 \$14,311
-	and Addiction Services	\$92,000		\$0 \$92,000
Office of Budge	t and Management	\$18,442,567		\$0 \$18,442,567
Ohio Facilities C Commission	-	\$0	\$4,022,9	
Total COVID-19 Re	Fotal COVID-19 Relief		\$4,022,9	99 \$28,884,288
Education				1
Arts Council		\$172,724		\$0 \$172,724
Education		\$286,968,559		\$0 \$286,968,559
Higher Educatio	on	\$30,970,683	\$2,122,6	01 \$33,093,285
Ohio Facilities C Commission	Construction	\$0	\$885,5	37 \$885,537
Ohio History Co	onnection	\$2,000		\$0 \$2,000
Total Education		\$318,113,966	\$3,008,1	38 \$321,122,105
General Governm	ent			
Adjutant Gener	al	\$280		\$0 \$280
Administrative	Services	\$0	\$16,2	62 \$16,262
Agriculture		\$186,133		\$0 \$186,133
Architects Boar	d	\$300		\$0 \$300
Bureau of Work	kers' Compensation	\$598,116		\$0 \$598,116
Commerce		\$883,846		\$0 \$883,846
Development		\$3,123,962	\$128,0	18 \$3,251,980
Environmental	Protection	\$300,540		\$0 \$300,540
Natural Resour	ces	\$209,634	\$1,780,4	48 \$1,990,081
Secretary of Sta	ate	\$653,862		\$0 \$653,862
Total General Gov	vernment	\$5,956,673	\$1,924,7	28 \$7,881,400

Lorain County			FY 202
Category	Subsidy	Capital	Total
Health & Human Services		. 1	
Aging	\$2,824,404	\$0	\$2,824,404
Commission on Minority Health	\$181,127	\$0	\$181,127
Developmental Disabilities	\$9,440,554	\$0	\$9,440,554
Embalmers and Funeral Directors Board	\$7,075	\$0	\$7,07
Health	\$1,799,190	\$0	\$1,799,190
Jobs and Family Services	\$18,466,817	\$0	\$18,466,81
Medicaid	\$447,261,823	\$0	\$447,261,823
Mental Health and Addiction Services	\$2,794,527	\$329,997	\$3,124,524
Opportunities for Ohioans with Disabilities	\$1,148,054	\$0	\$1,148,054
Veterans' Services	\$16,142	\$0	\$16,142
Total Health & Human Services	\$483,939,713	\$329,997	\$484,269,71
	I	I	
Iustice & Corrections	40 AF 64 0	<u> </u>	
Attorney General	\$845,613	\$0	\$845,613
Judiciary/Supreme Court	\$159,470	\$0	\$159,47
Public Defender	\$2,358,870	\$0	\$2,358,87
Public Safety	\$596,184	\$0	\$596,18
Rehabilitation & Correction	\$6,443,136	\$3,332,492	\$9,775,62
Youth Services	\$1,096,951	\$0	\$1,096,95
Total Justice & Corrections	\$11,500,224	\$3,332,492	\$14,832,71
Revenue Distribution			
Revenue Distribution	\$43,662,892	\$0	\$43,662,89
Total Revenue Distribution	\$43,662,892	\$0	\$43,662,89
Transportation & Infrastructure		I	
Highway Distributions to Local			
Governments	\$26,366,766	\$0	\$26,366,76
Public Safety	\$14,437	\$0	\$14,43
Public Works	\$2,079,945	\$5,254,096	\$7,334,04
Transportation	\$14,215,374	\$0	\$14,215,37
Total Transportation & Infrastructure	\$42,676,522	\$5,254,096	\$47,930,61
I			
Total Lorain County Spending	\$930,711,279	\$17,872,450	\$948,583,

	Lucas County	7		FY 2023
	County Seat Toledo		426,643 2	2022 Population
	Square Miles 343		\$53,428 2	2022 Per Capita Income
C	ategory	Subsidy	Capital	Total
COVID-19 Relief				
Development		\$28,499,808	\$	0 \$28,499,808
Jobs and Family	Services	\$561,153	\$	0 \$561,153
Mental Health a	and Addiction Services	\$37,600	\$	0 \$37,600
Natural Resource	ces	\$0	\$61,31	3 \$61,313
Office of Budge	t and Management	\$22,425,897	\$	0 \$22,425,897
Ohio Facilities C Commission	Ohio Facilities Construction Commission		\$4,862,19	5 \$4,862,195
Total COVID-19 Re	elief	\$51,524,458	\$4,923,50	\$\$56,447,966
Education				
Arts Council		\$831,084	\$	0 \$831,084
Broadcast Educ Commission	ational Media	\$334,377	\$266,00	0 \$600,377
Education	Education		\$	0 \$555,513,704
Higher Educatio	Higher Education		\$16,992,77	4 \$143,831,614
Ohio Facilities C Commission	Construction	\$0	\$432,15	7 \$432,157
Ohio History Co	nnection	\$2	\$	0 \$2
Total Education		\$683,518,006	\$17,690,93	1 \$701,208,938

Category	Subsidy	Capital	Total
neral Government		· · · · ·	
Agriculture	\$825,543	\$0	\$825,543
Air Quality Development Authority	\$14,418	\$0	\$14,418
Architects Board	\$100	\$0	\$10
Bureau of Workers' Compensation	\$527,806	\$0	\$527,80
Commerce	\$979,726	\$0	\$979,72
Development	\$23,625,409	\$56,124	\$23,681,53
Environmental Protection	\$1,159,472	\$0	\$1,159,472
Lake Erie Commission	\$56,699	\$0	\$56,699
Natural Resources	\$691,737	\$4,547,877	\$5,239,61
Public Utilities Commission	\$31,643	\$0	\$31,64
Socratary of State	\$576,201	\$0	\$576,20
Secretary of State	Ş370,201	ΨŪ	+0,0)=0
al General Government	\$28,488,754	\$4,604,001	\$33,092,75
•		· · · · · · · · · · · · · · · · · · ·	
al General Government		· · · · · · · · · · · · · · · · · · ·	\$33,092,75
al General Government alth & Human Services	\$28,488,754	\$4,604,001	
al General Government alth & Human Services Aging	\$28,488,754 \$3,511,701	\$4,604,001 \$0	\$33,092,75 \$3,511,70
al General Government alth & Human Services Aging Commission on Minority Health	\$28,488,754 \$3,511,701 \$474,076	\$4,604,001 \$0 \$0	\$33,092,75 \$3,511,70 \$474,07 \$25,225,67
al General Government alth & Human Services Aging Commission on Minority Health Developmental Disabilities Embalmers and Funeral Directors Board	\$28,488,754 \$3,511,701 \$474,076 \$25,197,978	\$4,604,001 \$0 \$0 \$27,700	\$33,092,75 \$3,511,70 \$474,07
al General Government alth & Human Services Aging Commission on Minority Health Developmental Disabilities Embalmers and Funeral Directors	\$28,488,754 \$3,511,701 \$474,076 \$25,197,978 \$54,600	\$4,604,001 \$0 \$27,700 \$0	\$33,092,75 \$3,511,70 \$474,07 \$25,225,67 \$54,60 \$5,845,59
alth & Human Services Aging Commission on Minority Health Developmental Disabilities Embalmers and Funeral Directors Board Health	\$28,488,754 \$3,511,701 \$474,076 \$25,197,978 \$54,600 \$5,845,597	\$4,604,001 \$0 \$0 \$27,700 \$0 \$0	\$33,092,75 \$3,511,70 \$474,07 \$25,225,67 \$54,60 \$5,845,59 \$40,294,56
alth & Human Services Aging Commission on Minority Health Developmental Disabilities Embalmers and Funeral Directors Board Health Jobs and Family Services	\$28,488,754 \$3,511,701 \$474,076 \$25,197,978 \$54,600 \$5,845,597 \$40,294,560	\$4,604,001 \$0 \$0 \$27,700 \$0 \$0 \$0 \$0 \$0 \$0 \$0 \$0 \$0 \$0 \$0 \$0 \$0 \$0	\$33,092,75 \$3,511,70 \$474,07 \$25,225,67 \$54,60 \$5,845,59 \$40,294,56 \$951,899,47
alth & Human Services Aging Commission on Minority Health Developmental Disabilities Embalmers and Funeral Directors Board Health Jobs and Family Services Medicaid	\$28,488,754 \$3,511,701 \$474,076 \$25,197,978 \$54,600 \$5,845,597 \$40,294,560 \$951,899,471	\$4,604,001 \$0 \$0 \$27,700 \$0 \$0 \$0 \$0 \$0 \$0 \$0 \$0 \$0	\$33,092,75 \$3,511,70 \$474,07 \$25,225,67 \$54,60 \$5,845,59 \$40,294,56 \$951,899,47 \$5,399,17
alth & Human Services Aging Commission on Minority Health Developmental Disabilities Embalmers and Funeral Directors Board Health Jobs and Family Services Medicaid Mental Health and Addiction Services	\$28,488,754 \$3,511,701 \$474,076 \$25,197,978 \$54,600 \$5,845,597 \$40,294,560 \$951,899,471 \$4,352,432	\$4,604,001 \$0 \$0 \$0 \$0 \$27,700 \$0 \$0 \$0 \$0 \$0 \$0 \$0 \$0 \$0 \$1,046,738 \$0	\$33,092,75 \$3,511,70 \$474,07 \$25,225,67 \$54,60

Lucas County			FY 2023
Category	Subsidy	Capital	Total
Justice & Corrections			
Adjutant General	\$946	\$10,895	\$11,841
Attorney General	\$950,289	\$0	\$950,289
Judiciary/Supreme Court	\$68,807	\$0	\$68,807
Public Defender	\$10,007,687	\$0	\$10,007,687
Public Safety	\$375,753	\$0	\$375,753
Rehabilitation & Correction	\$7,971,738	\$156,949	\$8,128,687
Youth Services	\$4,305,402	\$0	\$4,305,402
Total Justice & Corrections	\$23,680,622	\$167,844	\$23,848,466
Revenue Distribution	' '	·	
Revenue Distribution	\$64,593,921	\$0	\$64,593,921
Total Revenue Distribution	\$64,593,921	\$0	\$64,593,921
Transportation & Infrastructure			
Highway Distributions to Local Governments	\$30,608,166	\$0	\$30,608,166
Public Safety	\$25,909	\$0	\$25,909
Public Works	\$0	\$123,970	\$123,970
Transportation	\$29,583,022	\$0	\$29,583,022
Total Transportation & Infrastructure	\$60,217,097	\$123,970	\$60,341,067
Total Lucas County Spending	\$1,944,396,346	\$28,584,692	\$1,972,981,041

Madison County

	County Seat London		43,540	2022 Population
	Square Miles 467		\$52,295	2022 Per Capita Income
C	Category	Subsidy	Capital	Total
COVID-19 Relief				
Jobs and Family	y Services	\$9,718		\$0 \$9,718
Office of Budge	et and Management	\$3,309,655		\$0 \$3,309,655
Ohio Facilities (Commission	Construction	\$0	\$1,060,0	00 \$1,060,000
Total COVID-19 R	elief	\$3,319,373	\$1,060,0	00 \$4,379,373
Education				
Arts Council		\$4,254		\$0 \$4,254
Education		\$34,668,552		\$0 \$34,668,552
Ohio Facilities (Commission	Construction	\$0	\$63,2	65 \$63,265
Fotal Education		\$34,672,806	\$63,2	65 \$34,736,071
General Governm	ent			
Adjutant Gener	ral	\$1,989		\$0 \$1,989
Agriculture		\$133,729		\$0 \$133,729
Bureau of Wor	kers' Compensation	\$112,921		\$0 \$112,921
Commerce	Commerce			\$0 \$119,882
Development		\$121,760		\$0 \$121,760
Environmental	Environmental Protection			\$0 \$283,987
Natural Resour	ces	\$9,000	\$44,1	74 \$53,174
Secretary of Sta	ate	\$19,891		\$0 \$19,891
Total General Gov	vernment	\$803,159	\$44,1	74 \$847,333

Madison County	Subsidy	Capital	Total
	Subsidy	Capital	TOLAI
Health & Human Services	¢242.440	¢0.	¢242.440
Aging	\$213,149	\$0	\$213,149
Developmental Disabilities	\$307,169	\$0	\$307,169
Embalmers and Funeral Directors Board	\$2,400	\$0	\$2,400
Health	\$191,060	\$0	\$191,060
Jobs and Family Services	\$2,942,033	\$0	\$2,942,033
Medicaid	\$57,189,308	\$0	\$57,189,308
Mental Health and Addiction Services	\$9,690	\$0	\$9,690
Veterans' Services	\$2,000	\$0	\$2,000
Total Health & Human Services	\$60,856,809	\$0	\$60,856,809
Justice & Corrections			
Attorney General	\$136,493	\$2,532,620	\$2,669,113
Public Defender	\$327,943	\$2,552,626	\$327,943
Public Safety	\$93,826	\$0	\$93,826
Rehabilitation & Correction	\$0	\$7,030,573	\$7,030,573
Youth Services	\$190,269	\$0	\$190,269
Total Justice & Corrections	\$748,531	\$9,563,193	\$10,311,724
	Ψ 7 τ0,331	<i>\$5,505,155</i>	<i>410,311,72</i> -
Revenue Distribution	i	i	
Revenue Distribution	\$4,694,224	\$0	\$4,694,224
Total Revenue Distribution	\$4,694,224	\$0	\$4,694,224
Transportation & Infrastructure			
Highway Distributions to Local	¢0.470.400	60	<u> </u>
Governments	\$8,478,499	\$0	\$8,478,499
Public Safety	\$1,255	\$0	\$1,255
Transportation	\$4,070,003	\$0	\$4,070,003
Total Transportation & Infrastructure	\$12,549,757	\$0	\$12,549,757
Total Madison County Spending	\$117,644,659	\$10,730,632	\$128,375,291

Mahoning County

	County Seat	Youngstown	I	225,636	2022	2 Population
	Square Miles	424		\$51,765	2022	2 Per Capita Income
C	ategory		Subsidy	Capital		Total
COVID-19 Relief						
Development		Ì	\$8,244,437		\$0	\$8,244,437
Jobs and Family	/ Services		\$30,000		\$0	\$30,000
Mental Health	and Addiction S	ervices	\$83,200		\$0	\$83,200
Office of Budge	t and Managen	nent	\$17,244,588		\$0	\$17,244,588
Ohio Facilities (Commission	Construction		\$0	\$6,007,4	.97	\$6,007,497
Total COVID-19 Re	elief		\$25,602,225	\$6,007,4	.97	\$31,609,722
ducation						
Arts Council			\$149,776		\$0	\$149,776
Broadcast Educ Commission	ational Media		\$74,633		\$0	\$74,633
Education			\$254,314,104		\$0	\$254,314,104
Higher Education	on		\$52,859,264	\$6,967,7	29	\$59,826,993
Ohio Facilities (Commission	Construction		\$0	\$297,5	34	\$297,534
Ohio History Co	onnection		\$135,032		\$0	\$135,032
otal Education		,	\$307,532,809	\$7,265,2	.63	\$314,798,072
General Governm	ent					
Adjutant Gener	al		\$485		\$0	\$485
Agriculture			\$235,855	\$500,0	00	\$735 <i>,</i> 855
Bureau of Worl	kers' Compensa	tion	\$656,338		\$0	\$656,338
Commerce			\$610,114		\$0	\$610,114
Commission on Affairs	Hispanic & Lat	ino	\$80,081		\$0	\$80,081
Development			\$28,626,751	\$6,6	35	\$28,633,386
Environmental	Protection		\$787,630		\$0	\$787,630
Natural Resour	ces		\$67,866	\$1,059,2	96	\$1,127,162
Secretary of Sta	ate		\$340,237		\$0	\$340,237
Fotal General Gov	vernment		\$31,405,357	\$1,565,9	31	\$32,971,288

Mahoning County			FY 202
Category	Subsidy	Capital	Total
Health & Human Services			
Aging	\$2,267,411	\$0	\$2,267,412
Commission on Minority Health	\$255,177	\$0	\$255,177
Developmental Disabilities	\$12,709,400	\$500,000	\$13,209,40
Health	\$2,213,080	\$0	\$2,213,080
Jobs and Family Services	\$19,027,239	\$0	\$19,027,23
Medicaid	\$512,746,497	\$0	\$512,746,49
Mental Health and Addiction Services	\$4,375,524	\$653 <i>,</i> 438	\$5,028,96
Opportunities for Ohioans with Disabilities	\$332,885	\$0	\$332,88
Veterans' Services	\$11,290	\$0	\$11,29
Total Health & Human Services	\$553,938,503	\$1,153,438	\$555,091,94
Justice & Corrections		I.	
Attorney General	\$670,089	\$0	\$670,08
Judiciary/Supreme Court	\$153,225	\$0	\$153,22
Public Defender	\$1,679,649	\$0	\$1,679,64
Public Safety	\$465,324	\$336	\$465,66
Rehabilitation & Correction	\$3,767,214	\$2,028,593	\$5,795,80
Youth Services	\$1,471,246	\$0	\$1,471,24
Total Justice & Corrections	\$8,206,747	\$2,028,929	\$10,235,67
Revenue Distribution	I	I	
Revenue Distribution	\$30,284,789	\$0	\$30,284,78
Total Revenue Distribution	\$30,284,789	\$0	\$30,284,78
		• -	, ., .
Transportation & Infrastructure	1	i	
Highway Distributions to Local Governments	\$18,853,589	\$0	\$18,853,58
Public Safety	\$14,736	\$0	\$14,73
Public Works	\$1,806,509	\$4,278,533	\$6,085,04
Transportation	\$11,866,678	\$0	\$11,866,67
Total Transportation & Infrastructure	\$32,541,512	\$4,278,533	\$36,820,04

Marion County

	County Seat Marion		64,642	2022 Population
	Square Miles 409		\$42,382	2022 Per Capita Income
C	Category	Subsidy	Capital	Total
COVID-19 Relief				
Development		\$2,044,180		\$0 \$2,044,180
Jobs and Family	y Services	\$54,692		\$0 \$54,692
Mental Health	and Addiction Services	\$30,400		\$0 \$30,400
Office of Budge	et and Management	\$7,550,245	:	\$0 \$7,550,245
Ohio Facilities (Commission	Construction	\$0	\$1,034,3	13 \$1,034,313
Total COVID-19 Re	elief	\$9,679,517	\$1,034,3	13 \$10,713,830
Education				
Arts Council		\$142,403		\$0 \$142,403
Education		\$99,919,846		\$0 \$99,919,846
Higher Education	on	\$8,567,922	\$1,814,3	70 \$10,382,292
Ohio Facilities (Commission	Construction	\$0	\$354,4	\$354,485
Ohio History Co	onnection	\$382,453		\$0 \$382,453
Total Education		\$109,012,624	\$2,168,8	\$111,181,479
General Governm	ent			
Administrative	Services	\$0	\$2	28 \$228
Agriculture		\$195,956	\$343,4	22 \$539,378
Bureau of Worl	kers' Compensation	\$11,292	:	\$0 \$11,292
Commerce		\$75,033		\$0 \$75,033
Development		\$1,061,290	\$49,7	22 \$1,111,012
Environmental	Protection	\$37,848		\$0 \$37,848
Natural Resour	ces	\$848,171	\$6,8	32 \$855,003
Secretary of Sta	ate	\$79,119		\$0 \$79,119
Total General Gov				

Iarion County	Subsidy	Capital	Total
Category Health & Human Services	Subsidy	Capital	TOLAI
	¢700.042	ćo	¢700.04
Aging	\$769,043	\$0	\$769,043
Developmental Disabilities	\$1,151,145	\$7,885	\$1,159,03
Embalmers and Funeral Directors Board	\$4,750	\$0	\$4,750
Health	\$506,975	\$0	\$506,97
Jobs and Family Services	\$4,181,447	\$0	\$4,181,44
Medicaid	\$147,313,217	\$0	\$147,313,21
Mental Health and Addiction Services	\$1,898,577	\$0	\$1,898,57
Opportunities for Ohioans with Disabilities	\$91,693	\$0	\$91,693
Veterans' Services	\$500	\$0	\$500
otal Health & Human Services	\$155,917,347	\$7,885	\$155,925,23
ustice & Corrections			
Attorney General	\$217,541	\$0	\$217,54
Judiciary/Supreme Court	\$220	\$0	\$217,54
Public Defender	\$924,864	\$0	\$924,86
		\$0	\$924,80
Public Safety	\$132,708		
Rehabilitation & Correction	\$1,001,754	\$5,278,491	\$6,280,24
Youth Services	\$2,788,579	\$0	\$2,788,57
otal Justice & Corrections	\$5,065,666	\$5,278,491	\$10,344,15
Revenue Distribution			
Revenue Distribution	\$6,771,100	\$0	\$6,771,10
otal Revenue Distribution	\$6,771,100	\$0	\$6,771,10
ransportation & Infrastructure			
Highway Distributions to Local Governments	\$9,705,549	\$0	\$9,705,54
Public Safety	\$3,497	\$0	\$3,49
Public Works	\$179,650	\$1,835,341	\$2,014,99
Transportation	\$4,547,087	\$1,835,341	\$2,014,99
	\$14,435,783	\$1,835,341	\$16,271,12
Total Transportation & Infrastructure			

Medina County

	County Seat Medina		183,512 202	22 Population
	Square Miles 425		\$65,702 202	22 Per Capita Income
Category		Subsidy	Capital	Total
COVID-19 Relief				
Development		\$612,114	\$0	\$612,114
Mental Health	and Addiction Services	\$105,750	\$0	\$105,750
Office of Budge	et and Management	\$12,947,898	\$0	\$12,947,898
Ohio Facilities (Commission	Construction	\$0	\$2,166,752	\$2,166,752
Total COVID-19 R	elief	\$13,665,762	\$2,166,752	\$15,832,514
Education				
Arts Council		\$17,464	\$0	\$17,464
Education	Education		\$0	\$121,976,030
Higher Education	Higher Education		\$876,750	\$1,212,844
Ohio Facilities Construction Commission		\$0	\$75,431	\$75,431
Total Education		\$122,329,588	\$952,181	\$123,281,769
General Governm	ent			
Adjutant Gener	al	\$695	\$0	\$695
Agriculture		\$206,206	\$0	\$206,206
Architects Boar	ď	\$100	\$0	\$100
Bureau of Worl	kers' Compensation	\$208,650	\$0	\$208,650
Commerce	Commerce		\$0	\$377,711
Development		\$306,069	\$0	\$306,069
Environmental	Environmental Protection		\$0	\$65,205
Natural Resour	Natural Resources		\$4,183,844	\$6,825,764
Public Utilities Commission		\$5,235	\$0	\$5,235
Secretary of Sta	Secretary of State		\$0	\$168,461
Total General Gov	vernment	\$3,980,252	\$4,183,844	\$8,164,096

Catogony	Subsidy	Capital	Total
Category Health & Human Services	Subsidy	Capital	TOTAL
	¢1 47E 010	\$0	¢1 40E 010
Aging	\$1,425,818		\$1,425,818
Developmental Disabilities	\$7,662,725	\$422,337	\$8,085,063
Embalmers and Funeral Directors Board	\$6,000	\$0	\$6,000
Health	\$710,604	\$0	\$710,604
Jobs and Family Services	\$5,290,125	\$0	\$5,290,12
Medicaid	\$170,964,821	\$0	\$170,964,82
Mental Health and Addiction Services	\$3,230,908	\$414,876	\$3,645,78
Opportunities for Ohioans with Disabilities	\$150,460	\$0	\$150,46
Veterans' Services	\$9,433	\$0	\$9,433
Total Health & Human Services	\$189,450,894	\$837,213	\$190,288,10
Justice & Corrections	1	·	
	ćo	¢c0 100	¢c0.10
Adjutant General	\$0	\$60,100	\$60,10
Attorney General	\$270,311	\$0	\$270,31
Judiciary/Supreme Court	\$1,312	\$0	\$1,31
Public Defender	\$1,246,658	\$0	\$1,246,65
Public Safety	\$410,773	\$0	\$410,77
Rehabilitation & Correction	\$1,082,296	\$100,000	\$1,182,29
Youth Services	\$883,462	\$0	\$883,46
Total Justice & Corrections	\$3,894,812	\$160,100	\$4,054,91
Revenue Distribution			
Revenue Distribution	\$22,070,478	\$0	\$22,070,47
Total Revenue Distribution	\$22,070,478	\$0	\$22,070,47
Transportation & Infrastructure	I.	I	
Highway Distributions to Local	¢16 602 002	60	616 CO2 O2
Governments	\$16,602,992	\$0	\$16,602,99
Public Safety	\$3,783	\$0	\$3,78
Public Works	\$0	\$5,218,627	\$5,218,62
Transportation	\$10,295,298	\$0	\$10,295,29
Total Transportation & Infrastructure	\$26,902,073	\$5,218,627	\$32,120,70

Meigs County

	County Seat Pomeroy		21,969 202	22 Population
	Square Miles 436		\$42,061 202	2 Per Capita Income
C	ategory	Subsidy	Capital	Total
COVID-19 Relief				
Development		\$1,824,316	\$0	\$1,824,316
Jobs and Family	y Services	\$40,000	\$0	\$40,000
Office of Budge	et and Management	\$1,914,214	\$0	\$1,914,214
Ohio Facilities (Commission	Ohio Facilities Construction		\$714,754	\$714,754
Total COVID-19 Re	elief	\$3,778,530	\$714,754	\$4,493,284
Education				
Arts Council		\$14,240	\$0	\$14,240
Education		\$31,441,574	\$0	\$31,441,574
Higher Education		\$0	\$51,372	\$51,372
Ohio Facilities Construction Commission		\$0	\$118,814	\$118,814
Ohio History Co	Ohio History Connection		\$0	\$6,592
Fotal Education		\$31,462,406	\$170,186	\$31,632,592
General Governm	ent			
Agriculture		\$153,245	\$0	\$153,245
Bureau of Worl	Bureau of Workers' Compensation		\$0	\$116,947
Commerce	Commerce		\$0	\$81,580
Development		\$78,400	\$40,756	\$119,156
Environmental	Environmental Protection		\$0	\$24,618
Natural Resour	Natural Resources		\$350,933	\$416,853
Secretary of Sta	Secretary of State		\$0	\$57,199
Total General Gov	vernment	\$577,909	\$391,689	\$969,598

Ieigs County Category	Subsidy	Capital	Total
Health & Human Services	Subsidy	Capital	TOTAL
Aging	\$344,624	\$0	\$344,624
Developmental Disabilities	\$317,618	\$61,544	\$379,162
Embalmers and Funeral Directors	\$317,018	ŞU1,544	Ş373,10.
Board	\$1,000	\$0	\$1,000
Health	\$104,876	\$0	\$104,87
Jobs and Family Services	\$2,677,206	\$0	\$2,677,20
Medicaid	\$50,799,112	\$0	\$50,799,11
Mental Health and Addiction Services	\$1,430	\$0	\$1,43
Opportunities for Ohioans with Disabilities	\$916	\$0	\$91
Veterans' Services	\$930	\$0	\$93
Fotal Health & Human Services	\$54,247,712	\$61,544	\$54,309,25
ustice & Corrections			
Attorney General	\$137,653	\$0	\$137,65
Judiciary/Supreme Court	\$67,694	\$0	\$67,69
Public Defender	\$240,780	\$0	\$240,78
Public Safety	\$184,120	\$0	\$184,12
Rehabilitation & Correction	\$155,624	\$0	\$155,62
Youth Services	\$235,420	\$0	\$235,42
Total Justice & Corrections	\$1,021,291	\$0	\$1,021,29
Revenue Distribution	1	I	
Revenue Distribution	\$2,527,371	\$0	\$2,527,37
Fotal Revenue Distribution	\$2,527,371	\$0	\$2,527,37
1	+-,		<i>, _,,,</i>
Transportation & Infrastructure	1	1	
Highway Distributions to Local Governments	\$6,984,846	\$0	\$6,984,84
Public Safety	\$715	\$0	\$71
Public Works	\$0	\$1,017,770	\$1,017,77
Transportation	\$5,273,750	\$0	\$5,273,75
Total Transportation & Infrastructure	\$12,259,311	\$1,017,770	\$13,277,08
,	,		

Mercer County

	County Seat Celina		42,348 2	2022 Population
	Square Miles 444		\$61,832 2	2022 Per Capita Income
C	ategory	Subsidy	Capital	Total
COVID-19 Relief				
Development		\$458,149	\$	0 \$458,149
Jobs and Family	/ Services	\$2 <i>,</i> 549	\$	0 \$2,549
Mental Health a	and Addiction Services	\$32,000	\$	0 \$32,000
Office of Budge	t and Management	\$4,227,371	\$	0 \$4,227,371
Ohio Facilities Construction Commission		\$0	\$1,530,00	0 \$1,530,000
Total COVID-19 Re	elief	\$4,720,069	\$1,530,00	9 \$6,250,069
Education				
Arts Council		\$3,101	\$	0 \$3,101
Education		\$51,067,358	\$	0 \$51,067,358
Higher Education		\$0	\$26,74	3 \$26,743
Ohio Facilities Construction Commission		\$0	\$5,603,78	8 \$5,603,788
Ohio History Co	Ohio History Connection		\$	0 \$56,101
otal Education		\$51,126,560	\$5,630,53	1 \$56,757,091
General Governm	ent			
Agriculture		\$2,404,654	\$	0 \$2,404,654
Bureau of Work	kers' Compensation	\$157,554	\$	0 \$157,554
Commerce		\$230,447	\$	0 \$230,447
Development		\$348,615	\$	0 \$348,615
Environmental	Environmental Protection		\$	0 \$31,800
Natural Resour	ces	\$353,640	\$340,10	1 \$693,741
Secretary of Sta	ite	\$44,228	\$	0 \$44,228
Total General Gov	vernment	\$3,570,938	\$340,10	1 \$3,911,039

Mercer County			FY 202
Category	Subsidy	Capital	Total
Health & Human Services		. 1	
Aging	\$307,391	\$0	\$307,392
Developmental Disabilities	\$723,277	\$534,829	\$1,258,106
Embalmers and Funeral Directors Board	\$3,000	\$0	\$3,000
Health	\$337,450	\$0	\$337,450
Jobs and Family Services	\$2,203,507	\$0	\$2,203,50
Medicaid	\$39,626,695	\$0	\$39,626,69
Mental Health and Addiction Services	\$1,355,160	\$0	\$1,355,16
Opportunities for Ohioans with Disabilities	\$43,883	\$0	\$43,88
Veterans' Services	\$1,997	\$0	\$1,99
Fotal Health & Human Services	\$44,602,360	\$534,829	\$45,137,18
ustice & Corrections			
Attorney General	\$259,154	\$0	\$259,15
Public Defender	\$229,492	\$0	\$229 <i>,</i> 49
Public Safety	\$102,204	\$0	\$102,20
Youth Services	\$205,001	\$0	\$205 <i>,</i> 00
Total Justice & Corrections	\$795,851	\$0	\$795 <i>,</i> 85
Revenue Distribution			
Revenue Distribution	\$4,912,026	\$0	\$4,912,02
Total Revenue Distribution	\$4,912,026	\$0	\$4,912,02
1	+ '))	7 •	+ .,,.
Fransportation & Infrastructure	· · · · · · · · · · · · · · · · · · ·		
Highway Distributions to Local Governments	\$10,453,298	\$0	\$10,453,29
Public Safety	\$1,027	\$0	\$1,02
Public Works	\$0	\$2,235,300	\$2,235,30
Transportation	\$4,840,725	\$0	\$4,840,72
Fotal Transportation & Infrastructure	\$15,295,050	\$2,235,300	\$17,530,35
Total Mercer County Spending	\$125,022,854	\$10,270,761	\$135,293,61

Miami County	V
--------------	---

County Seat Troy		110,247 2022	2 Population
Square Miles 437		\$56,078 2022	2 Per Capita Income
Category	Subsidy	Capital	Total
COVID-19 Relief			
Development	\$1,873,903	\$0	\$1,873,903
Jobs and Family Services	\$3,050	\$0	\$3,050
Mental Health and Addiction Services	\$5,600	\$0	\$5,600
Office of Budget and Management	\$7,917,739	\$0	\$7,917,739
Ohio Facilities Construction Commission	\$0	\$2,265,705	\$2,265,70
Total COVID-19 Relief	\$9,800,292	\$2,265,705	\$12,065,997
Education			
Arts Council	\$22,250	\$0	\$22,250
Education	\$102,285,262	\$0	\$102,285,262
Higher Education	\$12,104,355	\$357,677	\$12,462,032
Ohio Facilities Construction Commission	\$0	\$52,718	\$52,718
Ohio History Connection	\$200,949	\$0	\$200,949
Total Education	\$114,612,816	\$410,395	\$115,023,211
General Government			
Agriculture	\$250,245	\$312,320	\$562,56
Bureau of Workers' Compensation	\$237,746	\$0	\$237,74
Commerce	\$196,235	\$0	\$196,23
Development	\$2,266,271	\$14,550	\$2,280,82
Environmental Protection	\$79,895	\$0	\$79,89
Natural Resources	\$0	\$575,161	\$575,16
Secretary of State	\$123,646	\$0	\$123,64
Total General Government	\$3,154,038	\$902,031	\$4,056,069

Category	Subsidy	Capital	Total
Health & Human Services			
Aging	\$673,453	\$0	\$673,453
Developmental Disabilities	\$544,702	\$152,609	\$697,311
Embalmers and Funeral Directors Board	\$2,500	\$0	\$2,500
Health	\$566,095	\$0	\$566,095
Jobs and Family Services	\$4,702,119	\$0	\$4,702,119
Medicaid	\$141,088,811	\$0	\$141,088,811
Mental Health and Addiction Services	\$2,960,906	\$500,000	\$3,460,906
Opportunities for Ohioans with Disabilities	\$84,162	\$0	\$84,162
Veterans' Services	\$4,630	\$0	\$4,630
Total Health & Human Services	\$150,627,378	\$652,609	\$151,279,987
Justice & Corrections		, i	
Adjutant General	\$1,057	\$0	\$1,05
Attorney General	\$232,399	\$0	\$232,39
Judiciary/Supreme Court	\$36,500	\$0	\$36,50
Public Defender	\$625,627	\$0	\$625,62
Public Safety	\$116,266	\$0	\$116,260
Rehabilitation & Correction	\$531,468	\$0	\$531,46
Youth Services	\$529,154	\$0	\$529,154
Total Justice & Corrections	\$2,072,471	\$0	\$2,072,47
Revenue Distribution	I	I	
Revenue Distribution	\$12,416,587	\$0	\$12,416,587
Total Revenue Distribution	\$12,416,587	\$0	\$12,416,587
I	<i>+)c</i> , <i>c</i> , <i>r</i> ,	* •	<i> </i>
Transportation & Infrastructure		i	
Highway Distributions to Local Governments	\$12,861,865	\$0	\$12,861,865
Public Safety	\$3,517	\$0	\$3,51
Public Works	\$0	\$375,000	\$375,000
Transportation	\$3,180,531	\$0	\$3,180,533
Total Transportation & Infrastructure	\$16,045,913	\$375,000	\$16,420,913
,			

Monroe County

	County Seat Woodsfi	eld	13,234 20	22 Population
	Square Miles 456		\$42,173 20	22 Per Capita Income
C	Category	Subsidy	Capital	Total
COVID-19 Relief				
Development		\$349,423	\$0	\$349,423
Jobs and Family	y Services	\$24,019	\$0	\$24,019
Office of Budge	et and Management	\$1,018,898	\$0	\$1,018,89
Ohio Facilities C Commission	Construction	\$0	\$751,101	\$751,10
Total COVID-19 Re	elief	\$1,392,340	\$751,101	\$2,143,441
Education				
Arts Council		\$1,920	\$0	\$1,920
Education		\$12,160,845	\$0	
Total Education		\$12,162,765	\$0	-
General Governm	ent	¢260,282	\$0	¢260.202
Agriculture		\$260,282	· ·	
Bureau of Workers' Compensation		\$28,500 \$28,602	\$0	. ,
	Commerce		\$0	. ,
Development	Destaulise	\$5,976,533	\$0	
Environmental		\$439,921	\$0	. ,
Natural Resour		\$1,149,276	\$40,305	
Secretary of Sta		\$31,128	\$0	
Total General Gov	rnment	\$7,914,242	\$40,305	\$7,954,548
Health & Human S	Services			
Aging		\$184,614	\$0	\$184,614
Developmental	Disabilities	\$130,885	\$0	\$130,88
Embalmers and Board	Funeral Directors	\$2,000	\$0	\$2,00
Health		\$35,028	\$0	\$35,028
Jobs and Family	y Services	\$1,060,421	\$0	\$1,060,42
Medicaid		\$20,724,771	\$0	\$20,724,773
Mental Health	and Addiction Services	\$913	\$0	\$913
Total Health & Hu	iman Services	\$22,138,632	\$0	\$22,138,632

Monroe County			FY 2023
Category	Subsidy	Capital	Total
Justice & Corrections			
Attorney General	\$126,321	\$0	\$126,321
Judiciary/Supreme Court	\$92,265	\$0	\$92,265
Public Defender	\$172,399	\$0	\$172,399
Public Safety	\$1,876,801	\$0	\$1,876,801
Rehabilitation & Correction	\$250,228	\$0	\$250,228
Youth Services	\$150,172	\$0	\$150,172
Total Justice & Corrections	\$2,668,186	\$0	\$2,668,186
Revenue Distribution			
Revenue Distribution	\$1,609,782	\$0	\$1,609,782
Total Revenue Distribution	\$1,609,782	\$0	\$1,609,782
Transportation & Infrastructure			
Highway Distributions to Local Governments	\$7,707,237	\$0	\$7,707,237
Public Safety	\$182	\$0	\$182
Public Works	\$400,000	\$1,416,832	\$1,816,832
Transportation	\$4,696,031	\$0	\$4,696,031
Total Transportation & Infrastructure	\$12,803,450	\$1,416,832	\$14,220,282
Total Monroe County Spending	\$60,689,397	\$2,208,238	\$62,897,634

Montgomery County

	County Seat Dayton		533,892	2022 Population
	Square Miles 463		\$55,114	2022 Per Capita Income
C	Category	Subsidy	Capital	Total
COVID-19 Relief				
Development		\$15,353,435		\$0 \$15,353,435
Jobs and Family	y Services	\$250,000		\$0 \$250,000
Mental Health	and Addiction Services	\$9,600		\$0 \$9,600
Office of Budge	et and Management	\$34,107,056	:	\$0 \$34,107,056
Ohio Facilities (Commission	Construction	\$0	\$6,421,0	\$6,421,000
Total COVID-19 R	elief	\$49,720,091	\$6,421,0	\$56,141,091
Total COVID-19 R	elief	\$49,720,091	\$6,421,0	\$56,141,091
	elief	\$49,720,091 \$991,743		\$\$56,141,091 \$0 \$991,743
Education				
Education Arts Council Broadcast Educ		\$991,743		\$0 \$991,743
Education Arts Council Broadcast Educ Commission	cational Media	\$991,743 \$402,266		\$0 \$991,743 \$0 \$402,266 \$0 \$577,395,933
Education Arts Council Broadcast Educ Commission Education	cational Media on	\$991,743 \$402,266 \$577,395,933		 \$0 \$991,743 \$402,266 \$577,395,933 \$74,395,701
Education Arts Council Broadcast Educ Commission Education Higher Education Ohio Facilities (cational Media on Construction	\$991,743 \$402,266 \$577,395,933 \$65,769,328	\$8,626,3 \$21,840,1	 \$0 \$991,743 \$402,266 \$577,395,933 \$74,395,701

Category	Subsidy	Capital	Total
neral Government			
Adjutant General	\$1,923	\$0	\$1,92
Administrative Services	\$0	\$11,028	\$11,02
Agriculture	\$348,404	\$400,000	\$748,40
Air Quality Development Authority	\$14,250	\$0	\$14,25
Architects Board	\$400	\$0	\$40
Bureau of Workers' Compensation	\$506,952	\$0	\$506,95
Commerce	\$1,100,574	\$0	\$1,100,57
Commission on Hispanic & Latino Affairs	\$70,478	\$0	\$70,47
Development	\$24,160,905	\$152,182	\$24,313,08
Environmental Protection	\$1,410,365	\$0	\$1,410,3
Lake Erie Commission	\$14,393	\$0	\$14,3
Natural Resources	\$535,810	\$73,150	\$608,9
Secretary of State	\$402,508	\$0	\$402,50
tal General Government	\$28,566,962	\$636,360	\$29,203,32
alth & Human Services			
Aging	\$3,967,007	\$0	\$3,967,00
Commission on Minority Health	\$503,759	\$0	\$503,7
Developmental Disabilities	\$11,589,208	\$296,950	\$11,886,1
Embalmers and Funeral Directors Board	\$62,235	\$0	\$62,23
Health	\$9,921,213	\$0	\$9,921,2
Jobs and Family Services	\$41,130,380	\$0	\$41,130,3
Medicaid	\$1,104,618,759	\$0	\$1,104,618,7
Mental Health and Addiction Services	\$6,971,571	\$134,526	\$7,106,09
Nursing Board	\$103,783	\$0	\$103,78
		\$0	\$942,60
Opportunities for Ohioans with Disabilities	\$942,609	ŶŨ	. ,

Montgomery County			FY 2023
Category	Subsidy	Capital	Total
Justice & Corrections			
Adjutant General	\$1,822	\$52,111	\$53,933
Attorney General	\$772,932	\$0	\$772,932
Judiciary/Supreme Court	\$49,992	\$0	\$49,992
Public Defender	\$10,004,097	\$0	\$10,004,097
Public Safety	\$983,265	\$0	\$983,265
Rehabilitation & Correction	\$11,860,801	\$590,604	\$12,451,406
Youth Services	\$10,214,290	\$0	\$10,214,290
Total Justice & Corrections	\$33,887,199	\$642,715	\$34,529,915
Revenue Distribution	· · · ·		
Revenue Distribution	\$88,795,573	\$0	\$88,795,573
Total Revenue Distribution	\$88,795,573	\$0	\$88,795,573
Transportation & Infrastructure			
Highway Distributions to Local Governments	\$39,522,861	\$0	\$39,522,861
Public Safety	\$30,102	\$0	\$30,102
Public Works	\$1,915,799	\$12,052,014	\$13,967,813
Transportation	\$11,631,127	\$0	\$11,631,127
Total Transportation & Infrastructure	\$53,099,889	\$12,052,014	\$65,151,903
Total Montgomery County Spending	\$2,078,946,231	\$50,650,126	\$2,129,596,360

Morgan County

				<u> </u>	
	County Seat	AcConnels	ville	13,668	2022 Population
	Square Miles 4	21		\$43,106	2022 Per Capita Income
(Category		Subsidy	Capital	Total
COVID-19 Relief					
Development			\$124,903		\$0 \$124,903
Jobs and Family	y Services		\$3,000		\$0 \$3,000
Natural Resour	ces		\$0	\$435,2	\$435,277
Office of Budge	et and Managem	ent	\$911,440		\$0 \$911,440
Ohio Facilities Commission	Construction		\$0	\$525,90	\$525,901
Total COVID-19 R	elief		\$1,039,343	\$961,1	78 \$2,000,521
Education					
Arts Council			\$4,650		\$0 \$4,650
Education	Education		\$15,439,847		\$0 \$15,439,847
Ohio History Co	Ohio History Connection		\$4,932		\$0 \$4,932
Total Education			\$15,449,429		\$0 \$15,449,429
General Governm	ent				
Agriculture			\$106,794		\$0 \$106,794
Bureau of Wor	Bureau of Workers' Compensation		\$21,568		\$0 \$21,568
Commerce	Commerce		\$60,197		\$0 \$60,197
Development	Development		\$433,556		\$0 \$433,556
Environmental	Environmental Protection		\$29,780		\$0 \$29,780
Natural Resour	ces		\$263,761	\$4,977,50	\$5,241,268
Secretary of Sta	ate		\$33,121		\$0 \$33,121
Total General Gov	vernment		\$948,777	\$4,977,50	\$5,926,284

Morgan County			FY 2023
Category	Subsidy	Capital	Total
Health & Human Services			
Aging	\$178,462	\$0	\$178,462
Developmental Disabilities	\$117,241	\$0	\$117,241
Embalmers and Funeral Directors Board	\$1,000	\$0	\$1,000
Health	\$46,331	\$0	\$46,331
Jobs and Family Services	\$1,870,356	\$0	\$1,870,356
Medicaid	\$24,793,287	\$0	\$24,793,287
Mental Health and Addiction Services	\$944	\$0	\$944
Total Health & Human Services	\$27,007,621	\$0	\$27,007,621
Justice & Corrections			
Adjutant General	\$0	\$124,324	\$124,324
Attorney General	\$80,608	\$0	\$80,608
Public Defender	\$92,261	\$0	\$92,261
Public Safety	\$181,673	\$0	\$181,673
Rehabilitation & Correction	\$249,788	\$0	\$249,788
Youth Services	\$112,133	\$0	\$112,133
Total Justice & Corrections	\$716,463	\$124,324	\$840,787
Revenue Distribution			
Revenue Distribution	\$1,551,363	\$0	\$1,551,363
Total Revenue Distribution	\$1,551,363	\$0	\$1,551,363
Transportation & Infrastructure			
Highway Distributions to Local Governments	\$6,888,124	\$0	\$6,888,124
Public Safety	\$416	\$0	\$416
Public Works	\$400,000	\$1,996,451	\$2,396,451
Transportation	\$5,575,639	\$0	\$5,575,639
Total Transportation & Infrastructure	\$12,864,179	\$1,996,451	\$14,860,630
Total Morgan County Spending	\$59,577,175	\$8,059,460	\$67,636,634

|--|

Morrow County

	County Seat M	lount Gilea	d	35,339	202	2 Population
	Square Miles 40	04		\$47,698	202	2 Per Capita Income
C	ategory		Subsidy	Capital		Total
COVID-19 Relief						
Jobs and Family	/ Services		\$9,766		\$0	\$9,766
Office of Budge	t and Manageme	ent	\$1,966,105		\$0	\$1,966,105
Ohio Facilities (Commission	Construction		\$0	\$500,0	00	\$500,000
Total COVID-19 Re	elief	ĺ	\$1,975,871	\$500,0	00	\$2,475,871
Education						
Arts Council			\$5,000		\$0	\$5,000
Education			\$28,294,737		\$0	\$28,294,737
Total Education			\$28,299,737		\$0	\$28,299,737
General Governm	ent					
Administrative	Services		\$0	\$4	56	\$456
Agriculture			\$156,564		\$0	\$156,564
Bureau of Work	kers' Compensatio	on	\$47,806		\$0	\$47,806
Commerce			\$68,791		\$0	\$68,791
Development			\$71,567		\$0	\$71,567
Environmental	Protection		\$27,436		\$0	\$27,436
Natural Resour	ces		\$47,532	\$86,3	65	\$133,897
Secretary of Sta	ate		\$46,692		\$0	\$46,692
Total General Gov	vernment		\$466,388	\$86,8	21	\$553,209

Morrow County			FY 2023
Category	Subsidy	Capital	Total
Health & Human Services			
Aging	\$369 <i>,</i> 383	\$0	\$369 <i>,</i> 383
Developmental Disabilities	\$401,186	\$0	\$401,186
Embalmers and Funeral Directors Board	\$1,000	\$0	\$1,000
Health	\$147,785	\$0	\$147,785
Jobs and Family Services	\$2,650,869	\$0	\$2,650,869
Medicaid	\$47,046,844	\$0	\$47,046,844
Mental Health and Addiction Services	\$162,053	\$0	\$162,053
Opportunities for Ohioans with Disabilities	\$145	\$0	\$145
Veterans' Services	\$1,000	\$0	\$1,000
Total Health & Human Services	\$50,780,265	\$0	\$50,780,265
	I	I	
Justice & Corrections	¢110.010	ćo	<u> </u>
Attorney General	\$119,949	\$0	\$119,949
Public Defender	\$348,844	\$0	\$348,844
Public Safety	\$353,047	\$0	\$353,047
Rehabilitation & Correction	\$382,804	\$0	\$382,804
Youth Services	\$232,985	\$0	\$232,985
Total Justice & Corrections	\$1,437,629	\$0	\$1,437,629
Revenue Distribution			
Revenue Distribution	\$3,599,187	\$0	\$3,599,187
Total Revenue Distribution	\$3,599,187	\$0	\$3,599,187
Transportation & Infrastructure	I	I	
Highway Distributions to Local Governments	\$8,015,478	\$0	\$8,015,478
Public Safety	\$1,066	\$0	\$1,066
Public Works	\$386,922	\$663,152	\$1,050,074
Transportation	\$2,393,965	\$0	\$2,393,965
Total Transportation & Infrastructure	\$10,797,431	\$663,152	\$11,460,583
Total Morrow County Sponding	\$97,356,508	\$1,249,973	\$98,606,481
Total Morrow County Spending	000,000,100	Ŷ Ţ , ∠ 1 <i>3</i> ,373	220,000,401

Muskingum County

	County Seat Zanesville		86,113 2022 P	Population
	Square Miles 653		\$49,192 2022 F	Per Capita Income
C	Category	Subsidy	Capital	Total
COVID-19 Relief				
Development		\$1,460,342	\$0	\$1,460,342
Jobs and Family Services		\$18,507	\$0	\$18,507
Mental Health	and Addiction Services	\$24,902	\$0	\$24,902
Natural Resour	ces	\$0	\$37,788	\$37,788
Office of Budge	et and Management	\$14,558,863	\$0	\$14,558,863
Ohio Facilities (Commission	Construction	\$0	\$1,638,610	\$1,638,610
Total COVID-19 Re	elief	\$16,062,614	\$1,676,398	\$17,739,012
Education				
Arts Council		\$35,792	\$0	\$35,792
Education		\$122,322,517	\$0	\$122,322,517
Higher Education	on	\$9,494,460	\$1,918,142	\$11,412,602
Ohio Facilities (Commission	Construction	\$0	\$38,832	\$38,832
Ohio History Co	onnection	\$163,707	\$0	\$163,707
otal Education		\$132,016,476	\$1,956,974	\$133,973,450
General Governm	ent			
Adjutant Gener	al	\$423	\$0	\$423
Agriculture		\$253,442	\$0	\$253,442
Bureau of Worl	kers' Compensation	\$184,966	\$0	\$184,966
Commerce		\$168,441	\$0	\$168,441
Development		\$3,556,767	\$0	\$3,556,767
Environmental	Protection	\$682,117	\$0	\$682,117
Natural Resour	ces	\$71,319	\$3,589,636	\$3,660,955
Secretary of Sta	ate	\$69,482	\$0	\$69,482
Total General Gov	vernment	\$4,986,957	\$3,589,636	\$8,576,593
	1	1	I	

Muskingum County			FY 202
Category	Subsidy	Capital	Total
Health & Human Services			
Aging	\$1,104,555	\$0	\$1,104,555
Developmental Disabilities	\$854,243	\$270,225	\$1,124,468
Embalmers and Funeral Directors Board	\$17,600	\$0	\$17,600
Health	\$588,604	\$0	\$588,604
Jobs and Family Services	\$7,674,128	\$0	\$7,674,128
Medicaid	\$165,771,964	\$0	\$165,771,964
Mental Health and Addiction Services	\$6,311,849	\$15,438	\$6,327,28
Nursing Board	\$115,213	\$0	\$115,213
Opportunities for Ohioans with Disabilities	\$436,895	\$0	\$436,895
Veterans' Services	\$6,045	\$0	\$6,04
Fotal Health & Human Services	\$182,881,096	\$285,663	\$183,166,759
	I	I	
ustice & Corrections	6470.005	<u> </u>	<u></u>
Attorney General	\$170,625	\$0	\$170,62
Judiciary/Supreme Court	\$330	\$0	\$330
Public Defender	\$1,015,147	\$0	\$1,015,14
Public Safety	\$665,290	\$0	\$665,290
Rehabilitation & Correction	\$357,563	\$0	\$357,563
Youth Services	\$283,089	\$58,097	\$341,18
Total Justice & Corrections	\$2,492,044	\$58,097	\$2,550,14
Revenue Distribution			
Revenue Distribution	\$8,913,268	\$0	\$8,913,268
Total Revenue Distribution	\$8,913,268	\$0	\$8,913,26
Transportation & Infrastructure		I	
Highway Distributions to Local Governments	\$12,392,241	\$0	\$12,392,24
Public Safety	\$4,401	\$0	\$4,40
Public Works	\$399,600	\$800,000	\$1,199,600
Transportation	\$23,541,585	\$0	\$23,541,58
Total Transportation & Infrastructure	\$36,337,827	\$800,000	\$37,137,82
Total Muskingum County Spending	\$383,690,282	\$8,366,768	\$392,057,049

No
Со
Carr

Noble County

	1		1	
	County Seat Caldw	ell	14,335 2	022 Population
	Square Miles 404		\$31,123 2	022 Per Capita Income
C	ategory	Subsidy	Capital	Total
COVID-19 Relief				
Development		\$754,170	\$(\$754,170
Office of Budget and Management		\$930,912	\$(\$930,912
Ohio Facilities Construction Commission		\$0	\$298,686	5 \$298,686
Total COVID-19 Re	elief	\$1,685,082	\$298,680	5 \$1,983,768
Education				
Arts Council		\$4,783	\$(\$4,783
Education		\$10,369,021	\$(\$10,369,021
Total Education		\$10,373,804	\$(\$10,373,804
General Governme	ent			
Agriculture		\$127,938	\$() \$127,938
Bureau of Workers' Compensation		\$73,170	\$0	\$73,170
Commerce	Commerce		\$(\$12,216
Development		\$564,574	\$(\$564,574
Environmental	Environmental Protection		\$(\$47,461
Natural Resource	Natural Resources		\$275,895	5 \$279,510
Secretary of Sta	ite	\$23,303	\$(\$23,303
Total General Gov	ernment	\$852,277	\$275,89	5 \$1,128,172
Health & Human S	Services			
Aging		\$169,231	\$(\$169,231
Developmental	Disabilities	\$74,411	\$0	\$74,411
Health	Health		\$(\$205,741
Jobs and Family	Jobs and Family Services		\$0	\$1,818,498
Medicaid	Medicaid		\$(\$17,314,306
Mental Health a	and Addiction Service	s \$776	\$(\$776
Veterans' Servio	ces	\$500	\$(\$500
Total Health & Hu	man Services	\$19,583,463	\$(\$19,583,463

Noble County			FY 2023
Category	Subsidy	Capital	Total
Justice & Corrections			
Attorney General	\$175,043	\$0	\$175,043
Public Defender	\$83,885	\$0	\$83,885
Public Safety	\$111,470	\$0	\$111,470
Rehabilitation & Correction	\$179,852	\$501,188	\$681,040
Youth Services	\$98,103	\$0	\$98,103
Total Justice & Corrections	\$648,353	\$501,188	\$1,149,541
Revenue Distribution			
Revenue Distribution	\$1,377,655	\$0	\$1,377,655
Total Revenue Distribution	\$1,377,655	\$0	\$1,377,655
Transportation & Infrastructure			
Highway Distributions to Local Governments	\$7,037,168	\$0	\$7,037,168
Public Safety	\$195	\$0	\$195
Public Works	\$0	\$1,600,000	\$1,600,000
Transportation	\$3,405,276	\$0	\$3,405,276
Total Transportation & Infrastructure	\$10,442,639	\$1,600,000	\$12,042,639
Total Noble County Spending	\$44,963,273	\$2,675,769	\$47,639,041

Ottawa County

	County Seat Port Clinto	n	39,978 202	2 Population
	Square Miles 253		\$62,480 202	2 Per Capita Income
C	ategory	Subsidy	Capital	Total
COVID-19 Relief				
Development		\$256,783	\$0	\$256,783
Jobs and Family	/ Services	\$10,985	\$0	\$10,985
Natural Resour	ces	\$0	\$34,200	\$34,200
Office of Budge	t and Management	\$3,604,816	\$0	\$3,604,816
Ohio Facilities Construction Commission		\$0	\$1,510,436	\$1,510,436
Total COVID-19 Relief		\$3,872,584	\$1,544,636	\$5,417,220
Education				
Arts Council		\$18,321	\$0	\$18,321
Education		\$29,014,694	\$0	\$29,014,694
Higher Education		\$0	\$214,693	\$214,693
Ohio History Co	Ohio History Connection		\$0	\$28
Total Education		\$29,033,043	\$214,693	\$29,247,736
General Governm	ent			
Adjutant Gener	al	\$399	\$0	\$399
Agriculture		\$453,481	\$0	\$453,481
Bureau of Worl	kers' Compensation	\$256,826	\$0	\$256,826
Commerce	Commerce		\$0	\$273,170
Development		\$2,221,296	\$0	\$2,221,296
Environmental Protection		\$81,483	\$0	\$81,483
Lake Erie Comn	Lake Erie Commission		\$0	\$4,495
Natural Resources		\$6,955,890	\$11,042,423	\$17,998,313
Secretary of Sta	ate	\$57,714	\$0	\$57,714
Total General Gov	rernment	\$10,304,754	\$11,042,423	\$21,347,177

CategoryHealth & Human ServicesAgingDevelopmental DisabilitiesDevelopmental DisabilitiesEmbalmers and Funeral DirectorsBoardHealthJobs and Family ServicesImage: Colspan="2">Colspan="2">Category	Subsidy \$304,721 \$2,954,117 \$1,000 \$40,187	Capital \$0 \$0 \$0 \$0	Total \$304,721 \$2,954,117
AgingDevelopmental DisabilitiesEmbalmers and Funeral DirectorsBoardHealthJobs and Family Services	\$2,954,117 \$1,000	\$0	\$2,954,117
Developmental DisabilitiesEmbalmers and Funeral Directors BoardHealthJobs and Family Services	\$2,954,117 \$1,000	\$0	\$2,954,117
Embalmers and Funeral Directors Board Health Jobs and Family Services	\$1,000		
Jobs and Family Services	\$40,187		\$1,000
	. ,	\$0	\$40,187
	\$2,251,248	\$0	\$2,251,248
Medicaid	\$54,705,780	\$0	\$54,705,780
Mental Health and Addiction Services	\$6,759	\$0	\$6,75
Opportunities for Ohioans with Disabilities	\$50,653	\$0	\$50,65
Veterans' Services	\$1,000	\$0	\$1,000
Total Health & Human Services	\$60,315,465	\$0	\$60,315,46
Justice & Corrections	1	I	
Adjutant General	\$0	\$641,684	\$641,684
Attorney General	\$213,196	\$041,084	\$213,19
Judiciary/Supreme Court	\$27,147	\$0	\$213,19
Public Defender	\$324,885	\$0	\$324,88
Public Safety	\$201,695	\$0	\$324,88
Rehabilitation & Correction	\$239,004	\$0	\$201,09
Youth Services	\$182,545	\$0	\$239,004
Total Justice & Corrections	\$1,188,472	\$641,684	\$1,830,15
	Ş1,100,472	2041,004	\$1,830,13
Revenue Distribution		1	
Revenue Distribution	\$5,974,339	\$0	\$5,974,339
Total Revenue Distribution	\$5,974,339	\$0	\$5,974,339
Transportation & Infrastructure			
Highway Distributions to Local Governments	\$7,882,135	\$0	\$7,882,13
Public Safety	\$969	\$0	\$969
Public Works	\$474,545	\$1,098,089	\$1,572,634
Transportation	\$4,883,623	\$0	\$4,883,623
Total Transportation & Infrastructure	\$13,241,272	\$1,098,089	\$14,339,36

Paulding County

	County Seat Pauld	ling	18,757	2022 Population
	Square Miles 414		\$48,624	2022 Per Capita Income
C	Category	Subsidy	Capital	Total
COVID-19 Relief				
Development		\$1,148,811	c T	\$0 \$1,148,811
Office of Budge	et and Management	\$1,783,828	ç	\$0 \$1,783,828
Ohio Facilities (Commission	Construction	\$0	\$849,50	\$849,500
Total COVID-19 R	elief	\$2,932,639	\$849,50	00
Education				
Arts Council		\$5,000	ç	\$0 \$5,000
Education		\$22,397,687	ç	\$0 \$22,397,687
Total Education		\$22,402,687	Ş	\$0 \$22,402,687
General Governm	ent			
Agriculture		\$6,191,494	\$25,00	50 \$6,216,494
Bureau of Workers' Compensation		\$58,686	ç	\$0 \$58,686
Commerce		\$38,990	Ş	\$0 \$38,990
Development		\$987,346	\$203,78	\$1,191,129
Environmental Protection		\$110,995	c T	\$0 \$110,995
Natural Resources		\$318,080	\$98,96	51 \$417,041
Public Utilities	Commission	\$10,000	ç	\$0 \$10,000
Secretary of Sta	ate	\$4,367	\$	\$0 \$4,367
Total General Gov	vernment	\$7,719,958	\$327,74	\$8,047,702

Paulding County			FY 202
Category	Subsidy	Capital	Total
Health & Human Services			
Aging	\$152,362	\$0	\$152,362
Developmental Disabilities	\$154,493	\$0	\$154,493
Embalmers and Funeral Directors Board	\$1,700	\$0	\$1,700
Health	\$44,303	\$0	\$44,303
Jobs and Family Services	\$231,494	\$0	\$231,494
Medicaid	\$19,148,839	\$0	\$19,148,839
Mental Health and Addiction Services	\$1,906	\$0	\$1,900
Veterans' Services	\$3,310	\$0	\$3,310
Total Health & Human Services	\$19,738,407	\$0	\$19,738,40
Justice & Corrections	·		
Attorney General	\$67,127	\$0	\$67,12
Public Defender	\$144,420	\$0	\$144,42
Public Safety	\$4,742	\$0	\$4,742
Rehabilitation & Correction	\$131,384	\$0	\$131,384
Youth Services	\$175,000	\$40,000	\$215,000
Total Justice & Corrections	\$522,673	\$40,000	\$562,67
Revenue Distribution			
Revenue Distribution	\$2,404,281	\$0	\$2,404,283
Total Revenue Distribution	\$2,404,281	\$0	\$2,404,283
Transportation & Infrastructure			
Highway Distributions to Local Governments	\$7,346,252	\$0	\$7,346,252
Public Safety	\$429	\$0	\$429
Public Works	\$174,726	\$1,517,002	\$1,691,728
Transportation	\$3,353,211	\$0	\$3,353,212
Total Transportation & Infrastructure	\$10,874,618	\$1,517,002	\$12,391,62
Total Paulding County Spending	\$66,595,263	\$2,734,246	\$69,329,51

	Perry County		FY 2023	
	County Seat New Lexin	zton	35,480 2022 P	opulation
	Square Miles 410		\$45,943 2022 P	
	Category	Subsidy	Capital	Total
COVID-19 Relief		, , , , , , , , , , , , , , , , , , , ,	· · ·	
Development		\$197,952	\$0	\$197,952
Jobs and Family	y Services	\$4,901	\$0	\$4,901
Office of Budge	et and Management	\$3,219,291	\$0	\$3,219,291
Ohio Facilities (Commission	Construction	\$0	\$1,376,486	\$1,376,486
Total COVID-19 Re	elief	\$3,422,144	\$1,376,486	\$4,798,630
Education				
Arts Council		\$7,977	\$0	\$7,977
Education		\$47,249,056	\$0	\$47,249,056
Higher Educatio	วท	\$0	\$16,424	\$16,424
Ohio Facilities C Commission	Construction	\$0	\$63,380	\$63,380
Ohio History Co	onnection	\$74,019	\$0	\$74,019
Fotal Education		\$47,331,052	\$79,804	\$47,410,856
General Governm	ent			
Agriculture		\$169,554	\$0	\$169,554
Bureau of Worl	kers' Compensation	\$165,110	\$0	\$165,110
Commerce		\$143,450	\$0	\$143,450
Development		\$836,717	\$207,445	\$1,044,162
Environmental	Protection	\$44,353	\$0	\$44,353
Natural Resour	ces	\$62,241	\$2,250,666	\$2,312,907
Secretary of Sta	ate	\$80,668	\$0	\$80,668
Total General Gov	vernment	\$1,502,093	\$2,458,111	\$3,960,204

Perry County	Subsidy	Capital	FY 202;
Category	Subsidy	Capital	Total
Health & Human Services		t.a.	
Aging	\$412,308	\$0	\$412,308
Developmental Disabilities	\$3,465,622	\$0	\$3,465,622
Health	\$336,292	\$0	\$336,292
Jobs and Family Services	\$3,759,648	\$0	\$3,759,648
Medicaid	\$72,548,121	\$0	\$72,548,123
Mental Health and Addiction Services	\$2,383	\$675,000	\$677,383
Opportunities for Ohioans with Disabilities	\$92	\$0	\$92
Veterans' Services	\$1,500	\$0	\$1,500
Total Health & Human Services	\$80,525,966	\$675,000	\$81,200,96
Justice & Corrections			
Attorney General	\$50,163	\$0	\$50,16
Public Defender	\$155,850	\$0	\$155,85
Public Safety	\$489,673	\$0	\$489,67
Rehabilitation & Correction	\$337,884	\$0	\$337,884
Youth Services	\$1,357,371	\$0	\$1,357,37
Total Justice & Corrections	\$2,390,941	\$0	\$2,390,94
Revenue Distribution			
Revenue Distribution	\$3,698,699	\$0	\$3,698,699
Total Revenue Distribution	\$3,698,699	\$0	\$3,698,699
Transportation & Infrastructure			
Highway Distributions to Local Governments	\$7,834,300	\$0	\$7,834,30
Public Safety	\$650	\$0	\$650
Public Works	\$0	\$2,160,997	\$2,160,99
Transportation	\$4,063,732	\$0	\$4,063,732
Total Transportation & Infrastructure	\$11,898,682	\$2,160,997	\$14,059,67
Tatal Darmy County Coast dia a	¢150 700 577	¢c 750 200	6453 540 03
Total Perry County Spending	\$150,769,577	\$6,750,398	\$157,519,97



Pickaway County

	County Seat Circleville		60,023 202	22 Population
	Square Miles 504		\$50,895 202	22 Per Capita Income
C	ategory	Subsidy	Capital	Total
COVID-19 Relief	·	·		
Development		\$1,260,561	\$0	\$1,260,561
Jobs and Family	/ Services	\$60,336	\$0	\$60,336
Natural Resour	ces	\$0	\$327	\$327
Office of Budge	t and Management	\$4,287,314	\$0	\$4,287,314
Ohio Facilities (Commission	Construction	\$0	\$738,617	\$738,617
Total COVID-19 Re	elief	\$5,608,211	\$738,944	\$6,347,155
Education				
Arts Council		\$3,658	\$0	\$3,658
Education		\$59,161,751	\$0	\$59,161,751
Higher Education	on	\$857,582	\$0	\$857,582
Ohio Facilities C Commission	Construction	\$0	\$7,437,154	\$7,437,154
Ohio History Co	onnection	\$9,800	\$0	\$9 <i>,</i> 800
Total Education		\$60,032,791	\$7,437,154	\$67,469,945
General Governm	ent			
Adjutant Gener	al	\$230	\$0	\$230
Agriculture		\$229,957	\$0	\$229,957
Bureau of Worl	kers' Compensation	\$120,435	\$0	\$120,435
Commerce		\$81,402	\$0	\$81,402
Development		\$761,237	\$0	\$761,237
Environmental	Protection	\$52,813	\$0	\$52,813
Natural Resour	Natural Resources		\$45,641,408	\$46,808,344
Secretary of Sta	ate	\$18,637	\$0	\$18,637
Total General Gov	rernment	\$2,431,648	\$45,641,408	\$48,073,055

Pickaway County			FY 2023
Category	Subsidy	Capital	Total
Health & Human Services			
Aging	\$281,355	\$0	\$281,355
Developmental Disabilities	\$333,730	\$0	\$333,730
Health	\$95 <i>,</i> 878	\$0	\$95 <i>,</i> 878
Jobs and Family Services	\$3,220,508	\$0	\$3,220,508
Medicaid	\$88,344,139	\$0	\$88,344,139
Mental Health and Addiction Services	\$161,588	\$0	\$161,588
Opportunities for Ohioans with Disabilities	\$51,735	\$0	\$51,735
Veterans' Services	\$1,912	\$0	\$1,912
Total Health & Human Services	\$92,490,845	\$0	\$92,490,845
Justice & Corrections	I	1	
Adjutant General	\$0	\$283,143	\$283,143
-	\$149,359	\$283,143	\$283,14
Attorney General		\$0 \$0	
Judiciary/Supreme Court	\$150,000		\$150,000
Public Defender	\$225,423	\$0	\$225,423
Public Safety	\$41,521	\$0	\$41,52
Rehabilitation & Correction	\$846,551	\$3,205,534	\$4,052,085
Youth Services	\$330,369	\$638,205	\$968,574
Total Justice & Corrections	\$1,743,223	\$4,126,882	\$5,870,10
Revenue Distribution			
Revenue Distribution	\$5,781,086	\$0	\$5,781,086
Total Revenue Distribution	\$5,781,086	\$0	\$5,781,086
Transportation & Infrastructure			
Highway Distributions to Local Governments	\$9,218,537	\$0	\$9,218,537
Public Safety	\$2,418	\$0	\$2,418
Public Works	\$450,000	\$3,109,403	\$3,559,403
Transportation	\$11,021,802	\$0	\$11,021,802
Total Transportation & Infrastructure	\$20,692,757	\$3,109,403	\$23,802,160
1	,	· · · · · ·	
Total Pickaway County Spending	\$188,780,561	\$61,053,791	\$249,834,353

	Pike Co	unty			FY 2023
	County Seat	Waverly		27,005	2022 Population
	Square Miles	428		\$46,346	2022 Per Capita Income
C	ategory		Subsidy	Capital	Total
COVID-19 Relief					
Development			\$1,422,560		\$0 \$1,422,560
Jobs and Family	/ Services		\$18,240		\$0 \$18,240
Office of Budge	t and Managem	nent	\$2,429,281		\$0 \$2,429,281
Ohio Facilities C Commission	Ohio Facilities Construction Commission		\$0	\$871,0	\$871,000
Total COVID-19 Re	Total COVID-19 Relief		\$3,870,081	\$871,0	\$4,741,081
Education					
Arts Council	Arts Council		\$10,495		\$0 \$10,495
Education			\$53,550,201		\$0 \$53,550,201
Higher Education	on		\$75,846	\$54,8	\$10 \$130,656
Total Education			\$53,636,542	\$54,8	\$53,691,352
General Governm	ent				
Agriculture			\$143,020		\$0 \$143,020
Bureau of Work	Bureau of Workers' Compensation		\$58,034		\$0 \$58,034
Commerce			\$189,377		\$0 \$189,377
Development	Development		\$10,087,311	\$432,7	\$10,520,079
Environmental	Environmental Protection		\$101,315		\$0 \$101,315
Natural Resour	Natural Resources		\$592,190	\$526,7	/81 \$1,118,972
Secretary of Sta	ate		\$36,942		\$0 \$36,942
Total General Gov	ernment		\$11,208,189	\$959,5	\$49 \$12,167,739

Pike County	Subsidu	Canital	FY 202
Category	Subsidy	Capital	Total
Health & Human Services	4		
Aging	\$688,221	\$0	\$688,221
Developmental Disabilities	\$763,621	\$184,515	\$948,136
Health	\$148,520	\$0	\$148,520
Jobs and Family Services	\$2,965,583	\$0	\$2,965,583
Medicaid	\$85,267,118	\$0	\$85,267,118
Mental Health and Addiction Services	\$1,602	\$2,228,313	\$2,229,91
Opportunities for Ohioans with Disabilities	\$2,852	\$0	\$2,852
Veterans' Services	\$2,000	\$0	\$2,000
Total Health & Human Services	\$89,839,517	\$2,412,828	\$92,252,345
Justice & Corrections			
	\$1,141,850	\$0	\$1,141,850
Attorney General			
Judiciary/Supreme Court	\$333,404	\$0	\$333,40
Public Defender	\$143,351	\$0	\$143,35
Public Safety	\$281,737	\$0	\$281,73
Rehabilitation & Correction	\$347,660	\$0	\$347,660
Youth Services	\$302,829	\$0	\$302,829
Total Justice & Corrections	\$2,550,831	\$0	\$2,550,83
Revenue Distribution			
Revenue Distribution	\$2,806,965	\$0	\$2,806,965
Total Revenue Distribution	\$2,806,965	\$0	\$2,806,96
Transportation & Infrastructure		I	
Highway Distributions to Local Governments	\$7,434,645	\$0	\$7,434,64
Public Safety	\$1,209	\$0	\$1,209
Public Works	\$0	\$3,466,722	\$3,466,722
Transportation	\$2,624,694	\$0	\$2,624,694
Total Transportation & Infrastructure	\$10,060,548	\$3,466,722	\$13,527,27
Total Pike County Spending	\$173,972,673	\$7,764,909	\$181,737,58

Portage County

	County Seat Raver	ina	161,745 20	022 Population
	Square Miles 495		\$53,419 20)22 Per Capita Income
C	ategory	Subsidy	Capital	Total
COVID-19 Relief				
Development		\$3,250,432	\$0	\$3,250,432
Jobs and Family	Services	\$137,342	\$C	\$137,342
Mental Health a	and Addiction Service	es \$91,600	\$C	\$91,600
Natural Resource	ces	\$0	\$91,625	\$91,625
Office of Budge	t and Management	\$10,818,605	\$0	\$10,818,605
Ohio Facilities C Commission	Construction	\$0	\$3,207,543	\$3,207,543
Total COVID-19 Re	elief	\$14,297,979	\$3,299,168	\$17,597,147
Education				
Arts Council		\$151,205	\$0	\$151,205
Broadcast Educ Commission	Broadcast Educational Media Commission		\$91,676	\$657,051
Education		\$126,264,156	\$0	\$126,264,156
Higher Educatio	on	\$199,096,640	\$23,371,770	\$222,468,410
Ohio Facilities C Commission	Construction	\$0	\$24,374	\$24,374
Ohio History Co	nnection	\$4,000	\$0	\$4,000
Total Education		\$326,081,376	\$23,487,820	\$349,569,196
General Governme	ent			
Adjutant Gener		\$661	\$0	\$661
Agriculture		\$70,226	\$0	\$70,226
Architects Boar	d	\$100	\$0	\$100
Bureau of Work	Bureau of Workers' Compensation		\$0	\$528,182
Commerce			\$0	\$244,659
Development	Development		\$356,970	\$7,890,831
Environmental	Environmental Protection		\$0	\$1,018,554
Natural Resource	Natural Resources		\$2,422,589	\$2,727,401
Secretary of Sta	Secretary of State		\$0	\$123,927
Total General Gov	ernment	\$9,824,982	\$2,779,559	\$12,604,541

Portage County	Culturial		FY 202
Category	Subsidy	Capital	Total
Health & Human Services			
Aging	\$1,382,173	\$0	\$1,382,173
Commission on Minority Health	\$8,645	\$0	\$8,64
Developmental Disabilities	\$14,051,577	\$0	\$14,051,57
Embalmers and Funeral Directors Board	\$998	\$0	\$99
Health	\$395,295	\$0	\$395,29
Jobs and Family Services	\$7,087,083	\$0	\$7,087,08
Medicaid	\$222,178,519	\$0	\$222,178,51
Mental Health and Addiction Services	\$2,116,364	\$176,147	\$2,292,51
Opportunities for Ohioans with Disabilities	\$305,160	\$0	\$305,16
Veterans' Services	\$4,535	\$0	\$4,53
Total Health & Human Services	\$247,530,349	\$176,147	\$247,706,49
	1	I	
Justice & Corrections	4		
Adjutant General	\$1,232	\$0	\$1,23
Attorney General	\$520,713	\$0	\$520,71
Public Defender	\$1,734,818	\$0	\$1,734,81
Public Safety	\$421,836	\$600	\$422,43
Rehabilitation & Correction	\$360,232	\$0	\$360,23
Youth Services	\$1,030,747	\$0	\$1,030,74
Total Justice & Corrections	\$4,069,578	\$600	\$4,070,17
Revenue Distribution			
Revenue Distribution	\$18,285,587	\$0	\$18,285,58
Total Revenue Distribution	\$18,285,587	\$0	\$18,285,58
	¥10,209,907	ŲŲ	<i>J10,203,30</i>
Transportation & Infrastructure			
Highway Distributions to Local Governments	\$15,404,209	\$0	\$15,404,20
Public Safety	\$3,413	\$0	\$3,41
Public Works	\$0	\$300,000	\$300,00
Transportation	\$9,958,355	\$0	\$9,958,35
Total Transportation & Infrastructure	\$25,365,977	\$300,000	\$25,665,97
Total Portage County Spending	\$645,455,828	\$30,043,294	\$675,499,12

Preble County

	County Seat	Eaton		40,596	2022 Population
	Square Miles	427		\$48,644	2022 Per Capita Income
C	Category		Subsidy	Capital	Total
COVID-19 Relief					
Jobs and Famil	y Services		\$15,994		\$0 \$15,994
Mental Health	and Addiction Se	ervices	\$36,950		\$0 \$36,950
Natural Resour	ces		\$0	\$49,7	02 \$49,702
Office of Budge	et and Managem	ent	\$2,782,935		\$0 \$2,782,935
Ohio Facilities (Commission	Construction		\$0	\$1,272,0	08 \$1,272,008
Total COVID-19 R	elief		\$2,835,879	\$1,321,7	10 \$4,157,589
Education					
Arts Council	Arts Council		\$23,231		\$0 \$23,231
Education			\$39,673,741		\$0 \$39,673,741
Fotal Education	otal Education		\$39,696,972		\$0 \$39,696,972
General Governm	ent				
Administrative	Services		\$0	\$2	28 \$228
Agriculture			\$202,927		\$0 \$202,927
Bureau of Wor	kers' Compensat	ion	\$73,316		\$0 \$73,316
Commerce			\$177,283		\$0 \$177,283
Development		\$263,614		\$0 \$263,614	
Environmental	Environmental Protection		\$74,935		\$0 \$74,935
Natural Resources		\$4,867,302	\$3,486,5	47 \$8,353,849	
Secretary of State		\$141,436		\$0 \$141,436	
Total General Gov	ornmont		\$5,800,813	\$3,486,7	75 \$9,287,588

Preble County			FY 2023
Category	Subsidy	Capital	Total
Health & Human Services			
Aging	\$288,623	\$0	\$288,623
Developmental Disabilities	\$2,679,583	\$0	\$2,679,583
Health	\$46,265	\$0	\$46,265
Jobs and Family Services	\$2,781,935	\$0	\$2,781,935
Medicaid	\$59,491,986	\$0	\$59,491,986
Mental Health and Addiction Services	\$701,067	\$170,000	\$871,067
Opportunities for Ohioans with Disabilities	\$7,503	\$0	\$7,503
Veterans' Services	\$500	\$0	\$500
Total Health & Human Services	\$65,997,462	\$170,000	\$66,167,462
	I	I	
Justice & Corrections	670.470	40	670 470
Attorney General	\$78,479	\$0	\$78,479
Judiciary/Supreme Court	\$48,625	\$0	\$48,625
Public Defender	\$214,328	\$0	\$214,328
Public Safety	\$130,387	\$0	\$130,387
Rehabilitation & Correction	\$103,740	\$0	\$103,740
Youth Services	\$454,540	\$0	\$454,540
Total Justice & Corrections	\$1,030,099	\$0	\$1,030,099
Revenue Distribution			
Revenue Distribution	\$4,395,884	\$0	\$4,395,884
Total Revenue Distribution	\$4,395,884	\$0	\$4,395,884
1	,,,,,,,,,,,,,,,,,,,,,,,,,,,,,,,,,,,,,,,		,,,,,,,,,,,,,,,,,,,,,,,,,,,,,,,,,,,,,,,
Transportation & Infrastructure	· · · · · · · · · · · · · · · · · · ·		
Highway Distributions to Local Governments	\$8,215,472	\$0	\$8,215,472
Public Safety	\$1,229	\$0	\$1,229
Public Works	\$0	\$1,300,000	\$1,300,000
Transportation	\$8,054,571	\$0	\$8,054,571
Total Transportation & Infrastructure	\$16,271,272	\$1,300,000	\$17,571,272
	1	1	
Total Preble County Spending	\$136,028,381	\$6,278,485	\$142,306,868

Putnam County

	County Seat Ottawa		34,334 20	22 Population
	Square Miles 480		\$59,510 20	22 Per Capita Income
С	Category	Subsidy	Capital	Total
COVID-19 Relief				
Development		\$717,140	\$0	\$717,140
Jobs and Family	y Services	\$20,769	\$0	\$20,769
Mental Health	and Addiction Services	\$9,600	\$0	\$9,600
Office of Budge	et and Management	\$2,888,172	\$0	\$2,888,172
Ohio Facilities (Commission	Ohio Facilities Construction Commission		\$840,444	\$840,444
Total COVID-19 R	elief	\$3,635,681	\$840,444	\$4,476,125
Education				
Arts Council	Arts Council		\$0	\$10,775
Education	Education		\$0	\$41,084,799
Ohio Facilities (Commission	Ohio Facilities Construction Commission		\$39,143	\$39,143
Total Education	Total Education		\$39,143	\$41,134,717
General Governm	ent			
Agriculture		\$5,195,894	\$0	\$5,195,894
Bureau of Worl	kers' Compensation	\$222,391	\$0	\$222,391
Commerce	Commerce		\$0	\$481,554
Development		\$299,531	\$0	\$299,531
Environmental	Environmental Protection		\$0	\$177,507
Natural Resour	Natural Resources		\$938,506	\$1,395,352
Secretary of Sta	Secretary of State		\$0	\$13,940
Total General Gov	vernment	\$6,847,663	\$938,506	\$7,786,169

Putnam County			FY 202;
Category	Subsidy	Capital	Total
Health & Human Services			
Aging	\$258,426	\$0	\$258,426
Developmental Disabilities	\$88,173	\$38,769	\$126,942
Embalmers and Funeral Directors Board	\$1,000	\$0	\$1,000
Health	\$248,223	\$0	\$248,223
Jobs and Family Services	\$1,581,977	\$0	\$1,581,97
Medicaid	\$28,152,843	\$0	\$28,152,843
Mental Health and Addiction Services	\$648,597	\$0	\$648,597
Opportunities for Ohioans with Disabilities	\$1,061	\$0	\$1,063
Veterans' Services	\$5,100	\$0	\$5,100
Total Health & Human Services Justice & Corrections	\$30,985,400	\$38,769	\$31,024,16
Attorney General	\$126,091	\$0	\$126,093
Public Defender	\$123,602	\$0	\$123,602
Public Safety	\$4,713	\$0	\$4,71
Rehabilitation & Correction	\$236,064	\$0	\$236,064
Youth Services	\$62,027	\$0	\$62,02
Total Justice & Corrections	\$552,497	\$0	\$552,49
Revenue Distribution Revenue Distribution	\$3,866,392	\$0	\$3,866,392
Total Revenue Distribution	\$3,866,392	\$0	\$3,866,392
Transportation & Infrastructure	<i>43,000,332</i>	ŶŬ	<i>43,000,331</i>
Highway Distributions to Local			
Governments	\$8,865,286	\$0	\$8,865,28
Public Safety	\$533	\$0	\$533
Public Works	\$266,055	\$1,424,313	\$1,690,368
Transportation	\$1,490,603	\$0	\$1,490,603
Total Transportation & Infrastructure	\$10,622,477	\$1,424,313	\$12,046,79
Total Putnam County Spending	\$97,605,684	\$3,281,175	\$100,886,861

Richland County

	County Seat Mansfield		125,319 2	2022 Population
	Square Miles 449		\$44,998 2	2022 Per Capita Income
C	ategory	Subsidy	Capital	Total
COVID-19 Relief				
Development		\$623,953	\$	0 \$623,953
Jobs and Family	/ Services	\$19,115	\$	0 \$19,115
Natural Resour	ces	\$0	\$34	4 \$344
Office of Budge	et and Management	\$6,745,293	\$	0 \$6,745,293
Ohio Facilities (Commission	Construction	\$0	\$2,095,91	3 \$2,095,913
Total COVID-19 R	elief	\$7,388,361	\$2,096,25	7 \$9,484,618
Education				
Arts Council		\$137,460	\$	0 \$137,460
Education		\$138,438,164	\$	0 \$138,438,164
Higher Education	on	\$10,465,144	\$1,001,42	3 \$11,466,567
Ohio Facilities (Commission	Construction	\$0	\$4,099,00	1 \$4,099,001
Total Education	Fotal Education		\$5,100,42	4 \$154,141,192
General Governm	ent			
Adjutant Gener	al	\$297	\$	0 \$297
Administrative	Services	\$0	\$23,02	6 \$23,026
Agriculture		\$370,921	\$469,20	0 \$840,121
Air Quality Dev	elopment Authority	\$40,000	\$	0 \$40,000
Architects Boar	d	\$100	\$	0 \$100
Bureau of Worl	kers' Compensation	\$232,855	\$	0 \$232,855
Commerce		\$202,716	\$	0 \$202,716
Development		\$3,891,363	\$189,16	1 \$4,080,524
Environmental	Protection	\$195,537	\$	0 \$195,537
Natural Resour	Natural Resources		\$726,94	9 \$2,182,306
Secretary of Sta	ate	\$175,995	\$	0 \$175,995
Total General Gov	vernment	\$6,565,142	\$1,408,33	6 \$7,973,477

Category	Subsidy	Capital	Total
Health & Human Services			
Aging	\$1,541,426	\$0	\$1,541,426
Commission on Minority Health	\$225,466	\$0	\$225,466
Developmental Disabilities	\$4,357,904	\$127,770	\$4,485,674
Embalmers and Funeral Directors Board	\$33,750	\$0	\$33,750
Health	\$509,581	\$0	\$509,581
Jobs and Family Services	\$9,261,075	\$0	\$9,261,075
Medicaid	\$206,818,988	\$0	\$206,818,988
Mental Health and Addiction Services	\$4,147,272	\$0	\$4,147,272
Nursing Board	\$112,604	\$0	\$112,604
Opportunities for Ohioans with Disabilities	\$280,134	\$0	\$280,134
Veterans' Services	\$4,947	\$0	\$4,947
Fotal Health & Human Services	\$227,293,147	\$127,770	\$227,420,917
ustice & Corrections			
Adjutant General	\$1,377	\$74 <i>,</i> 525	\$75,902
Attorney General	\$1,687,307	\$0	\$1,687,307
Judiciary/Supreme Court	\$330	\$0	\$330
Public Defender	\$1,613,746	\$0	\$1,613,746
Public Safety	\$479,609	\$336	\$479,945
Rehabilitation & Correction	\$1,468,839	\$2,236,130	\$3,704,969
Youth Services	\$844,004	\$0	\$844,004
Total Justice & Corrections	\$6,095,212	\$2,310,991	\$8,406,203
Revenue Distribution			
Revenue Distribution	\$16,040,285	\$0	\$16,040,285
Total Revenue Distribution	\$16,040,285	\$0	\$16,040,285

Richland County FY 20						
Category	Subsidy	Capital	Total			
Transportation & Infrastructure	Transportation & Infrastructure					
Highway Distributions to Local Governments	\$14,101,475	\$0	\$14,101,475			
Public Safety	\$6,110	\$0	\$6,110			
Public Works	\$900,000	\$1,532,700	\$2,432,700			
Transportation	\$10,821,251	\$0	\$10,821,251			
Total Transportation & Infrastructure	\$25,828,836	\$1,532,700	\$27,361,536			
Total Richland County Spending	\$438,251,751	\$12,576,478	\$450,828,224			

	Ross County			FY 2023
	County Seat Chillicothe	:	76,606 20	022 Population
	Square Miles 687		\$44,711 2	022 Per Capita Income
C	ategory	Subsidy	Capital	Total
COVID-19 Relief	0,	,	·	
Development		\$6,389,400	\$(\$6,389,400
Jobs and Family	/ Services	\$107,214	\$(\$107,214
Mental Health a	and Addiction Services	\$32,523	\$0	\$32,523
Natural Resour	ces	\$0	\$49,757	\$49,757
Office of Budge	t and Management	\$11,452,168	\$(\$11,452,168
Ohio Facilities C Commission	Construction	\$0	\$1,836,088	\$1,836,088
Total COVID-19 Re	elief	\$17,981,305	\$1,885,845	5 \$19,867,150
Education				
Arts Council		\$60,784	\$(\$60,784
Education		\$98,743,208	\$0	\$98,743,208
Higher Educatio	on	\$712,059	\$153,969	\$866,028
Ohio Facilities C Commission	Construction	\$0	\$394,224	\$394,224
Ohio History Co	onnection	\$299,303	\$0	\$299,303
Total Education		\$99,815,354	\$548,193	\$\$100,363,547
General Governm	ent			
Adjutant Gener	al	\$299	\$() \$299
Administrative	Services	\$0	\$228	\$228
Agriculture		\$274,501	\$167,031	L \$441,532
Bureau of Work	kers' Compensation	\$317,469	\$0	\$317,469
Commerce		\$133,092	\$0	\$133,092
Development		\$9,639,269	\$0	\$9,639,269
Environmental	Protection	\$118,295	\$0	\$118,295
Natural Resour	ces	\$663,573	\$752,700	\$1,416,273
Secretary of Sta	ate	\$16,831	\$0	\$16,831
Total General Gov	vernment	\$11,163,329	\$919,959	\$12,083,288

Ross County	Cubaid	Conitol	FY 202;
Category	Subsidy	Capital	Total
Health & Human Services	44.000 5.44	40	<u> </u>
Aging	\$1,906,541	\$0	\$1,906,541
Commission on Minority Health	\$33,948	\$0	\$33,948
Developmental Disabilities	\$2,826,797	\$0	\$2,826,797
Embalmers and Funeral Directors Board	\$1,000	\$0	\$1,000
Health	\$438,254	\$0	\$438,254
Jobs and Family Services	\$10,546,281	\$0	\$10,546,283
Medicaid	\$188,541,858	\$0	\$188,541,858
Mental Health and Addiction Services	\$4,423,526	\$0	\$4,423,52
Opportunities for Ohioans with Disabilities	\$196,959	\$0	\$196,959
Veterans' Services	\$2,000	\$0	\$2,00
Total Health & Human Services	\$208,917,164	\$0	\$208,917,16
Justice & Corrections	1	I	
Attorney General	\$158,860	\$0	\$158,860
Public Defender	\$1,455,452	\$0	\$1,455,452
Public Safety	\$525,385	\$0	\$525,38
Rehabilitation & Correction	\$697,628	\$14,973,135	\$15,670,763
Youth Services	\$326,655	\$0	\$326,65
Total Justice & Corrections	\$3,163,980	\$14,973,135	\$18,137,11
I	43,103,900	φ 1 7 ,573,133	<i>410,137,11</i> .
Revenue Distribution			
Revenue Distribution	\$7,933,862	\$0	\$7,933,862
Total Revenue Distribution	\$7,933,862	\$0	\$7,933,862
Transportation & Infrastructure			
Highway Distributions to Local Governments	\$10,099,496	\$0	\$10,099,49
Public Safety	\$4,745	\$0	\$4,74
Public Works	\$1,015,851	\$0	\$1,015,853
Transportation	\$4,752,168	\$0	\$4,752,168
Total Transportation & Infrastructure	\$15,872,260	\$0	\$15,872,26
	6264 647 674	640 007 400	6000 4 7 4 60
Total Ross County Spending	\$364,847,254	\$18,327,132	\$383,174,384

Sandusky County

	County Seat Fremont		58,667 20	022 Population
	Square Miles 416		\$48,557 20	022 Per Capita Income
C	Category	Subsidy	Capital	Total
COVID-19 Relief				
Development		\$5,258,059	\$0	\$5,258,059
Jobs and Family	y Services	\$10,000	\$0	\$10,000
Office of Budge	et and Management	\$11,530,414	\$0	\$11,530,414
Ohio Facilities (Commission	Construction	\$0	\$1,199,998	\$1,199,998
Fotal COVID-19 R	elief	\$16,798,473	\$1,199,998	\$\$17,998,471
Education				_
Arts Council		\$8,911	\$0	\$8,911
Education		\$56,227,803	\$0	\$56,227,803
Higher Education		\$6,513,654	\$1,285,663	\$\$7,799,317
Ohio Facilities (Commission	Construction	\$0	\$829,397	\$829,397
Ohio History Co	onnection	\$557,192	\$0	\$557,192
Fotal Education		\$63,307,560	\$2,115,060	\$65,422,620
General Governm	ent			
Agriculture		\$380,729	\$0	\$380,729
Bureau of Worl	kers' Compensation	\$114,870	\$0	\$114,870
Commerce		\$109,998	\$0	\$109,998
Development		\$2,472,977	\$0	\$2,472,977
Environmental Protection		\$369,085	\$0	\$369,085
Natural Resources		\$2,791,479	\$127,400	\$2,918,879
Secretary of State		\$44,515	\$0	\$44,515
Total General Gov	vernment	\$6,283,653	\$127,400	\$6,411,053

Sandusky County			FY 202
Category	Subsidy	Capital	Total
Health & Human Services		i	
Aging	\$464,007	\$0	\$464,00
Developmental Disabilities	\$667,455	\$58,500	\$725,95
Embalmers and Funeral Directors Board	\$1,241	\$0	\$1,24
Health	\$331,095	\$0	\$331,09
Jobs and Family Services	\$4,072,526	\$0	\$4,072,52
Medicaid	\$101,326,557	\$0	\$101,326,55
Mental Health and Addiction Services	\$8,697	\$148,731	\$157,42
Opportunities for Ohioans with Disabilities	\$6,517	\$0	\$6,51
Veterans' Services	\$1,000	\$0	\$1,00
Total Health & Human Services	\$106,879,095	\$207,231	\$107,086,32
ustice & Corrections			
Attorney General	\$130,157	\$0	\$130,15
Judiciary/Supreme Court	\$130,137	\$0	\$130,13
Public Defender	\$430,998	\$0	\$122,01
Public Safety	\$430,598	\$68,739	\$430,99
Rehabilitation & Correction	\$479,651	\$08,739	\$170,03
Youth Services	\$208,698	\$0	\$208,69
Total Justice & Corrections	\$208,098	· · · · ·	\$208,09
	\$1,472,011	\$68,739	Ş1,341,55
Revenue Distribution			
Revenue Distribution	\$7,459,188	\$0	\$7,459,18
otal Revenue Distribution	\$7,459,188	\$0	\$7,459,18
ransportation & Infrastructure			
Highway Distributions to Local Governments	\$9,213,882	\$0	\$9,213,88
Public Safety	\$1,983	\$0	\$1,98
Public Works	\$420,293	\$820,299	\$1,240,59
Transportation	\$3,960,344	\$0	\$3,960,34
Total Transportation & Infrastructure	\$13,596,502	\$820,299	\$14,416,80
	6245 505 505	64 - DO - D	4000 000 0T
Total Sandusky County Spending	\$215,797,282	\$4,538,727	\$220,336,01

|--|

Scioto County

	County Seat Portsmout	h	72,194 20	22 Population
	Square Miles 611		\$46,319 20	22 Per Capita Income
C	ategory	Subsidy	Capital	Total
COVID-19 Relief				
Development		\$3,380,845	\$0	\$3,380,845
Mental Health	and Addiction Services	\$48,061	\$0	\$48,061
Natural Resour	ces	\$0	\$1,334,196	\$1,334,196
Office of Budge	t and Management	\$14,736,258	\$0	\$14,736,258
Ohio Facilities (Commission	Construction	\$0	\$2,058,237	\$2,058,237
Total COVID-19 Re	elief	\$18,165,164	\$3,392,433	\$21,557,597
Education				
Arts Council		\$73,418	\$0	\$73,418
Education		\$123,237,279	\$0	\$123,237,279
Higher Educatio	on	\$21,858,807	\$1,770,447	\$23,629,254
Ohio Facilities C Commission	Construction	\$0	\$10,382,619	\$10,382,619
Total Education		\$145,169,504	\$12,153,066	\$157,322,570
General Governm	ent			
Administrative	Services	\$0	\$16,262	\$16,262
Agriculture		\$146,512	\$100,000	\$246,512
Bureau of Worl	kers' Compensation	\$208,123	\$0	\$208,123
Commerce		\$62,776	\$0	\$62,776
Development		\$9,675,831	\$269,161	\$9,944,992
Environmental	Protection	\$552,248	\$0	\$552,248
Natural Resour	ces	\$3,654,352	\$15,353,953	\$19,008,305
Secretary of Sta	ate	\$105,697	\$0	\$105,697
Total General Gov	vernment	\$14,405,539	\$15,739,376	\$30,144,915

Catagan	Cub side	Consisted	Tatal
	Subsidy	Capital	Total
Health & Human Services	\$1,978,636	\$0	\$1,978,636
Aging			
Commission on Minority Health	\$4,035	\$0	\$4,03
Developmental Disabilities	\$2,734,147	\$213,000	\$2,947,14
Embalmers and Funeral Directors Board	\$1,834	\$0	\$1,834
Health	\$611,980	\$0	\$611,980
Jobs and Family Services	\$6,891,659	\$0	\$6,891,659
Medicaid	\$221,804,228	\$0	\$221,804,22
Mental Health and Addiction Services	\$2,044,888	\$655,615	\$2,700,503
Opportunities for Ohioans with Disabilities	\$336,438	\$0	\$336,43
Total Health & Human Services	\$236,407,845	\$868,615	\$237,276,46
	1	I	
Justice & Corrections	40	A	
Adjutant General	\$0	\$4,615	\$4,61
Attorney General	\$291,501	\$0	\$291,50
Judiciary/Supreme Court	\$3,694	\$0	\$3,69
Public Defender	\$624,668	\$0	\$624,66
Public Safety	\$563,084	\$0	\$563,08
Rehabilitation & Correction	\$12,455,492	\$4,504,820	\$16,960,31
Youth Services	\$583,376	\$0	\$583 <i>,</i> 37
Total Justice & Corrections	\$14,521,815	\$4,509,435	\$19,031,25
Revenue Distribution			
Revenue Distribution	\$7,947,699	\$0	\$7,947,69
Total Revenue Distribution	\$7,947,699	\$0	\$7,947,69
I	<i><i><i></i></i></i>	* •	<i><i><i></i></i></i>
Transportation & Infrastructure		i	
Highway Distributions to Local Governments	\$9,579,452	\$0	\$9,579,45
Public Safety	\$4,550	\$0	\$4,55
Public Works	\$0	\$1,858,300	\$1,858,30
Transportation	\$14,589,165	\$0	\$14,589,16
Total Transportation & Infrastructure	\$24,173,167	\$1,858,300	\$26,031,46
1	1		

S
S

Seneca County

County Seat Tiffin		54,632	2022 Population
Square Miles 551		\$47,563	2022 Per Capita Income
Category	Subsidy	Capital	Total
COVID-19 Relief			
Development	\$239,649	ç	\$0 \$239,649
Jobs and Family Services	\$1,538	ç	\$0 \$1,538
Office of Budget and Management	\$5,362,279	ç	\$0 \$5,362,279
Ohio Facilities Construction Commission	\$0	\$1,621,87	70 \$1,621,870
Total COVID-19 Relief	\$5,603,466	\$1,621,87	70 \$7,225,336
Education			
Arts Council	\$29,975	ç	\$0 \$29,975
Education	\$68,032,218	ç	\$68,032,218
Higher Education	\$2,648,249	ç	\$0 \$2,648,249
Total Education	\$70,710,442	ç	\$70,710,442
General Government			
Agriculture	\$837,659	\$247,82	20 \$1,085,479
Architects Board	\$200	ç	\$0 \$200
Bureau of Workers' Compensation	\$205,573	ç	\$0 \$205,573
Commerce	\$111,745	ç	\$0 \$111,745
Development	\$171,961	ç	\$0 \$171,961
Environmental Protection	\$159,013	ç	\$0 \$159,013
Natural Resources	\$857,316	\$464,04	\$1,321,362
Secretary of State	\$43,497	ç	\$43,497
Total General Government	\$2,386,964	\$711,86	56 \$3,098,830

Seneca County			FY 2023
Category	Subsidy	Capital	Total
Health & Human Services			
Aging	\$678,210	\$0	\$678,210
Developmental Disabilities	\$4,500,210	\$77,037	\$4,577,247
Health	\$84,377	\$0	\$84,377
Jobs and Family Services	\$3,420,501	\$0	\$3,420,501
Medicaid	\$93,387,726	\$0	\$93,387,726
Mental Health and Addiction Services	\$3,290,785	\$0	\$3,290,785
Opportunities for Ohioans with Disabilities	\$108,907	\$0	\$108,907
Veterans' Services	\$1,735	\$0	\$1,735
Total Health & Human Services	\$105,472,451	\$77,037	\$105,549,488
		- 1	
Justice & Corrections	4	4.	
Attorney General	\$186,384	\$0	\$186,384
Judiciary/Supreme Court	\$130,325	\$0	\$130,325
Public Defender	\$252,882	\$0	\$252,882
Public Safety	\$30,260	\$0	\$30,260
Rehabilitation & Correction	\$4,629,192	\$0	\$4,629,192
Youth Services	\$365,258	\$0	\$365,258
Total Justice & Corrections	\$5,594,301	\$0	\$5,594,301
Revenue Distribution			
Revenue Distribution	\$6,514,169	\$0	\$6,514,169
Total Revenue Distribution	\$6,514,169	\$0	\$6,514,169
Transportation & Infrastructure	I.	I	
Highway Distributions to Local Governments	\$10,105,206	\$0	\$10,105,206
Public Safety	\$1,833	\$0	\$1,833
Public Works	\$421,266	\$723,737	\$1,145,003
Transportation	\$2,914,527	\$0	\$2,914,527
Total Transportation & Infrastructure	\$13,442,832	\$723,737	\$14,166,569
		-	
Total Seneca County Spending	\$209,724,625	\$3,134,510	\$212,859,135

	Shelby County
<u> </u>	

	County Seat Sidney		47,671	2022 Population
	Square Miles 409		\$51,955	2022 Per Capita Income
C	ategory	Subsidy	Capital	Total
COVID-19 Relief				
Development		\$4,000,000	ç	\$0 \$4,000,000
Jobs and Family	v Services	\$45,427	ç	\$0 \$45,427
Natural Resource	ces	\$0	\$68,36	58 \$68,368
Office of Budge	t and Management	\$3,161,792	ç	\$0 \$3,161,792
Ohio Facilities C Commission	Construction	\$0	\$1,049,98	\$1,049,980
Total COVID-19 Re	elief	\$7,207,219	\$1,118,34	\$8,325,567
Education				
Arts Council		\$16,514	ç	\$0 \$16,514
Education		\$55,344,783	ç	\$55,344,783
Ohio History Co	onnection	\$1,387	ç	\$0 \$1,387
Total Education		\$55,362,684	ç	\$0 \$55,362,684
General Governme	ent			
Administrative	Services	\$0	\$16,49	90 \$16,490
Agriculture		\$317,532	ç	\$0 \$317,532
Bureau of Work	kers' Compensation	\$143,454	ç	\$0 \$143,454
Commerce		\$214,203	ç	\$0 \$214,203
Development		\$271,637	ç	\$0 \$271,637
Environmental	Protection	\$49,967	ç	\$0 \$49,967
Natural Resource	ces	\$71,710	\$67,00	\$138,710
Public Utilities (Commission	\$13,400	ç	\$0 \$13,400
Secretary of Sta	ite	\$65,745	<u> </u>	\$65,745
Total General Gov	ernment	\$1,147,648	\$83,49	90 \$1,231,138

shelby County			FY 202
Category	Subsidy	Capital	Total
Health & Human Services			
Aging	\$328,709	\$0	\$328,70
Developmental Disabilities	\$462,541	\$0	\$462,54
Embalmers and Funeral Directors Board	\$7,135	\$0	\$7,13
Health	\$187,169	\$0	\$187,16
Jobs and Family Services	\$2,830,774	\$0	\$2,830,77
Medicaid	\$53,863,573	\$0	\$53,863,57
Mental Health and Addiction Services	\$6,339	\$0	\$6 <i>,</i> 33
Opportunities for Ohioans with Disabilities	\$14,770	\$0	\$14,77
Fotal Health & Human Services	\$57,701,010	\$0	\$57,701,01
		1	
ustice & Corrections	t	40	
Adjutant General	\$1,282	\$0	\$1,28
Attorney General	\$367,948	\$0	\$367,94
Judiciary/Supreme Court	\$27,595	\$0	\$27,59
Public Defender	\$533,409	\$0	\$533,40
Public Safety	\$42,025	\$0	\$42,02
Rehabilitation & Correction	\$379,452	\$0	\$379,45
Youth Services	\$585,740	\$0	\$585,74
otal Justice & Corrections	\$1,937,451	\$0	\$1,937,45
Revenue Distribution			
Revenue Distribution	\$5,437,825	\$0	\$5,437,82
otal Revenue Distribution	\$5,437,825	\$0	\$5,437,82
ransportation & Infrastructure		I	
Highway Distributions to Local Governments	\$10,251,541	\$0	\$10,251,54
Public Safety	\$1,541	\$0	\$1,54
Public Works	\$208,360	\$1,366,406	\$1,574,76
Transportation	\$6,192,448	\$0	\$6,192,44
otal Transportation & Infrastructure	\$16,653,890	\$1,366,406	\$18,020,29
Fotal Shelby County Spending	\$145,447,727	\$2,568,244	\$148,015,97
iotal shelby county spending	₽±₹₽,₹₹7,121	72,300,244	2140,013,3

	Stark County			FY 2023
	County Seat Canton		372,657 202	22 Population
	Square Miles 567		\$53,588 202	22 Per Capita Income
C	ategory	Subsidy	Capital	Total
COVID-19 Relief	0 /		·	
Development		\$16,152,357	\$0	\$16,152,357
Jobs and Family	/ Services	\$214,161	\$0	\$214,161
Mental Health a	and Addiction Services	\$481,600	\$0	\$481,600
Office of Budge	t and Management	\$26,186,088	\$0	\$26,186,088
Ohio Facilities (Commission	Construction	\$0	\$5,569,569	\$5,569,569
Total COVID-19 Re	elief	\$43,034,206	\$5,569,569	\$48,603,775
Education				1
Arts Council		\$272,661	\$0	\$272,661
Education		\$398,912,455	\$0	\$398,912,455
Higher Educatio	on	\$35,796,080	\$1,406,145	\$37,202,225
Ohio Facilities C Commission	Construction	\$0	\$2,307,798	\$2,307,798
Total Education		\$434,981,196	\$3,713,943	\$438,695,139
General Governm	ent			
Adjutant Gener	al	\$3,419	\$0	\$3,419
Administrative	Services	\$0	\$912	\$912
Agriculture		\$273,876	\$0	\$273,876
Air Quality Dev	elopment Authority	\$20,000	\$0	\$20,000
Bureau of Work	kers' Compensation	\$885,829	\$0	\$885,829
Commerce		\$530,045	\$0	\$530,045
Development		\$7,575,883	\$105,210	\$7,681,093
Environmental	Protection	\$1,246,386	\$0	\$1,246,386
Natural Resour	ces	\$2,520	\$2,442,276	\$2,444,796
Public Utilities	Commission	\$167,792	\$0	\$167,792
Secretary of Sta	ate	\$376,872	\$0	\$376,872
Total General Gov	vernment	\$11,082,622	\$2,548,398	\$13,631,020

tark County			FY 202
Category	Subsidy	Capital	Total
Health & Human Services			
Aging	\$3,527,425	\$0	\$3,527,42
Commission on Minority Health	\$185,207	\$0	\$185,20
Developmental Disabilities	\$18,382,799	\$615 <i>,</i> 405	\$18,998,20 [,]
Embalmers and Funeral Directors Board	\$3,850	\$0	\$3,850
Health	\$2,145,883	\$0	\$2,145,88
Jobs and Family Services	\$24,298,199	\$0	\$24,298,19
Medicaid	\$646,223,914	\$0	\$646,223,91
Mental Health and Addiction Services	\$5,170,980	\$80,863	\$5,251,84
Nursing Board	\$186,563	\$0	\$186,563
Opportunities for Ohioans with Disabilities	\$1,040,830	\$0	\$1,040,830
Veterans' Services	\$14,225	\$0	\$14,22
Fotal Health & Human Services	\$701,179,875	\$696,268	\$701,876,14
lustice & Corrections			
Attorney General	\$764,438	\$0	\$764,43
Judiciary/Supreme Court	\$154,361	\$0	\$154,36
Public Defender	\$6,357,000	\$0	\$6,357,00
Public Safety	\$374,756	\$0	\$374,75
Rehabilitation & Correction	\$7,911,666	\$0	\$7,911,66
Youth Services	\$4,064,674	\$148,527	\$4,213,20
Total Justice & Corrections	\$19,626,895	\$148,527	\$19,775,42
Revenue Distribution			
Revenue Distribution	\$44,998,565	\$0	\$44,998,56
Fotal Revenue Distribution	\$44,998,565	\$0	\$44,998,56
Fransportation & Infrastructure			
Highway Distributions to Local Governments	\$30,211,667	\$0	\$30,211,66
Public Safety	\$20,462	\$0	\$20,46
Public Works	\$1,770,188	\$7,995,523	\$9,765,71
Transportation	\$20,500,515	\$0	\$20,500,51
Total Transportation & Infrastructure	\$52,502,832	\$7,995,523	\$60,498,35
	\$1,307,406,191	\$20,672,228	\$1,328,078,41

Summit County

	County Seat	Akron		535,882	2022 Population
	Square Miles	419		\$62,207	2022 Per Capita Income
C	Category		Subsidy	Capital	Total
COVID-19 Relief					
Development		\$12,697,559		\$0 \$12,697,559	
Jobs and Family Services		\$833,000		\$0 \$833,000	
Mental Health and Addiction Services		\$50 <i>,</i> 400		\$0 \$50,400	
Natural Resources		\$0	\$34,5	41 \$34,541	
Office of Budget and Management		\$32,946,977		\$0 \$32,946,977	
Ohio Facilities Construction Commission		\$0	\$7,823,8	86 \$7,823,886	
Commission			ΨŪ	Ţ7,023,0	ου <i>γ</i> 7,025,000
Commission Total COVID-19 R	elief		\$46,527,936	\$7,858,4	
	elief				
Total COVID-19 R	elief			\$7,858,4	
Total COVID-19 R			\$46,527,936	\$7,858,4	27 \$54,386,363
Total COVID-19 R Education Arts Council Broadcast Educ			\$46,527,936 \$629,298	\$7,858,4	27 \$54,386,363 \$0 \$629,298
Total COVID-19 R Education Arts Council Broadcast Educ Commission	cational Media		\$46,527,936 \$629,298 \$43,629	\$7,858,4	27 \$54,386,363 \$0 \$629,298 \$0 \$43,629 \$0 \$553,985,445
Total COVID-19 R Education Arts Council Broadcast Educ Commission Education	cational Media on		\$46,527,936 \$629,298 \$43,629 \$553,985,445	\$7,858,4	27 \$54,386,363 \$0 \$629,298 \$0 \$43,629 \$0 \$553,985,445 92 \$108,020,146
Total COVID-19 RelEducationArts CouncilBroadcast EducCommissionEducationHigher EducationOhio Facilities (cational Media on Construction		\$46,527,936 \$629,298 \$43,629 \$553,985,445 \$95,811,754	\$ 7,858,4 \$12,208,3 \$11,293,2	27 \$54,386,363 \$0 \$629,298 \$0 \$43,629 \$0 \$553,985,445 92 \$108,020,146

ummit County			FY 202
Category	Subsidy	Capital	Total
eneral Government	. 1	. 1	
Accountancy Board	\$16,682	\$0	\$16,68
Adjutant General	\$3,295	\$0	\$3,29
Agriculture	\$312,833	\$250,000	\$562,83
Architects Board	\$100	\$0	\$10
Bureau of Workers' Compensation	\$566,390	\$0	\$566,39
Commerce	\$873,958	\$0	\$873,95
Commission on Hispanic & Latino Affairs	\$72,058	\$0	\$72,05
Development	\$8,577,430	\$1,149,909	\$9,727,33
Environmental Protection	\$1,984,140	\$0	\$1,984,14
Natural Resources	\$273,392	\$5,719,248	\$5,992,64
Public Utilities Commission	\$62,784	\$0	\$62,78
Secretary of State	\$608,996	\$0	\$608,99
otal General Government	\$13,352,058	\$7,119,157	\$20,471,21
ealth & Human Services			
Aging	\$4,990,709	\$0	\$4,990,70
Commission on Minority Health	\$330,854	\$0	\$330,85
Developmental Disabilities	\$18,319,242	\$1,178,684	\$19,497,92
Embalmers and Funeral Directors Board	\$13,410	\$0	\$13,43
Health	\$3,237,199	\$0	\$3,237,19
Jobs and Family Services	\$34,691,895	\$0	\$34,691,89
Medicaid	\$993,751,826	\$0	\$993,751,82
Mental Health and Addiction Services	\$6,491,819	\$2,558,322	\$9,050,14
Opportunities for Ohioans with Disabilities	\$1,630,783	\$0	\$1,630,78
Veterans' Services	\$17,315	\$0	\$17,32

Summit County			FY 2023
Category	Subsidy	Capital	Total
Justice & Corrections			
Adjutant General	\$1,272	\$571,512	\$572,784
Attorney General	\$1,062,581	\$0	\$1,062,581
Judiciary/Supreme Court	\$27,586	\$0	\$27,586
Public Defender	\$8,164,771	\$0	\$8,164,771
Public Safety	\$1,168,643	\$0	\$1,168,643
Rehabilitation & Correction	\$10,651,795	\$0	\$10,651,795
Youth Services	\$5,620,308	\$0	\$5,620,308
Total Justice & Corrections	\$26,696,956	\$571,512	\$27,268,468
Revenue Distribution	' '		
Revenue Distribution	\$84,433,887	\$0	\$84,433,887
Total Revenue Distribution	\$84,433,887	\$0	\$84,433,887
Transportation & Infrastructure			
Highway Distributions to Local Governments	\$40,590,549	\$0	\$40,590,549
Public Safety	\$34,054	\$0	\$34,054
Public Works	\$0	\$1,346,733	\$1,346,733
Transportation	\$71,996,426	\$0	\$71,996,426
Total Transportation & Infrastructure	\$112,621,029	\$1,346,733	\$113,967,762
Total Summit County Spending	\$1,997,604,425	\$44,134,524	\$2,041,738,949



Trumbull County

	County Seat Warren		200,643	2022 Population
	Square Miles 608		\$45,564	2022 Per Capita Income
C	Category	Subsidy	Capital	Total
COVID-19 Relief				
Development		\$6,427,144		\$0 \$6,427,144
Jobs and Family	y Services	\$6,276		\$0 \$6,276
Mental Health	and Addiction Services	\$205,600		\$0 \$205,600
Office of Budge	et and Management	\$15,601,158		\$0 \$15,601,158
Ohio Facilities (Commission	Construction	\$0	\$3,161,8	\$3,161,812
Total COVID-19 R	elief	\$22,240,178	\$3,161,8	12 \$25,401,990
Education				
Arts Council		\$8,629		\$0 \$8,629
Education		\$213,737,962	:	\$0 \$213,737,962
Higher Education	วท	\$300,063	\$571 <i>,</i> 9	22 \$871,984
Library Board		\$120,000	:	\$0 \$120,000
Ohio Facilities (Commission	Construction	\$0	\$920,9	97 \$920,997
Total Education		\$214,166,654	\$1,492,9	19 \$215,659,572
General Governm	ent			
Adjutant Gener	al	\$242		\$0 \$242
Agriculture		\$250,595	:	\$0 \$250,595
Architects Boar	ď	\$100		\$0 \$100
Bureau of Wor	kers' Compensation	\$611,820	:	\$0 \$611,820
Commerce		\$536,501	:	\$0 \$536,501
Development		\$5,236,855	\$100,7	68 \$5,337,622
Environmental	Protection	\$187,734		\$0 \$187,734
Natural Resour	ces	\$2,317,263	\$1,180,7	95 \$3,498,058
Public Utilities	Commission	\$35,800		\$0 \$35,800
Secretary of Sta	ate	\$193,611		\$0 \$193,611
Total General Gov	vernment	\$9,370,521	\$1,281,5	63 \$10,652,083

Category	Subsidy	Capital	Total
lealth & Human Services	Subsidy	Capital	10101
Aging	\$1,924,396	\$0	\$1,924,396
Commission on Minority Health	\$3,500	\$0	\$3,500
, Developmental Disabilities	\$3,943,850	\$62,400	\$4,006,250
Embalmers and Funeral Directors Board	\$3,230	\$0	\$3,23
Health	\$846,434	\$0	\$846,43
Jobs and Family Services	\$13,660,760	\$0	\$13,660,76
Medicaid	\$367,355,002	\$0	\$367,355,00
Mental Health and Addiction Services	\$1,890,352	\$211,866	\$2,102,21
Nursing Board	\$79,925	\$0	\$79,92
Opportunities for Ohioans with Disabilities	\$497,477	\$0	\$497,47
Veterans' Services	\$4,918	\$0	\$4,91
otal Health & Human Services	\$390,209,844	\$274,266	\$390,484,11
ustice & Corrections			
Attorney General	\$447,129	\$0	\$447,12
Public Defender	\$2,249,586	\$0	\$2,249,58
Public Safety	\$332,997	\$0	\$332,99
Rehabilitation & Correction	\$6,954,820	\$5,829,308	\$12,784,12
Youth Services	\$1,255,069	\$0	\$1,255,06
otal Justice & Corrections	\$11,239,601	\$5,829,308	\$17,068,90
Revenue Distribution			
Revenue Distribution	\$26,356,572	\$0	\$26,356,57
otal Revenue Distribution	\$26,356,572	\$0	\$26,356,57
ransportation & Infrastructure			
Highway Distributions to Local Governments	\$19,716,945	\$0	\$19,716,94
Public Safety	\$7,430	\$0	\$7,43
Public Works	\$478,022	\$5,752,792	\$6,230,81
Transportation	\$5,503,829	\$0	\$5,503,82
otal Transportation & Infrastructure	\$25,706,226	\$5,752,792	\$31,459,01
· · · · · · · · · · · · · · · · · · ·			



Tuscarawas County

	County Seat New Philad	delphia	91,937 20	022 Population
	Square Miles 555		\$51,879 20	022 Per Capita Income
C	ategory	Subsidy	Capital	Total
COVID-19 Relief				
Development		\$2,453,711	\$0	\$2,453,711
Jobs and Family	Services	\$148,314	\$0	\$148,314
Mental Health a	and Addiction Services	\$113,357	\$0	\$113,357
Office of Budge	t and Management	\$11,053,551	\$0	\$11,053,551
Ohio Facilities C Commission	Construction	\$0	\$1,353,805	\$1,353,805
Total COVID-19 Relief		\$13,768,933	\$1,353,805	5 \$15,122,738
Education				
Arts Council		\$59,237	\$0	\$59,237
Education		\$106,022,433	\$0	\$106,022,433
Higher Educatio	Higher Education		\$544,956	5 \$1,081,353
Ohio Facilities C Commission	Construction	\$0	\$7,974,294	\$7,974,294
Ohio History Co	nnection	\$432,479	\$0	\$432,479
Total Education		\$107,050,546	\$8,519,250	\$115,569,796
General Governme	ent			
Agriculture		\$275,657	\$0	\$275,657
Air Quality Deve	elopment Authority	\$17,357	\$0	\$17,357
Bureau of Work	Bureau of Workers' Compensation		\$0	\$201,725
Commerce	Commerce		\$0	\$146,377
Development		\$1,022,915	\$0	\$1,022,915
Development		. , ,		
Development Environmental	Protection	\$129,232	\$0	\$129,232
		. , ,	\$0 \$97,117	. ,
Environmental	ces	\$129,232		\$173,677

Suscarawas County			FY 202
Category	Subsidy	Capital	Total
Health & Human Services			
Aging	\$1,186,141	\$0	\$1,186,141
Commission on Minority Health	\$292,427	\$0	\$292,427
Developmental Disabilities	\$2,238,660	\$93,944	\$2,332,604
Embalmers and Funeral Directors Board	\$7,000	\$0	\$7,000
Health	\$621,673	\$0	\$621,673
Jobs and Family Services	\$5,479,354	\$0	\$5,479,354
Medicaid	\$132,532,971	\$0	\$132,532,97
Mental Health and Addiction Services	\$2,232,249	\$0	\$2,232,249
Opportunities for Ohioans with Disabilities	\$91,341	\$0	\$91,342
Veterans' Services	\$3,665	\$0	\$3,665
Total Health & Human Services	\$144,685,481	\$93,944	\$144,779,42
Justice & Corrections	1	·	
Adjutant General	\$0	\$2,000	\$2,00
Attorney General	\$308,551	\$2,000	\$2,00
Judiciary/Supreme Court	\$11,698	\$0	\$11,698
Public Defender	\$1,149,510	\$0 \$0	\$1,149,51
Public Safety	\$30,464	\$0 \$0	\$1,149,51
Rehabilitation & Correction		\$0 \$0	
	\$648,950 \$138,323		\$648,95
Youth Services Total Justice & Corrections	. ,	\$0	\$138,32
Total Justice & Corrections	\$2,287,496	\$2,000	\$2,289,49
Revenue Distribution			
Revenue Distribution	\$10,205,461	\$0	\$10,205,46
Total Revenue Distribution	\$10,205,461	\$0	\$10,205,463
Transportation & Infrastructure			
Highway Distributions to Local Governments	\$13,966,353	\$0	\$13,966,35
Public Safety	\$3,276	\$0	\$3,27
Public Works	\$0	\$2,255,445	\$2,255,44
Transportation	\$7,770,285	\$0	\$7,770,28
Total Transportation & Infrastructure	\$21,739,914	\$2,255,445	\$23,995,35
Total Tuscarawas County Spending	\$301,644,949	\$12,321,561	\$313,966,509

Union County

	County Seat Marysvill	e	66,898	2022 Population
	Square Miles 434		\$69,498	2022 Per Capita Income
C	Category	Subsidy	Capital	Total
COVID-19 Relief				
Development		\$4,739,626		\$0 \$4,739,626
Mental Health	and Addiction Services	\$46,400	:	\$0 \$46,400
Office of Budge	et and Management	\$3,400,837	:	\$0 \$3,400,83
Ohio Facilities (Commission	Construction	\$0	\$1,049,12	\$1,049,123
Total COVID-19 Re	elief	\$8,186,863	\$1,049,12	\$9,235,986
Education				
Arts Council		\$11,896	:	\$0 \$11,896
Education		\$42,091,617	:	\$0 \$42,091,617
Higher Education	วท	\$24,500		\$0 \$24,500
Total Education		\$42,128,013	:	\$0 \$42,128,013
General Governm	ent			
Agriculture		\$495,992	\$385,0	00 \$880,992
Architects Boar	ď	\$100	:	\$0 \$100
Bureau of Worl	kers' Compensation	\$69,318		\$0 \$69,318
Commerce		\$55,202		\$0 \$55,202
Development		\$255,297		\$0 \$255,29
Environmental	Protection	\$455,357		\$0 \$455,35
Natural Resour	ces	\$0	\$164,4	12 \$164,412
Secretary of Sta	ate	\$59,082		\$0 \$59,082
Total General Gov	vernment	\$1,390,348	\$549,43	12 \$1,939,760

Category	Subsidy	Capital	Total
Health & Human Services	, , , , , , , , , , , , , , , , , , , ,		
Aging	\$213,149	\$0	\$213,149
Developmental Disabilities	\$718,247	\$192,976	\$911,223
Health	\$133,494	\$0	\$133,494
Jobs and Family Services	\$2,167,933	\$0	\$2,167,933
Medicaid	\$55,742,820	\$0	\$55,742,820
Mental Health and Addiction Services	\$1,702,796	\$172,500	\$1,875,296
Opportunities for Ohioans with Disabilities	\$144,819	\$0	\$144,819
Veterans' Services	\$3,000	\$0	\$3,000
Total Health & Human Services	\$60,826,258	\$365,476	\$61,191,734
Justice & Corrections			
Attorney General	\$125,110	\$0	\$125,110
Public Defender	\$442,366	\$0	\$442,366
Public Safety	\$18,136	\$0	\$18,136
Rehabilitation & Correction	\$1,156,946	\$13,774,577	\$14,931,523
Youth Services	\$216,779	\$221,612	\$438,391
Total Justice & Corrections	\$1,959,337	\$13,996,189	\$15,955,526
Revenue Distribution			
Revenue Distribution	\$7,397,146	\$0	\$7,397,146
Total Revenue Distribution	\$7,397,146	\$0	\$7,397,146
Transportation & Infrastructure			
Highway Distributions to Local Governments	\$9,829,814	\$0	\$9,829,814
Public Safety	\$1,554	\$0	\$1,554
Public Works	\$0	\$1,000,000	\$1,000,000
Transportation	\$9,101,132	\$0	\$9,101,132
Total Transportation & Infrastructure	\$18,932,500	\$1,000,000	\$19,932,500
Total Union County County dive	¢140.000.465	¢46.000.000	6453 300 004
Total Union County Spending	\$140,820,465	\$16,960,200	\$157,780,66



Van Wert County

	County Seat Van Wert		28,769 2	022 Population
	Square Miles 405		\$49,563 2	022 Per Capita Income
C	Category	Subsidy	Capital	Total
COVID-19 Relief				
Development		\$594,365	\$	0 \$594,365
Jobs and Family	y Services	\$154	Şi	0 \$154
Office of Budge	et and Management	\$1,600,827	Ş	0 \$1,600,827
Ohio Facilities (Commission	Construction	\$0	\$335,17	8 \$335,178
Total COVID-19 Re	elief	\$2,195,346	,346 \$335,178 \$2,530	
Education				
Arts Council		\$44,459	\$	0 \$44,459
Education	Education		Şi	0 \$29,551,220
Higher Education		\$292,322	Ş	0 \$292,322
Ohio Facilities (Commission	Construction	\$0	\$0 \$1,013,069 \$1	
Total Education		\$29,888,001	\$1,013,069 \$30,901,	
General Governm	ent			
Administrative	Services	\$0	\$16,26	2 \$16,262
Agriculture		\$3,816,592	Şi	0 \$3,816,592
Bureau of Worl	kers' Compensation	\$80,529	Şi	0 \$80,529
Commerce		\$134,483	Şi	0 \$134,483
Development		\$1,017,450	Şi	0 \$1,017,450
Environmental	Environmental Protection		\$(0 \$40,068
Natural Resour	ces	\$63,440	\$223,77	1 \$287,211
Public Utilities	Commission	\$49,660	Şi	0 \$49,660
Secretary of Sta	ate	\$68,049	Şi	0 \$68,049
Total General Gov	/ernment	\$5,270,271	\$240,03	3 \$5,510,304

Van Wert County			FY 2023
Category	Subsidy	Capital	Total
Health & Human Services			
Aging	\$223,063	\$0	\$223,063
Developmental Disabilities	\$251,155	\$278,983	\$530,138
Health	\$267,277	\$0	\$267,277
Jobs and Family Services	\$1,186,743	\$0	\$1,186,743
Medicaid	\$35,178,591	\$0	\$35,178,591
Mental Health and Addiction Services	\$3,526	\$0	\$3,526
Opportunities for Ohioans with Disabilities	\$6,799	\$0	\$6,799
Veterans' Services	\$940	\$0	\$940
Total Health & Human Services	\$37,118,094	\$278,983	\$37,397,077
	I	I	
Justice & Corrections	¢400 700	ćo	¢ 400 70
Attorney General	\$409,708	\$0	\$409,708
Judiciary/Supreme Court	\$149,584	\$0	\$149,584
Public Defender	\$285,451	\$0	\$285,453
Public Safety	\$19,918	\$0	\$19,918
Rehabilitation & Correction	\$164,860	\$0	\$164,860
Youth Services	\$291,510	\$0	\$291,510
Total Justice & Corrections	\$1,321,031	\$0	\$1,321,031
Revenue Distribution			
Revenue Distribution	\$3,336,339	\$0	\$3,336,339
Total Revenue Distribution	\$3,336,339	\$0	\$3,336,339
I	+-))	* *	<i>,,,,,,,,,,,,,,,,,,,,,,,,,,,,,,,,,,,,,</i>
Transportation & Infrastructure	· · · · · · · · · · · · · · · · · · ·	1	
Highway Distributions to Local Governments	\$7,754,674	\$0	\$7,754,674
Public Safety	\$670	\$0	\$670
Public Works	\$465,000	\$1,000,000	\$1,465,000
Transportation	\$1,815,584	\$0	\$1,815,584
Total Transportation & Infrastructure	\$10,035,928	\$1,000,000	\$11,035,928
Total Van Wert County Spending	\$89,165,010	\$2,867,263	\$92,032,271

Vinton County

	County Seat McArthur		12,565	2022 Population
	Square Miles 411		\$40,536	2022 Per Capita Income
C	ategory	Subsidy	Capital	Total
COVID-19 Relief				
Development		\$321,903		\$0 \$321,903
Natural Resour	ces	\$0	\$38	\$382
Office of Budge	t and Management	\$645,424		\$0 \$645,424
Ohio Facilities C Commission	Construction	\$0	\$109,17	79 \$109,179
Total COVID-19 Re	elief	\$967,327	\$109,50	51 \$1,076,888
Education				
Arts Council		\$6,500	<u>,</u>	\$0 \$6,500
Education		\$18,074,548		\$0 \$18,074,548
Ohio History Co	onnection	\$6,249		\$6,249
Total Education		\$18,087,297	,	\$0 \$18,087,297
General Governm	ent			'
Administrative	Services	\$0	\$16,26	52 \$16,262
Agriculture		\$110,425		\$0 \$110,425
Bureau of Worl	kers' Compensation	\$48,412		\$0 \$48,412
Commerce		\$57,109		\$0 \$57,109
Development		\$273,351		\$0 \$273,351
Environmental	Protection	\$39,481		\$0 \$39,481
Natural Resour	ces	\$408,602	\$15,296,05	\$15,704,661
Secretary of Sta	ate	\$59,691	c T	\$0 \$59,691
Total General Gov	vernment	\$997,071	\$15,312,32	\$16,309,392
Health & Human S	Services			
Aging		\$333,356		\$0 \$333,356
Developmental	Disabilities	\$1,177,068	\$189,80	\$1,366,868
Health		\$427,964		\$0 \$427,964
Jobs and Family	/ Services	\$542,707		\$0 \$542,707
Medicaid		\$24,270,791	<u>,</u>	\$0 \$24,270,791
Mental Health	and Addiction Services	\$462		\$0 \$462
Total Health & Hu	man Services	\$26,752,348	\$189,80	\$26,942,148

Vinton County			FY 2023
Category	Subsidy	Capital	Total
Justice & Corrections			
Attorney General	\$56,969	\$0	\$56,969
Public Defender	\$186,288	\$0	\$186,288
Public Safety	\$68,600	\$0	\$68,600
Rehabilitation & Correction	\$145,384	\$0	\$145,384
Youth Services	\$108,125	\$0	\$108,125
Total Justice & Corrections	\$565,366	\$0	\$565,366
Revenue Distribution			
Revenue Distribution	\$1,424,026	\$0	\$1,424,026
Total Revenue Distribution	\$1,424,026	\$0	\$1,424,026
Transportation & Infrastructure			
Highway Distributions to Local Governments	\$6,471,110	\$0	\$6,471,110
Public Safety	\$468	\$0	\$468
Public Works	\$0	\$186,765	\$186,765
Transportation	\$1,142,051	\$0	\$1,142,051
Total Transportation & Infrastructure	\$7,613,629	\$186,765	\$7,800,394
Total Vinton County Spending	\$56,407,064	\$15,798,446	\$72,205,510

M
(
S

Varren County

	County Seat Lebanon		249,778 202	22 Population
	Square Miles 408		\$73,592 202	22 Per Capita Income
C	ategory	Subsidy	Capital	Total
COVID-19 Relief				
Development		\$4,170,636	\$0	\$4,170,636
Jobs and Family	/ Services	\$28,918	\$0	\$28,918
Mental Health	and Addiction Services	\$8,800	\$0	\$8,800
Natural Resour	ces	\$0	\$218	\$218
Office of Budge	t and Management	\$19,971,412	\$0	\$19,971,412
Ohio Facilities C Commission	Construction	\$0	\$2,606,163	\$2,606,163
Total COVID-19 Re	elief	\$24,179,766	\$2,606,381	\$26,786,147
Education				
Arts Council	Arts Council		\$0	\$12,510
Education		\$184,636,867	\$0	\$184,636,867
Higher Educatio	on	\$558,073	\$0	\$558,073
Total Education		\$185,207,450	\$0	\$185,207,450
General Governm	ent			
Agriculture		\$407,191	\$800,815	\$1,208,006
Bureau of Worl	kers' Compensation	\$188,604	\$0	\$188,604
Commerce		\$359,730	\$0	\$359,730
Development	Development		\$0	\$1,632,485
Environmental	Environmental Protection		\$0	\$46,237
Natural Resour	Natural Resources		\$4,226,967	\$4,785,334
Public Utilities	Public Utilities Commission		\$0	\$17,850
Secretary of Sta	Secretary of State		\$0	\$201,901
Total General Gov				

Catagony	Subsidy	Capital	Total
Category Category	Subsidy	Сарна	TOLAI
Aging	\$924,177	\$0	\$924,177
Developmental Disabilities	\$8,172,045	\$301,500	\$8,473,54
Embalmers and Funeral Directors	\$8,172,045	\$301,300	J0,473,J4.
Board	\$3,996	\$0	\$3,990
Health	\$405,585	\$0	\$405,58
Jobs and Family Services	\$7,666,308	\$0	\$7,666,30
Medicaid	\$213,460,822	\$0	\$213,460,822
Mental Health and Addiction Services	\$3,254,252	\$0	\$3,254,252
Opportunities for Ohioans with Disabilities	\$394,347	\$0	\$394,34
Veterans' Services	\$11,040	\$0	\$11,040
Total Health & Human Services	\$234,292,572	\$301,500	\$234,594,072
Justice & Corrections		I	
	ćo	¢20.709	¢20.70
Adjutant General	\$0	\$29,768	\$29,76
Attorney General	\$441,661	\$0	\$441,66
Judiciary/Supreme Court	\$30,570	\$0	\$30,57
Public Defender	\$965,226	\$0	\$965,22
Public Safety	\$301,332	\$0	\$301,33
Rehabilitation & Correction	\$646,248	\$997,727	\$1,643,97
Youth Services	\$1,350,491	\$0	\$1,350,49
Total Justice & Corrections	\$3,735,528	\$1,027,495	\$4,763,023
Revenue Distribution			
Revenue Distribution	\$24,301,758	\$0	\$24,301,758
Total Revenue Distribution	\$24,301,758	\$0	\$24,301,75
Transportation & Infrastructure	I	I	
Highway Distributions to Local			
Governments	\$18,069,274	\$0	\$18,069,27
Public Safety	\$6 <i>,</i> 572	\$0	\$6,572
Public Works	\$735 <i>,</i> 295	\$1,135,698	\$1,870,993
Transportation	\$4,458,948	\$0	\$4,458,948
Total Transportation & Infrastructure	\$23,270,089	\$1,135,698	\$24,405,78

Washington County

	County Seat Marietta		58,901 20	22 Population
	Square Miles 641		\$51,016 20	22 Per Capita Income
C	Category	Subsidy	Capital	Total
COVID-19 Relief				
Development		\$6,596,469	\$0	\$6,596,469
Jobs and Family	y Services	\$32,869	\$0	\$32,869
Mental Health	and Addiction Services	\$19,700	\$0	\$19,700
Office of Budge	et and Management	\$12,164,407	\$0	\$12,164,407
Ohio Facilities (Commission	Construction	\$0	\$1,091,345	\$1,091,345
Total COVID-19 R	elief	\$18,813,445	\$1,091,345	\$19,904,790
Education				
Arts Council		\$41,304	\$0	\$41,304
Education		\$47,200,499	\$0	\$47,200,499
Higher Education	on	\$8,386,096	\$1,042,307	\$9,428,403
Ohio Facilities (Commission	Construction	\$0	\$135,852	\$135,852
Ohio History Co	onnection	\$423,631	\$0	\$423,631
Total Education		\$56,051,530	\$1,178,159	\$57,229,689
General Governm	ent			
Administrative	Services	\$0	\$166,262	\$166,262
Agriculture		\$215,905	\$0	\$215,905
Bureau of Worl	kers' Compensation	\$133,666	\$0	\$133,666
Commerce	Commerce		\$0	\$153,633
Development		\$1,188,339	\$0	\$1,188,339
Environmental	Protection	\$311,953	\$0	\$311,953
Natural Resour	ces	\$80,372	\$7,178,310	\$7,258,681
Secretary of Sta	ate	\$16,840	\$0	\$16,840
Total General Gov	vernment	\$2,100,708	\$7,344,572	\$9,445,279

Washington County			FY 202
Category	Subsidy	Capital	Total
Health & Human Services	· · · · · · · · · · · · · · · · · · ·		
Aging	\$763,078	\$0	\$763,078
Developmental Disabilities	\$1,092,363	\$253,916	\$1,346,279
Embalmers and Funeral Directors Board	\$4,750	\$0	\$4,750
Health	\$502,637	\$0	\$502,637
Jobs and Family Services	\$3,698,185	\$0	\$3,698,185
Medicaid	\$97,278,213	\$0	\$97,278,213
Mental Health and Addiction Services	\$1,064,916	\$20,000	\$1,084,916
Opportunities for Ohioans with Disabilities	\$45,850	\$0	\$45,850
Total Health & Human Services	\$104,449,992	\$273,916	\$104,723,90
Justice & Corrections	, i	I	
Attorney General	\$315,498	\$0	\$315,498
Judiciary/Supreme Court	\$2,469	\$0	\$2,46
Public Defender	\$1,110,319	\$0	\$2,40
		\$0	
Public Safety	\$1,002,806		\$1,002,80
Rehabilitation & Correction	\$502,848	\$0	\$502,848
Youth Services	\$103,309	\$0	\$103,30
Total Justice & Corrections	\$3,037,249	\$0	\$3,037,249
Revenue Distribution			
Revenue Distribution	\$6,510,403	\$0	\$6,510,403
Total Revenue Distribution	\$6,510,403	\$0	\$6,510,403
Transportation & Infrastructure			
Highway Distributions to Local Governments	\$10,879,748	\$0	\$10,879,748
Public Safety	\$2,256	\$0	\$2,250
Public Works	\$0	\$2,066,871	\$2,066,87
Transportation	\$8,645,960	\$0	\$8,645,96
Total Transportation & Infrastructure	\$19,527,964	\$2,066,871	\$21,594,83
		,	
Total Washington County Spending	\$210,491,291	\$11,954,863	\$222,446,154

Wayne	County
~	•

	County Seat Wooster		116,559 20	022 Population
	Square Miles 551		\$53,174 20	022 Per Capita Income
C	Category	Subsidy	Capital	Total
COVID-19 Relief				
Development		\$1,266,810	\$0) \$1,266,810
Jobs and Family	y Services	\$11,321	\$0	\$11,321
Mental Health	and Addiction Services	\$266,747	\$0	\$266,747
Office of Budge	et and Management	\$10,823,780	\$0	\$10,823,780
Ohio Facilities (Commission	Construction	\$0	\$1,940,617	\$1,940,617
Total COVID-19 R	elief	\$12,368,658	\$1,940,617	\$14,309,275
Education				1
Arts Council		\$65,337	\$(\$65,337
Education		\$92,816,284	\$(. ,
Higher Education			\$5,640,998	. , ,
Ohio Facilities (\$1,201,591		
Commission		\$0	\$8,911,393	\$8,911,393
Ohio History Co	onnection	\$5,000	\$0	\$5,000
Total Education		\$94,088,212	\$14,552,391	L \$108,640,603
General Governm	ient			
Adjutant Gener	ral	\$2,364	\$0	\$2,364
Agriculture		\$364,030	\$0	\$364,030
Bureau of Wor	kers' Compensation	\$337,718	\$0	\$337,718
Commerce			\$(\$178,289
Development	Development		\$(\$2,097,764
Environmental	Environmental Protection		\$(\$55,335
Natural Resour	ces	\$448,397	\$1,551,281	L \$1,999,678
Public Utilities Commission		\$23,510	\$(\$23,510
Secretary of State		\$93,765	\$0	\$93,765
	ute	<i>\$56), 65</i>	T •	

Vayne County	Subsidy	Capital	FY 202 Total
Category	Subsidy	Capital	lotal
lealth & Human Services	61 025 021	ćo	64 025 02
Aging	\$1,025,831	\$0	\$1,025,83
Developmental Disabilities	\$1,903,432	\$66,489	\$1,969,92
Embalmers and Funeral Directors Board	\$12,900	\$0	\$12,90
Health	\$325,931	\$0	\$325 <i>,</i> 93
Jobs and Family Services	\$5,093,107	\$0	\$5,093,10
Medicaid	\$143,698,644	\$0	\$143,698,64
Mental Health and Addiction Services	\$2,597,445	\$333,750	\$2,931,19
Opportunities for Ohioans with Disabilities	\$73,101	\$0	\$73,10
Veterans' Services	\$4,065	\$0	\$4,06
otal Health & Human Services	\$154,734,456	\$400,239	\$155,134,69
ustice & Corrections			
	\$0	\$17,817	¢17 01
Adjutant General			\$17,81
Attorney General	\$341,402	\$0	\$341,40
Public Defender	\$1,151,909	\$0	\$1,151,90
Public Safety	\$421,548	\$0	\$421,54
Rehabilitation & Correction	\$592,180	\$0	\$592,18
Youth Services	\$710,748	\$0	\$710,74
otal Justice & Corrections	\$3,217,787	\$17,817	\$3,235,60
Revenue Distribution			
Revenue Distribution	\$12,922,960	\$0	\$12,922,96
otal Revenue Distribution	\$12,922,960	\$0	\$12,922,96
ransportation & Infrastructure		I	
Highway Distributions to Local Governments	\$13,241,222	\$0	\$13,241,22
Public Safety	\$3,218	\$0	\$3,21
Public Works	\$725,000	\$1,566,106	\$2,291,10
Transportation	\$7,475,772	\$1,500,100	\$7,475,77
	\$21,445,212	\$1,566,106	\$23,011,31
otal Transportation & Infrastructure	ŞZI,445,ZIZ∣	Ŷ <u></u> ,,,,,,,,,,,,,,,,,,,,,,,,,,,,,,,,,,,,	



Williams County

	County Seat Bryan		36,652	2022 Population
	Square Miles 425		\$48,999	2022 Per Capita Income
C	ategory	Subsidy	Capital	Total
COVID-19 Relief				
Development		\$3,292,933		\$0 \$3,292,933
Jobs and Family	y Services	\$8,822		\$0 \$8,822
Office of Budge	et and Management	\$4,968,776		\$0 \$4,968,776
Ohio Facilities (Commission	Construction	\$0	\$603,2	03 \$603,203
Total COVID-19 Re	elief	\$8,270,531	\$603,2	03 \$8,873,734
Education				
Arts Council		\$2,472		\$0 \$2,472
Education	Education			\$0 \$37,575,421
Ohio Facilities (Commission	Construction	\$0	\$125,0	00 \$125,000
Total Education		\$37,577,893	\$125,0	00 \$37,702,893
General Governm	ent			
Agriculture		\$4,296,345		\$0 \$4,296,345
Bureau of Worl	kers' Compensation	\$214,398		\$0 \$214,398
Commerce		\$124,819		\$0 \$124,819
Development	Development			\$0 \$820,823
Environmental	Environmental Protection			\$0 \$46,399
Natural Resour	Natural Resources		\$42,7	28 \$93,215
Public Utilities	Commission	\$9,500		\$0 \$9,500
Secretary of Sta	ate	\$2,381		\$0 \$2,381
Total General Gov	vernment	\$5,565,152	\$42,7	28 \$5,607,880
		-	-	

Williams County			FY 202
Category	Subsidy	Capital	Total
Health & Human Services			
Aging	\$290,870	\$0	\$290,870
Developmental Disabilities	\$177,723	\$0	\$177,723
Embalmers and Funeral Directors Board	\$5,750	\$0	\$5,750
Health	\$87,443	\$0	\$87,443
Jobs and Family Services	\$2,205,299	\$0	\$2,205,299
Medicaid	\$50,183,481	\$0	\$50,183,481
Mental Health and Addiction Services	\$3,082	\$0	\$3,082
Opportunities for Ohioans with Disabilities	\$81,129	\$0	\$81,129
Veterans' Services	\$2,500	\$0	\$2,500
Justice & Corrections			
Attorney General	\$113,618	\$0	\$113,618
Public Defender	\$251,311	\$0	\$251,312
Public Safety	\$5,489	\$0	\$5,489
Rehabilitation & Correction	\$692,032	\$0	\$692,032
Youth Services	\$164,933	\$0	\$164,933
Total Justice & Corrections	\$1,227,383	\$0	\$1,227,38
Revenue Distribution			
Revenue Distribution	\$4,646,215	\$0	\$4,646,215
Total Revenue Distribution	\$4,646,215	\$0	\$4,646,21
Transportation & Infrastructure			
Highway Distributions to Local Governments	\$8,483,213	\$0	\$8,483,213
Public Safety	\$1,021	\$0	\$1,022
Public Works	\$350,000	\$725,000	\$1,075,000
Transportation	\$2,344,750	\$0	\$2,344,750
Total Transportation & Infrastructure	\$11,178,984	\$725,000	\$11,903,984
Total Williams County Spending	\$121,503,435	\$1,495,931	\$122,999,367

Wood County

County Seat	Bowling Gre	een	131,592	2022 Population
Square Miles	619		\$56,011	2022 Per Capita Incom
ategory		Subsidy	Capital	Total
		\$775,864		\$0 \$775,
Services		\$131,496		\$0 \$131,4
Office of Budget and Management		\$7,765,106		\$0 \$7,765,3
Ohio Facilities Construction Commission		\$0	\$1,337,7	799 \$1,337,
otal COVID-19 Relief		\$8,672,466	\$1,337,7	99 \$10,010,2
Arts Council		\$51,193		\$0 \$51,3
Broadcast Educational Media Commission		\$272,537	\$90,0	000 \$362,s
Education		\$102,680,424		\$0 \$102,680,4
Higher Education		\$123,357,351	\$12,154,3	\$135,511,
Library Board		\$120,000		\$0 \$120,0
Construction		\$0	\$2,7	700 \$2, ⁷
Ohio History Connection		\$204,372		\$0 \$204,3
		\$226,685,877	\$12,247,0)21 \$238,932,
ent				
Administrative Services			\$175,0	000 \$175,0
Agriculture		\$3,656,465		\$0 \$3,656,4
Bureau of Workers' Compensation		\$128,189		\$0 \$128,3
Commerce		\$298,987		\$0 \$298,9
Development		\$926,522		\$0 \$926,
Environmental Protection		\$340,681		\$0 \$340,
Natural Resources		\$469,411	\$307,9	902 \$777,3
ces		· ,		
ces Commission		\$673,218		\$0 \$673,2
	Square Miles ategory Services t and Manager Construction elief ational Media on Construction ent Services kers' Compensa	Square Miles 619 ategory 4 ategory 4 ategory 4 atomation Management 4 Construction 4 ational Media 4 on 4 Construction 4 on 4 on<	ategory Subsidy ategory Subsidy services \$775,864 services \$131,496 t and Management \$7,765,106 Construction \$0 elief \$8,672,466 services \$51,193 ational Media \$272,537 services \$102,680,424 on \$123,357,351 construction \$120,000 construction \$120,000 construction \$0 services \$204,372 ent \$3,656,465 services \$0 services \$128,189 services \$128,189 services \$298,987 \$298,987 \$926,522	Square Miles 619 \$56,011 ategory Subsidy Capital ategory \$775,864 (Services \$131,496 (Services) \$1,337,7 \$90,0 (Services) \$102,680,424 (Service) \$120,000 \$22,7 (Service) \$0 \$22,7 (Service) \$204,372 (Service) \$3,656,465 \$175,0 (Services) \$3,656,465 (Service) \$298,987 \$12,247,0 (Service) \$298,987 \$2928,987

Wood County			FY 202
Category	Subsidy	Capital	Total
Health & Human Services	i		
Aging	\$900,315	\$0	\$900,31
Developmental Disabilities	\$2,850,375	\$345,801	\$3,196,176
Health	\$232,191	\$0	\$232,193
Jobs and Family Services	\$5,014,869	\$0	\$5,014,869
Medicaid	\$125,142,111	\$0	\$125,142,11
Mental Health and Addiction Services	\$2,233,135	\$81,452	\$2,314,58 ⁻
Nursing Board	\$96,763	\$0	\$96,763
Opportunities for Ohioans with Disabilities	\$186,580	\$0	\$186,58
Veterans' Services	\$3,598	\$0	\$3,598
Total Health & Human Services	\$136,659,937	\$427,253	\$137,087,19
Justice & Corrections		·	
Adjutant General	\$0	\$59,499	\$59,49
Attorney General	\$1,290,575	\$153,339	\$1,443,91
Judiciary/Supreme Court	\$81,378	\$0	\$81,37
Public Defender	\$1,629,601	\$0	\$1,629,60
Public Safety	\$290,088	\$0	\$290,08
Rehabilitation & Correction	\$2,705,980	\$274,730	\$2,980,71
Youth Services	\$3,133,235	\$1,134	\$3,134,36
Total Justice & Corrections	\$9,130,857	\$488,702	\$9,619,55
Revenue Distribution			1-,,
Revenue Distribution	\$16,973,799	\$0	\$16,973,79
Total Revenue Distribution	\$16,973,799	\$0	\$16,973,79
	Ŷ 10, 57 3 ,755	ĢŪ	φ 10,573,75 .
Transportation & Infrastructure			
Highway Distributions to Local Governments	\$15,602,182	\$0	\$15,602,18
Public Safety	\$3,348	\$0	\$3,34
Public Works	\$295,100	\$2,061,596	\$2,356,69
Transportation	\$17,083,067	\$0	\$17,083,06
Total Transportation & Infrastructure	\$32,983,697	\$2,061,596	\$35,045,29
	4	.	4
Total Wood County Spending	\$437,685,832	\$17,045,273	\$454,731,10

Wyandot County

	County Seat Wyan	dot	21,567 2	2022 Population
	Square Miles 406		\$55,488 2	2022 Per Capita Income
C	Category		Capital	Total
COVID-19 Relief				
Development	Development		\$	0 \$309,039
Jobs and Family	Jobs and Family Services		\$	0 \$672
Office of Budget and Management		\$2,305,464	\$	0 \$2,305,464
Ohio Facilities Construction Commission		\$0	\$500,00	0 \$500,000
Total COVID-19 Re	otal COVID-19 Relief		\$500,00	0 \$3,115,175
Education				
Arts Council	Arts Council		\$	0 \$11,320
Education		\$18,619,466	\$	0 \$18,619,466
Ohio History Co	Ohio History Connection		737 \$0 \$22 ,	
Total Education		\$18,653,523	\$	0 \$18,653,523
General Governm	ent			
Administrative	Administrative Services		\$22,33	9 \$22,339
Agriculture	Agriculture		\$	0 \$292,159
Bureau of Workers' Compensation		\$130,150	\$	0 \$130,150
Commerce		\$94,303	\$	0 \$94,303
Development	Development		\$	0 \$75,275
Environmental Protection		\$906,187	\$	0 \$906,187
Natural Resour	Natural Resources		\$8,82	0 \$891,126
Secretary of Sta	Secretary of State		\$	0 \$37,186
Total General Gov	vernment	\$2,417,566	\$31,15	9 \$2,448,725

Wyandot County			FY 202;
Category	Subsidy	Capital	Total
Health & Human Services			
Aging	\$266,440	\$0	\$266,440
Developmental Disabilities	\$42,010	\$0	\$42,010
Embalmers and Funeral Directors Board	\$1,000	\$0	\$1,000
Health	\$112,617	\$0	\$112,617
Jobs and Family Services	\$1,478,725	\$0	\$1,478,725
Medicaid	\$23,109,781	\$0	\$23,109,782
Mental Health and Addiction Services	\$3,580	\$0	\$3,580
Veterans' Services	\$1,903	\$0	\$1,903
Total Health & Human Services	\$25,016,056	\$0	\$25,016,056
Justice & Corrections	·		
Attorney General	\$115,089	\$0	\$115,089
Public Defender	\$119,966	\$0	\$119,966
Public Safety	\$7,757	\$0	\$7,757
Rehabilitation & Correction	\$75,000	\$0	\$75,000
Youth Services	\$50,000	\$0	\$50,000
Total Justice & Corrections	\$367,812	\$0	\$367,812
Revenue Distribution			
Revenue Distribution	\$2,559,539	\$0	\$2,559,539
Total Revenue Distribution	\$2,559,539	\$0	\$2,559,539
Transportation & Infrastructure			
Highway Distributions to Local Governments	\$7,786,631	\$0	\$7,786,633
Public Safety	\$592	\$0	\$592
Public Works	\$0	\$2,269,867	\$2,269,867
Transportation	\$1,577,820	\$0	\$1,577,820
Total Transportation & Infrastructure	\$9,365,043	\$2,269,867	\$11,634,91
Total Wyandot County Spending	\$60,994,714	\$2,801,026	\$63,795,738