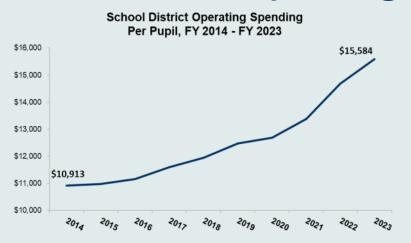
December 2023

School District Operating Spending

Spending Per Pupil



42.8% Increase in per-pupil operating spending over the ten-year period from FY 2014 to FY 2023

27.5%

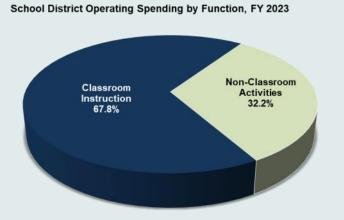
Increase in Consumer Price Index during the same period

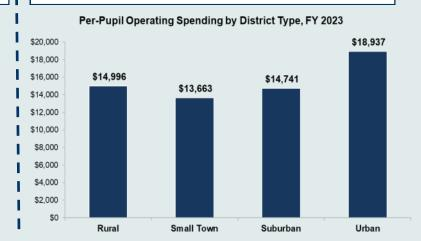
20th

Ohio's national ranking in per-pupil operating spending (FY 2021)

On average, instruction and pupil and staff support comprise over $2/3\ of$ district spending. Non-classroom activities, such as administration and building operations, make up the rest.

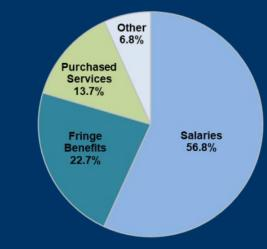
Per-Pupil Operating Spending Varies by District Type





School District Budgets

A Typical School District General Fund Budget, FY 2023



Number of FTE Teachers Reported by Ohio School Districts (FY 2023)

\$64,353

Ohio Average Teacher Salary (FY 2022)

